



Report Quarter: Q2 FY2025

127 Gulley Trail, Toccoa, GA 30577 Phone: 706-297-7541		Quarterly Sco	Current Quarter Score (Grade)	
		Q1: 60.29 (D-)	Q2: 70.89 (C-)	70.89%
Vendor ID# 159953		Q3: 70.09 (C-)	Q4: (N/A)	(C-)
Program Census Information:		# Children in Care During Quarter: 23	# Placements During Quarter: 23	# Children in Care On Last Day: 16
	Avg Performance All ILP/TLPs (%)	Provider Performance (%)*	Possible Points (Weight)	Provider Points Earned
OPM Monitoring Reviews				
Annual Comprehensive Reviews	85%	79%	40	31.44
Safety Reviews	93%	73%	10	7.25
Monitoring Sub-Total			50	38.69
ILP/TLP Safety Outcomes				
Incidence of Maltreatment	0.00%	No Substantiated Reports	3	3.00
Staff Training/Foundations	95%	78%	5	3.90
Staff Safety Checks	88%	67%	5	3.35
Safety Sub-Total			13	10.25
ILP/TLP Permanency Outcomes				
Placement Stability	94%	83%	4	3.32
Permanency Sub-Total			4	3.32
ILP/TLP Well-Being Outcomes				
EPSDT Medical Visits	77%	80%	2	1.60
EPSDT Dental Visits	60%	65%	2	1.30
Academic Supports	58%	21%	5	1.05
Provider ECEM Visits	66%	89%	4	3.56
Placements with Siblings	No Data	0%	Not Scored	Not Scored
Placements within Legal County	20%	0%	Not Scored	Not Scored
Well-Being Sub-Total			13	7.51
ILP/TLP Specialty Outcomes				
Academic/Career Development	54%	45%	5	2.25
Ind Living Skills Provision	48%	0%	5	0.00
Financial Independence	30%	0%	5	0.00
WTLP/Life Coach	56%	0%	5	0.00
Specialty Sub-Total			20	2.25

Monitoring & Outcomes: Possible Points = 100

Points Earned = 62.02



Report Quarter: Q2 FY2025

Score Before Incentives Credit	62.02%
Incentives Awarded	10.00 pts
PBP Verification	-1.13 pts
Total Score	70.89%

Provider/Program	Name: Atlanta	Children's	Foundation dba	THE Village -	(5344) - TLP	
i i o fiaoi/i i o giain			i oundation aba			

Program Census Information:		# Children in Care During Quarter: 23	# Placements During Quarter: 23	# Children in Care On Last Day: 16
ILP/TLP Incentive Credits	Avg Performance All ILP/TLPs (Points)	Provider Performance (%)*	Possible Points (Weight)	Provider Points Earned
No DOC Involvement		67%	5	3.35
Community Connections		0%	4	0.00
Positive Permanency Connections		36%	5	1.80
HS Grad/GED/Prof or Trade Certificate/College		N/A	10/5/5/1	5.00
Part-Time Employment with Medical Benefits		0%	10	0.00
Living Arrangements at Discharge		14%	10	1.40
Additional Academic Supports		5%	2	0.10
Additional IL Skills Provision		0%	5	0.00
Active Agency Accreditation		0%	4	0.00
Staff Clinical Licensure		20%	5	1.00
Incentives Tota	l 7.95			12.65

renormance lescriptions can be found in the FY

### Child Protective Services Investigations and Dispositions

Total Reports:	1
Number Screened In:	0
Number Screened Out:	1
Number Substantiated:	0
Number Unsubstantiated:	0
Number Active CPS Investigations:	0







Report Quarter: Q2 FY2025

1830 Water Place, Smyrna, GA 30080 Phone: 706-409-1896 Vendor ID# 161827		Quarterly Scores (Grades)		Current Quarter Score (Grade)
		Q1: 94.96 (A)	Q2: 89.83 (B+)	89.83% (B+)
		Q3: 90.54 (A-)	Q4: (N/A)	
Program Census Information:		# Children in Care During Quarter: 9	# Placements During Quarter: 9	# Children in Care On Last Day: 7
	Avg Performance All ILP/TLPs (%)	Provider Performance (%)*	Possible Points (Weight)	Provider Points Earned
OPM Monitoring Reviews				
Annual Comprehensive Reviews	85%	97%	40	38.99
Safety Reviews	93%	97%	10	9.67
Monitoring Sub-Total			50	48.66
ILP/TLP Safety Outcomes				
Incidence of Maltreatment	0.00%	Not Eligible		
Staff Training/Foundations	95%	100%	6.5	6.50
Staff Safety Checks	88%	100%	6.5	6.50
Safety Sub-Total			13	13.00
ILP/TLP Permanency Outcomes				
Placement Stability	94%	100%	4	4.00
Permanency Sub-Total			4	4.00
ILP/TLP Well-Being Outcomes				1
EPSDT Medical Visits	77%	78%	2	1.56
EPSDT Dental Visits	60%	22%	2	0.44
Academic Supports	58%	0%	5	0.00
Provider ECEM Visits	66%	68%	4	2.72
Placements with Siblings	No Data	0%	Not Scored	Not Scored
Placements within Legal County	20%	0%	Not Scored	Not Scored
Well-Being Sub-Total			13	4.72
ILP/TLP Specialty Outcomes				
Academic/Career Development	54%	36%	5	1.80
Ind Living Skills Provision	48%		5	3.40
Financial Independence	30%		5	0.85
WTLP/Life Coach	56%		5	3.40
Specialty Sub-Total			20	9.45

Monitoring & Outcomes: Possible Points = 100

Points Earned = 79.83





Score Before Incentives Credit	79.83%
Incentives Awarded	10.00 pts
PBP Verification	N/A pts
Total Score	89.83%

Program Census Information:		# Children in Care During Quarter: 9	# Placements During Quarter: 9	# Children in Care On Last Day: 7
ILP/TLP Incentive Credits	Avg Performance All ILP/TLPs (Points)	Provider Performance (%)*	Possible Points (Weight)	Provider Points Earned
No DOC Involvement		100%	5	5.00
Community Connections		0%	4	0.00
Positive Permanency Connections		0%	5	0.00
HS Grad/GED/Prof or Trade Certificate/College		N/A	10/5/5/1	
Part-Time Employment with Medical Benefits		50%	10	5.00
Living Arrangements at Discharge		0%	10	0.00
Additional Academic Supports		0%	2	0.00
Additional IL Skills Provision		0%	5	0.00
Active Agency Accreditation		0%	4	0.00
Staff Clinical Licensure		0%	5	0.00
Incentives Total	7.95			10.00

### Child Protective Services Investigations and Dispositions

Total Reports:	0
Number Screened In:	0
Number Screened Out:	0
Number Substantiated:	0
Number Unsubstantiated:	0
Number Active CPS Investigations:	0







Report Quarter: Q2 FY2025

119 B 12th St, Cumming, GA 30041		Quarterly Sco	Current Quarter Score (Grade)	
Phone: 7708871220 Vendor ID# 180704		Q1: 50.83 (F)	Q2: 69.02 (D+)	69.02%
		Q3: 84.42 (B)	Q4: (N/A)	(D+)
Program Census Information:		# Children in Care During Quarter: 1	# Placements During Quarter: 1	# Children in Care On Last Day: 0
	Avg Performance All ILP/TLPs (%)	Provider Performance (%)*	Possible Points (Weight)	Provider Points Earned
OPM Monitoring Reviews				
Annual Comprehensive Reviews	85%	77%	40	30.93
Safety Reviews	93%	93%	10	9.33
Monitoring Sub-Total			50	40.27
ILP/TLP Safety Outcomes				
Incidence of Maltreatment	0.00%	Not Eligible		
Staff Training/Foundations	95%	100%	6.5	6.50
Staff Safety Checks	88%	50%	6.5	3.25
Safety Sub-Total			13	9.75
ILP/TLP Permanency Outcomes				
Placement Stability	94%	100%	4	4.00
Permanency Sub-Total			4	4.00
ILP/TLP Well-Being Outcomes				
EPSDT Medical Visits	77%	0%	3.3	0.00
EPSDT Dental Visits	60%	0%	3.3	0.00
Academic Supports	58%	Not Eligible		
Provider ECEM Visits	66%	0%	6.5	0.00
Placements with Siblings	No Data	Not Eligible	Not Scored	Not Scored
Placements within Legal County	20%	Not Eligible	Not Scored	Not Scored
Well-Being Sub-Total		-	13	0.00
ILP/TLP Specialty Outcomes				
Academic/Career Development	54%	00/	5	0.00
Ind Living Skills Provision		0%	5	0.00
Financial Independence	48% 30%	0%	5	0.00
WTLP/Life Coach	56%	0%	5	
Specialty Sub-Total		0%	20	0.00 5.00

Monitoring & Outcomes: Possible Points = 100

Points Earned = 59.02



Report Quarter: Q2 FY2025

Score Before Incentives Credit	59.02%
Incentives Awarded	10.00 pts
PBP Verification	0.00 pts
Total Score	69.02%

Program Census Information:		# Children in Care During Quarter: 1	# Placements During Quarter: 1	# Children in Care On Last Day: 0
ILP/TLP Incentive Credits	Avg Performance All ILP/TLPs (Points)	Provider Performance (%)*	Possible Points (Weight)	Provider Points Earned
No DOC Involvement		0%	5	0.00
Community Connections		Not Eligible	4	
Positive Permanency Connections		Not Eligible	5	
HS Grad/GED/Prof or Trade Certificate/College		N/A	10/5/5/1	
Part-Time Employment with Medical Benefits		0%	10	0.00
Living Arrangements at Discharge		100%	10	10.00
Additional Academic Supports		Not Eligible	2	
Additional IL Skills Provision		0%	5	0.00
Active Agency Accreditation		0%	4	0.00
Staff Clinical Licensure		0%	5	0.00
Incentives Total	7.95			10.00

### Child Protective Services Investigations and Dispositions

Total Reports:	0
Number Screened In:	0
Number Screened Out:	0
Number Substantiated:	0
Number Unsubstantiated:	0
Number Active CPS Investigations:	0





Report Quarter: Q2 FY2025

201 Oakland St., Cumming, GA 30040		Quarterly Scores (Grades)		Current Quarter Score (Grade)
Phone: 770-887-1220		Q1: N/A Q2: N/A		N/A%
Vendor ID# 184751		Q3: N/A	Q4: N/A	
Program Census Information:		# Children in Care During Quarter: 0	# Placements During Quarter: 0	# Children in Care On Last Day: 0
	Avg Performance All ILP/TLPs (%)	Provider Performance (%)*	Possible Points (Weight)	Provider Points Earned
OPM Monitoring Reviews				
Annual Comprehensive Reviews	85%	Not Yet Conducted		
Safety Reviews	93%	Not Yet Conducted		
Monitoring Sub-Total				0.00
ILP/TLP Safety Outcomes				
Incidence of Maltreatment	0.00%	Not Eligible		
Staff Training/Foundations	95%	Not Eligible		
Staff Safety Checks	88%	Not Eligible		
Safety Sub-Total			13	0.00
ILP/TLP Permanency Outcomes				
Placement Stability	94%	Not Eligible		
Permanency Sub-Total			N/A	
ILP/TLP Well-Being Outcomes				
EPSDT Medical Visits	77%	Not Eligible		
EPSDT Dental Visits	60%	Not Eligible		
Academic Supports	58%	Not Eligible		
Provider ECEM Visits	66%	Not Eligible		
Placements with Siblings	No Data	Not Eligible	Not Scored	Not Scored
Placements within Legal County	20%	Not Eligible	Not Scored	Not Scored
Well-Being Sub-Total			N/A	
ILP/TLP Specialty Outcomes				
Academic/Career Development	54%	Not Eligible		
Ind Living Skills Provision	48%	Not Eligible		
Financial Independence	40% 30%			
WTLP/Life Coach	56%	<u> </u>		
Specialty Sub-Total			N/A	

Monitoring & Outcomes: Possible Points = 13

Points Earned = N/A

**Score Before Incentives Credit** 

#Error



Report Quarter: Q2 FY2025

Incentives Awarded	00.00 pts
PBP Verification	N/A pts
Total Score	N/A%

Program Census Information:		# Children in Care During Quarter: 0	# Placements During Quarter: 0	# Children in Care On Last Day: 0
ILP/TLP Incentive Credits	Avg Performance All ILP/TLPs (Points)	Provider Performance (%)*	Possible Points (Weight)	Provider Points Earned
No DOC Involvement		Not Eligible	5	
Community Connections		Not Eligible	4	
Positive Permanency Connections		Not Eligible	5	
HS Grad/GED/Prof or Trade Certificate/College		N/A	10/5/5/1	
Part-Time Employment with Medical Benefits		Not Eligible	10	
Living Arrangements at Discharge		Not Eligible	10	
Additional Academic Supports		Not Eligible	2	
Additional IL Skills Provision		Not Eligible	5	
Active Agency Accreditation		0%	4	0.00
Staff Clinical Licensure		0%	5	0.00
Incentives Total	7.95			0.00

### Child Protective Services Investigations and Dispositions

Total Reports:	0
Number Screened In:	0
Number Screened Out:	0
Number Substantiated:	0
Number Unsubstantiated:	0
Number Active CPS Investigations:	0







Report Quarter: Q2 FY2025

1867 Myrtle Drive SW, Atlanta, GA 30	, Atlanta, GA 30311 Quarterly Scores (Grades)		Current Quarter Score (Grade)	
Phone: 404-691-5187		Q1: 81.38 (B-) Q2: 81.38 (B-)		81.38%
Vendor ID# 109513		Q3: 69.12 (D+)	Q4: (N/A)	(B-)
Program Census Information:		# Children in Care During Quarter: 0	# Placements During Quarter: 0	# Children in Care On Last Day: 0
	Avg Performance All ILP/TLPs (%)	Provider Performance (%)*	Possible Points (Weight)	Provider Points Earned
OPM Monitoring Reviews				
Annual Comprehensive Reviews	85%	75%	40	30.13
Safety Reviews	93%	Not Yet Conducted		
Monitoring Sub-Total			40	30.13
ILP/TLP Safety Outcomes		I		
Incidence of Maltreatment	0.00%	Not Eligible		
Staff Training/Foundations	95%	100%	6.5	6.50
Staff Safety Checks	88%	100%	6.5	6.50
Safety Sub-Total			13	13.00
ILP/TLP Permanency Outcomes				
Placement Stability	94%	Not Eligible		
Permanency Sub-Total			N/A	
ILP/TLP Well-Being Outcomes		I		
EPSDT Medical Visits	77%	Not Eligible		
EPSDT Dental Visits	60%	Not Eligible		
Academic Supports	58%	Not Eligible		
Provider ECEM Visits	66%	Not Eligible		
Placements with Siblings	No Data	Not Eligible	Not Scored	Not Scored
Placements within Legal County	20%	Not Eligible	Not Scored	Not Scored
Well-Being Sub-Total			N/A	
ILP/TLP Specialty Outcomes				
Academic/Career Development	54%	Not Eligible		
Ind Living Skills Provision	48%	Not Eligible		
Financial Independence	30%	Not Eligible		
WTLP/Life Coach	56%	Not Eligible		
Specialty Sub-Total		-	N/A	

Monitoring & Outcomes: Possible Points = 53

Points Earned = 43.13



Report Quarter: Q2 FY2025

Score Before Incentives Cred	it 81.38%
Incentives Awarde	d 00.00 pts
PBP Verificatio	n N/A pts
Total Score	e 81.38%

Program Census Information:		# Children in Care During Quarter: 0	# Placements During Quarter: 0	# Children in Care On Last Day: 0
ILP/TLP Incentive Credits	Avg Performance All ILP/TLPs (Points)	Provider Performance (%)*	Possible Points (Weight)	Provider Points Earned
No DOC Involvement		Not Eligible	5	
Community Connections		Not Eligible	4	
Positive Permanency Connections		Not Eligible	5	
HS Grad/GED/Prof or Trade Certificate/College		N/A	10/5/5/1	
Part-Time Employment with Medical Benefits		Not Eligible	10	
Living Arrangements at Discharge		Not Eligible	10	
Additional Academic Supports		Not Eligible	2	
Additional IL Skills Provision		Not Eligible	5	
Active Agency Accreditation		0%	4	0.00
Staff Clinical Licensure		0%	5	0.00
Incentives Total	7.95			0.00

### Child Protective Services Investigations and Dispositions

Total Reports:	0
Number Screened In:	0
Number Screened Out:	0
Number Substantiated:	0
Number Unsubstantiated:	0
Number Active CPS Investigations:	0







## Performance-Based Placement Measures RBWO Provider GA+SCORECARD - ILP/TLP

### Report Quarter: Q2 FY2025

2121 Windy Hill Rd., Marietta, GA 30060		Quarterly Scores (Grades)		Current Quarter Score (Grade)
Phone: 770-485-1625			83.66%	
Vendor ID# 138975			(B-)	
Program Census Information:	i	# Children in Care During Quarter: 2	# Placements During Quarter: 2	# Children in Care On Last Day: 2
	Avg Performance All ILP/TLPs (%)	Provider Performance (%)*	Possible Points (Weight)	Provider Points Earned
OPM Monitoring Reviews	·			
Annual Comprehensive Reviews	85%	Not Yet Conducted		
Safety Reviews	93%	100%	10	10.00
Monitoring Sub-Total			10	10.00
ILP/TLP Safety Outcomes	II			
Incidence of Maltreatment	0.00%	Not Eligible		
Staff Training/Foundations	95%	100%	6.5	6.50
Staff Safety Checks	88%	100%	6.5	6.50
Safety Sub-Total			13	13.00
ILP/TLP Permanency Outcomes	· I			
Placement Stability	94%	100%	4	4.00
Permanency Sub-Total			4	4.00
ILP/TLP Well-Being Outcomes	· I			
EPSDT Medical Visits	77%	100%	3.3	3.25
EPSDT Dental Visits	60%	100%	3.3	3.25
Academic Supports	58%	Not Eligible		
Provider ECEM Visits	66%	33%	6.5	2.15
Placements with Siblings	No Data	0%	Not Scored	Not Scored
Placements within Legal County	20%	Not Eligible	Not Scored	Not Scored
Well-Being Sub-Total			13	8.65
ILP/TLP Specialty Outcomes				
Academic/Career Development	54%	50%	5	2.50
Ind Living Skills Provision	48%	50%	5	2.50
Financial Independence	30%	0%	5	0.00
WTLP/Life Coach	56%	83%	5	4.15
Specialty Sub-Total			20	9.15

Monitoring & Outcomes: Possible Points = 60

Points Earned = 44.80



Report Quarter: Q2 FY2025

Score Before Incentives Credit	74.66%
Incentives Awarded	09.00 pts
PBP Verification	N/A pts
Total Score	83.66%

# Provider/Program Name: Center for Children and Young Adults, The - Connections ILP (5220) - ILP

Program Census Information:		# Children in Care During Quarter: 2	# Placements During Quarter: 2	# Children in Care On Last Day: 2
ILP/TLP Incentive Credits	Avg Performance All ILP/TLPs (Points)	Provider Performance (%)*	Possible Points (Weight)	Provider Points Earned
No DOC Involvement		100%	5	5.00
Community Connections		100%	4	4.00
Positive Permanency Connections		0%	5	0.00
HS Grad/GED/Prof or Trade Certificate/College		N/A	10/5/5/1	
Part-Time Employment with Medical Benefits		Not Eligible	10	
Living Arrangements at Discharge		Not Eligible	10	
Additional Academic Supports		Not Eligible	2	
Additional IL Skills Provision		0%	5	0.00
Active Agency Accreditation		0%	4	0.00
Staff Clinical Licensure		0%	5	0.00
Incentives Total	7.95			9.00
*Performance calculation descriptions can be found in the FY 2019 RBWO PBP Measurements and Standards Guide.				

#### **Child Protective Services Investigations and Dispositions**

Total Reports:	0
Number Screened In:	0
Number Screened Out:	0
Number Substantiated:	0
Number Unsubstantiated:	0
Number Active CPS Investigations:	0







## Performance-Based Placement Measures RBWO Provider GA+SCORECARD - ILP/TLP

### Report Quarter: Q2 FY2025

2221 Austell Rd., Marietta, GA 30008		Quarterly Scores (Grades)		Current Quarter Score (Grade)
Phone: 770-485-1625		Q1: 88.05 (B+) Q2: 87.35 (B+)		87.35%
Vendor ID# 35263		Q3: 85.41 (B)	Q4: (N/A)	(B+)
Program Census Information:		# Children in Care During Quarter: 33	# Placements During Quarter: 35	# Children in Care On Last Day: 20
	Avg Performance All ILP/TLPs (%)	Provider Performance (%)*	Possible Points (Weight)	Provider Points Earned
OPM Monitoring Reviews				
Annual Comprehensive Reviews	85%	84%	40	33.56
Safety Reviews	93%	100%	10	10.00
Monitoring Sub-Tota	I		50	43.56
ILP/TLP Safety Outcomes				
Incidence of Maltreatment	0.00%	No Substantiated Reports	3	3.00
Staff Training/Foundations	95%	100%	5	5.00
Staff Safety Checks	88%	98%	5	4.90
Safety Sub-Tota	I		13	12.90
ILP/TLP Permanency Outcomes				
Placement Stability	94%	91%	4	3.64
Permanency Sub-Tota	I		4	3.64
ILP/TLP Well-Being Outcomes				
EPSDT Medical Visits	77%	76%	2	1.52
EPSDT Dental Visits	60%	76%	2	1.52
Academic Supports	58%	82%	5	4.10
Provider ECEM Visits	66%	68%	4	2.72
Placements with Siblings	No Data	Not Eligible	Not Scored	Not Scored
Placements within Legal County	20%	33%	Not Scored	Not Scorec
Well-Being Sub-Tota	I		13	9.86
ILP/TLP Specialty Outcomes				
Academic/Career Development	54%	51%	5	2.55
Ind Living Skills Provision	48%	25%	5	1.25
Financial Independence	30%	24%	5	1.20
	+	81%	5	4.05



Report Quarter: Q2 FY2025

Score Before Incentives Credit	t <b>79.01%</b>
Incentives Awarded	08.34 pts
PBP Verification	N/A pts
Total Score	87.35%

# Provider/Program Name: Center for Children and Young Adults, The - Life Works (580) - TLP

Program Census Information:		# Children in Care During Quarter: 33	# Placements During Quarter: 35	# Children in Care On Last Day: 20
ILP/TLP Incentive Credits	Avg Performance All ILP/TLPs (Points)	Provider Performance (%)*	Possible Points (Weight)	Provider Points Earned
No DOC Involvement		88%	5	4.40
Community Connections		60%	4	2.40
Positive Permanency Connections		0%	5	0.00
HS Grad/GED/Prof or Trade Certificate/College		N/A	10/5/5/1	
Part-Time Employment with Medical Benefits		0%	10	0.00
Living Arrangements at Discharge		0%	10	0.00
Additional Academic Supports		77%	2	1.54
Additional IL Skills Provision		0%	5	0.00
Active Agency Accreditation		0%	4	0.00
Staff Clinical Licensure		0%	5	0.00
Incentives Total	7.95			8.34
*Performance calculation descriptions can be found in the FY 2019 RBWO PBP Measurements and Standards Guide.				

#### **Child Protective Services Investigations and Dispositions**

Total Reports:	0
Number Screened In:	0
Number Screened Out:	0
Number Substantiated:	0
Number Unsubstantiated:	0
Number Active CPS Investigations:	0







## Performance-Based Placement Measures RBWO Provider GA+SCORECARD - ILP/TLP

### Report Quarter: Q2 FY2025

2221 Austell Rd., Marietta, GA 30008		Quarterly Scores (Grades)		Current Quarter Score (Grade)	
Phone: 770-485-1635		Q1: 90.90 (A-)	Q2: 92.62 (A-)		
Vendor ID# 35264		Q3: 86.96 (B)	Q4: (N/A)	(A-)	
Program Census Information:		# Children in Care During Quarter: 19	# Placements During Quarter: 20	# Children in Care On Last Day: 15	
	Avg Performance All ILP/TLPs (%)	Provider Performance (%)*	Possible Points (Weight)	Provider Points Earned	
OPM Monitoring Reviews					
Annual Comprehensive Reviews	85%	79%	40	31.71	
Safety Reviews	93%	100%	10	10.00	
Monitoring Sub-Tota	1		50	41.71	
ILP/TLP Safety Outcomes					
Incidence of Maltreatment	0.00%	No Substantiated Reports	3	3.00	
Staff Training/Foundations	95%	100%	5	5.00	
Staff Safety Checks	88%	100%	5	5.00	
Safety Sub-Tota	1		13	13.00	
ILP/TLP Permanency Outcomes					
Placement Stability	94%	79%	4	3.16	
Permanency Sub-Tota	1		4	3.16	
ILP/TLP Well-Being Outcomes					
EPSDT Medical Visits	77%	100%	2	2.00	
EPSDT Dental Visits	60%	100%	2	2.00	
Academic Supports	58%	77%	5	3.85	
Provider ECEM Visits	66%	90%	4	3.60	
Placements with Siblings	No Data	0%	Not Scored	Not Scored	
Placements within Legal County	20%	18%	Not Scored	Not Scored	
Well-Being Sub-Tota	1		13	11.45	
ILP/TLP Specialty Outcomes					
Academic/Career Development	54%	86%	5	4.30	
Ind Living Skills Provision	48%	64%	5	3.20	
Financial Independence	30%	26%	5	1.30	
WTLP/Life Coach	56%	90%	5	4.50	



Report Quarter: Q2 FY2025

Score Before Incentives Credit	82.62%
Incentives Awarded	10.00 pts
PBP Verification	N/A pts
Total Score	92.62%

# Provider/Program Name: Center for Children and Young Adults, The - Rise Up Academy (578) - TLP

Program Census Information:		# Children in Care During Quarter: 19	# Placements During Quarter: 20	# Children in Care On Last Day: 15
ILP/TLP Incentive Credits	Avg Performance All ILP/TLPs (Points)	Provider Performance (%)*	Possible Points (Weight)	Provider Points Earned
No DOC Involvement		59%	5	2.95
Community Connections		90%	4	3.60
Positive Permanency Connections		20%	5	1.00
HS Grad/GED/Prof or Trade Certificate/College		N/A	10/5/5/1	2.00
Part-Time Employment with Medical Benefits		0%	10	0.00
Living Arrangements at Discharge		0%	10	0.00
Additional Academic Supports		50%	2	1.00
Additional IL Skills Provision		5%	5	0.25
Active Agency Accreditation		0%	4	0.00
Staff Clinical Licensure		0%	5	0.00
Incentives Total	7.95			10.80
*Performance calculation descriptions can be found in the FY 2019 RBWO PBP Measurements and Standards Guide.				

#### **Child Protective Services Investigations and Dispositions**

Total Reports:	0
Number Screened In:	0
Number Screened Out:	0
Number Substantiated:	0
Number Unsubstantiated:	0
Number Active CPS Investigations:	0







Report Quarter: Q2 FY2025

2045 Graham Circle, Atlanta, GA 30316		Quarterly Scores (Grades)		Current Quarter Score (Grade)
Phone: 4707079096		Q1: 52.93 (F)	Q2: 57.88 (F)	57.88%
Vendor ID# 35283		Q3: 51.28 (F)	Q4: (N/A)	(F)
Program Census Information:		# Children in Care During Quarter: 1	# Placements During Quarter: 1	# Children in Care On Last Day: 1
	Avg Performance All ILP/TLPs (%)	Provider Performance (%)*	Possible Points (Weight)	Provider Points Earned
OPM Monitoring Reviews				
Annual Comprehensive Reviews	85%	69%	40	27.41
Safety Reviews	93%	95%	10	9.50
Monitoring Sub-Total			50	36.91
ILP/TLP Safety Outcomes				
Incidence of Maltreatment	0.00%	Not Eligible		
Staff Training/Foundations	95%	89%	6.5	5.79
Staff Safety Checks	88%	89%	6.5	5.79
Safety Sub-Total			13	11.57
ILP/TLP Permanency Outcomes				
Placement Stability	94%	100%	4	4.00
Permanency Sub-Total			4	4.00
ILP/TLP Well-Being Outcomes				
EPSDT Medical Visits	77%	100%	3.3	3.25
EPSDT Dental Visits	60%	0%	3.3	0.00
Academic Supports	58%	Not Eligible		
Provider ECEM Visits	66%	33%	6.5	2.15
Placements with Siblings	No Data	Not Eligible	Not Scored	Not Scored
Placements within Legal County	20%	Not Eligible	Not Scored	Not Scored
Well-Being Sub-Total			13	5.40
ILP/TLP Specialty Outcomes				
Academic/Career Development	54%	0%	5	0.00
Ind Living Skills Provision	48%	0%	5	0.00
Financial Independence	30%		5	0.00
WTLP/Life Coach	56%		5	0.00
Specialty Sub-Total		0,0	20	0.00

Monitoring & Outcomes: Possible Points = 100

Points Earned = 57.88



Report Quarter: Q2 FY2025

Score Before Incentives Credit	57.88%
Incentives Awarded	00.00 pts
PBP Verification	N/A pts
Total Score	57.88%

Program Census Information:		# Children in Care During Quarter: 1	# Placements During Quarter: 1	# Children in Care On Last Day: 1
ILP/TLP Incentive Credits	Avg Performance All ILP/TLPs (Points)	Provider Performance (%)*	Possible Points (Weight)	Provider Points Earned
No DOC Involvement		0%	5	0.00
Community Connections		0%	4	0.00
Positive Permanency Connections		100%	5	5.00
HS Grad/GED/Prof or Trade Certificate/College		N/A	10/5/5/1	
Part-Time Employment with Medical Benefits		Not Eligible	10	
Living Arrangements at Discharge		Not Eligible	10	
Additional Academic Supports		Not Eligible	2	
Additional IL Skills Provision		0%	5	0.00
Active Agency Accreditation		0%	4	0.00
Staff Clinical Licensure		0%	5	0.00
Incentives Total	7.95			5.00

### Child Protective Services Investigations and Dispositions

Total Reports:	0
Number Screened In:	0
Number Screened Out:	0
Number Substantiated:	0
Number Unsubstantiated:	0
Number Active CPS Investigations:	0







Report Quarter: Q2 FY2025

2045 Graham Circle, Atlanta, GA 303 <sup>.</sup>	Atlanta, GA 30316 Quarterly Scores (Grades)		Current Quarter Score (Grade)	
Phone: 4707079096	e: 4707079096 Q1: 60.46 (D-) Q2: 58.57 (F)		58.57%	
Vendor ID# 35279		Q3: 54.49 (F)	Q4: (N/A)	(F)
Program Census Information:		# Children in Care During Quarter: 2	# Placements During Quarter: 2	# Children in Care On Last Day: 3
	Avg Performance All ILP/TLPs (%)	Provider Performance (%)*	Possible Points (Weight)	Provider Points Earned
OPM Monitoring Reviews				·
Annual Comprehensive Reviews	85%	71%	40	28.32
Safety Reviews	93%	85%	10	8.50
Monitoring Sub-Total			50	36.82
ILP/TLP Safety Outcomes				
Incidence of Maltreatment	0.00%	Not Eligible		
Staff Training/Foundations	95%	89%	6.5	5.79
Staff Safety Checks	88%	89%	6.5	5.79
Safety Sub-Total			13	11.57
ILP/TLP Permanency Outcomes				
Placement Stability	94%	100%	4	4.00
Permanency Sub-Total			4	4.00
ILP/TLP Well-Being Outcomes				
EPSDT Medical Visits	77%	100%	3.3	3.25
EPSDT Dental Visits	60%	50%	3.3	1.63
Academic Supports	58%	Not Eligible		
Provider ECEM Visits	66%	20%	6.5	1.30
Placements with Siblings	No Data	0%	Not Scored	Not Scored
Placements within Legal County	20%	0%	Not Scored	Not Scored
Well-Being Sub-Total			13	6.18
ILP/TLP Specialty Outcomes				
Academic/Career Development	54%	0%	5	0.00
Ind Living Skills Provision	48%	0%	5	0.00
Financial Independence	30%		5	0.00
WTLP/Life Coach	56%		5	0.00
Specialty Sub-Total			20	0.00

Monitoring & Outcomes: Possible Points = 100

Points Earned = 58.57





Score Before Incentives Credit	58.57%
Incentives Awarded	00.00 pts
PBP Verification	N/A pts
Total Score	58.57%

Program Census Information:		# Children in Care During Quarter: 2	# Placements During Quarter: 2	# Children in Care On Last Day: 3
ILP/TLP Incentive Credits	Avg Performance All ILP/TLPs (Points)	Provider Performance (%)*	Possible Points (Weight)	Provider Points Earned
No DOC Involvement		0%	5	0.00
Community Connections		0%	4	0.00
Positive Permanency Connections		0%	5	0.00
HS Grad/GED/Prof or Trade Certificate/College		N/A	10/5/5/1	
Part-Time Employment with Medical Benefits		Not Eligible	10	
Living Arrangements at Discharge		Not Eligible	10	
Additional Academic Supports		Not Eligible	2	
Additional IL Skills Provision		0%	5	0.00
Active Agency Accreditation		0%	4	0.00
Staff Clinical Licensure		0%	5	0.00
Incentives Total	7.95			0.00

### Child Protective Services Investigations and Dispositions

Total Reports:	0
Number Screened In:	0
Number Screened Out:	0
Number Substantiated:	0
Number Unsubstantiated:	0
Number Active CPS Investigations:	0







Report Quarter: Q2 FY2025

1105 Lake Point Ln., Stone Mountain, GA 30088		Quarterly Scores (Grades)		Current Quarter Score (Grade)
Phone: 770-483-3535	ne: 770-483-3535 Q1: 95.25 (A) Q2: 91.98 (A-)		91.98%	
Vendor ID# 144120		Q3: 92.05 (A-)	Q4: (N/A)	(A-)
Program Census Information:		# Children in Care During Quarter: 4	# Placements During Quarter: 4	# Children in Care On Last Day: 3
	Avg Performance All ILP/TLPs (%)	Provider Performance (%)*	Possible Points (Weight)	Provider Points Earned
OPM Monitoring Reviews				
Annual Comprehensive Reviews	85%	89%	40	35.60
Safety Reviews	93%	90%	10	9.00
Monitoring Sub-Total			50	44.60
ILP/TLP Safety Outcomes				
Incidence of Maltreatment	0.00%	Not Eligible		
Staff Training/Foundations	95%	100%	6.5	6.50
Staff Safety Checks	88%	100%	6.5	6.50
Safety Sub-Total			13	13.00
ILP/TLP Permanency Outcomes				
Placement Stability	94%	100%	4	4.00
Permanency Sub-Total			4	4.00
ILP/TLP Well-Being Outcomes				
EPSDT Medical Visits	77%	100%	3.3	3.25
EPSDT Dental Visits	60%	50%	3.3	1.63
Academic Supports	58%	Not Eligible		
Provider ECEM Visits	66%	67%	6.5	4.36
Placements with Siblings	No Data	Not Eligible	Not Scored	Not Scored
Placements within Legal County	20%	100%	Not Scored	Not Scored
Well-Being Sub-Total			13	9.23
ILP/TLP Specialty Outcomes				
Academic/Career Development	54%	100%	5	5.00
Ind Living Skills Provision	48%	0%	5	0.00
Financial Independence	40% 30%		5	4.15
WTLP/Life Coach	56%		5	2.50
Specialty Sub-Total		0070	20	11.65

Monitoring & Outcomes: Possible Points = 100

Points Earned = 82.48



Report Quarter: Q2 FY2025

Score Before Incentives Credit	82.48%
Incentives Awarded	09.50 pts
PBP Verification	N/A pts
Total Score	91.98%

Program Census Information:		# Children in Care During Quarter: 4	# Placements During Quarter: 4	# Children in Care On Last Day: 3
ILP/TLP Incentive Credits	Avg Performance All ILP/TLPs (Points)	Provider Performance (%)*	Possible Points (Weight)	Provider Points Earned
No DOC Involvement		100%	5	5.00
Community Connections		100%	4	4.00
Positive Permanency Connections		0%	5	0.00
HS Grad/GED/Prof or Trade Certificate/College		N/A	10/5/5/1	
Part-Time Employment with Medical Benefits		0%	10	0.00
Living Arrangements at Discharge		0%	10	0.00
Additional Academic Supports		Not Eligible	2	
Additional IL Skills Provision		0%	5	0.00
Active Agency Accreditation		0%	4	0.00
Staff Clinical Licensure		10%	5	0.50
Incentives Total	7.95			9.50

### Child Protective Services Investigations and Dispositions

Total Reports:	0
Number Screened In:	0
Number Screened Out:	0
Number Substantiated:	0
Number Unsubstantiated:	0
Number Active CPS Investigations:	0







## Performance-Based Placement Measures RBWO Provider GA+SCORECARD - ILP/TLP

### Report Quarter: Q2 FY2025

2394 Morrison Rd., Conyers, GA 30094		Quarterly Sco	ores (Grades)	Current Quarter Score (Grade)
Phone: 770-483-3535		Q1: 103.99 (A+) Q2: 100.79 (A+)		100.79%
Vendor ID# 53063		Q3: 92.48 (A-)	Q4: (N/A)	(A+)
Program Census Information:		# Children in Care During Quarter: 15	# Placements During Quarter: 15	# Children in Care On Last Day: 8
	Avg Performance All ILP/TLPs (%)	Provider Performance (%)*	Possible Points (Weight)	Provider Points Earned
OPM Monitoring Reviews				
Annual Comprehensive Reviews	85%	98%	40	39.24
Safety Reviews	93%	98%	10	9.75
Monitoring Sub-Tota	I		50	48.99
ILP/TLP Safety Outcomes				
Incidence of Maltreatment	0.00%	No Substantiated Reports	3	3.00
Staff Training/Foundations	95%	100%	5	5.00
Staff Safety Checks	88%	100%	5	5.00
Safety Sub-Tota	I		13	13.00
ILP/TLP Permanency Outcomes				
Placement Stability	94%	73%	4	2.92
Permanency Sub-Tota	I		4	2.92
ILP/TLP Well-Being Outcomes				
EPSDT Medical Visits	77%	89%	2	1.78
EPSDT Dental Visits	60%	67%	2	1.34
Academic Supports	58%	100%	5	5.00
Provider ECEM Visits	66%	79%	4	3.16
Placements with Siblings	No Data	0%	Not Scored	Not Scored
Placements within Legal County	20%	0%	Not Scored	Not Scored
Well-Being Sub-Tota	I		13	11.28
ILP/TLP Specialty Outcomes				
Academic/Career Development	54%	100%	5	5.00
Ind Living Skills Provision	48%	76%	5	3.80
Financial Independence	30%	38%	5	1.90
WTLP/Life Coach	56%	78%	5	3.90



Report Quarter: Q2 FY2025

Score Before Incentives Credit	90.79%
Incentives Awarded	10.00 pts
PBP Verification	N/A pts
Total Score	100.79%

# Provider/Program Name: Elks Aidmore Children's Center - Transitional Living Program (629) - TLP

Program Census Information:		# Children in Care During Quarter: 15	# Placements During Quarter: 15	# Children in Care On Last Day: 8
ILP/TLP Incentive Credits	Avg Performance All ILP/TLPs (Points)	Provider Performance (%)*	Possible Points (Weight)	Provider Points Earned
No DOC Involvement		100%	5	5.00
Community Connections		100%	4	4.00
Positive Permanency Connections		0%	5	0.00
HS Grad/GED/Prof or Trade Certificate/College		N/A	10/5/5/1	
Part-Time Employment with Medical Benefits		0%	10	0.00
Living Arrangements at Discharge		0%	10	0.00
Additional Academic Supports		100%	2	2.00
Additional IL Skills Provision		0%	5	0.00
Active Agency Accreditation		0%	4	0.00
Staff Clinical Licensure		10%	5	0.50
Incentives Total	7.95			11.50
*Performance calculation descriptions can be found in the FY 2019 RBWO PBP Measurements and Standards Guide.				

#### **Child Protective Services Investigations and Dispositions**

Total Reports:	0
Number Screened In:	0
Number Screened Out:	0
Number Substantiated:	0
Number Unsubstantiated:	0
Number Active CPS Investigations:	0







Report Quarter: Q2 FY2025

Phone: 770-580-0542 Pendor ID# 166242 rogram Census Information:		Q1: 43.48 (F)		Current Quarter Score (Grade) 55.81%
		un	Q2: 55.81 (F)	
rogram Census Information:		Q3: 57.62 (F)	Q4: (N/A)	(F)
		# Children in Care During Quarter: 5	# Placements During Quarter: 5	# Children in Care On Last Day: 5
	Avg Performance All ILP/TLPs (%)	Provider Performance (%)*	Possible Points (Weight)	Provider Points Earned
OPM Monitoring Reviews				
nnual Comprehensive Reviews	85%	45%	40	18.13
afety Reviews	93%	85%	10	8.50
Monitoring Sub-Tota	1		50	26.63
LP/TLP Safety Outcomes				
ncidence of Maltreatment	0.00%	No Substantiated Reports	3	3.00
taff Training/Foundations	95%	100%	5	5.00
taff Safety Checks	88%	33%	5	1.65
Safety Sub-Tota	I		13	9.65
LP/TLP Permanency Outcomes				
lacement Stability	94%	100%	4	4.00
Permanency Sub-Tota			4	4.00
LP/TLP Well-Being Outcomes				
PSDT Medical Visits	77%	75%	3.3	2.44
PSDT Dental Visits	60%	50%	3.3	1.63
cademic Supports	58%	Not Eligible		
rovider ECEM Visits	66%	58%	6.5	3.77
lacements with Siblings	No Data	Not Eligible	Not Scored	Not Scored
lacements within Legal County	20%	50%	Not Scored	Not Scored
Well-Being Sub-Tota	1		13	7.83
LP/TLP Specialty Outcomes				1
.cademic/Career Development	54%	33%	5	1.65
nd Living Skills Provision	48%	8%	5	0.40
inancial Independence	30%	38%	5	1.90
VTLP/Life Coach	56%	75%	5	3.75

Monitoring & Outcomes: Possible Points = 100





Report Quarter: Q2 FY2025

Score Before Incentives Credit	55.81%
Incentives Awarded	00.00 pts
PBP Verification	N/A pts
Total Score	55.81%

Program Census Information:		# Children in Care During Quarter: 5	# Placements During Quarter: 5	# Children in Care On Last Day: 5
ILP/TLP Incentive Credits	Avg Performance All ILP/TLPs (Points)	Provider Performance (%)*	Possible Points (Weight)	Provider Points Earned
No DOC Involvement		92%	5	4.60
Community Connections		0%	4	0.00
Positive Permanency Connections		0%	5	0.00
HS Grad/GED/Prof or Trade Certificate/College		N/A	10/5/5/1	
Part-Time Employment with Medical Benefits		Not Eligible	10	
Living Arrangements at Discharge		Not Eligible	10	
Additional Academic Supports		Not Eligible	2	
Additional IL Skills Provision		0%	5	0.00
Active Agency Accreditation		0%	4	0.00
Staff Clinical Licensure		0%	5	0.00
Incentives Total	7.95			4.60

### Child Protective Services Investigations and Dispositions

Total Reports:	0
Number Screened In:	0
Number Screened Out:	0
Number Substantiated:	0
Number Unsubstantiated:	0
Number Active CPS Investigations:	0





Report Quarter: Q2 FY2025

117 Dawson Ave, Dawsonville, GA 30	Dawson Ave, Dawsonville, GA 30534 Quarterly Scores (Grades)		Current Quarter Score (Grade)	
		Q1: 100.50 (A+)	Q2: 100.50 (A+)	100.50%
		Q3: 100.50 (A+)	Q4: (N/A)	(A+)
Program Census Information:		# Children in Care During Quarter: 0	# Placements During Quarter: 0	# Children in Care On Last Day: 0
	Avg Performance All ILP/TLPs (%)	Provider Performance (%)*	Possible Points (Weight)	Provider Points Earned
OPM Monitoring Reviews				
Annual Comprehensive Reviews	85%	Not Yet Conducted		
Safety Reviews	93%	Not Yet Conducted		
Monitoring Sub-Total				0.00
ILP/TLP Safety Outcomes				1
Incidence of Maltreatment	0.00%	Not Eligible		
Staff Training/Foundations	95%	100%	6.5	6.50
Staff Safety Checks	88%	100%	6.5	6.50
Safety Sub-Total			13	13.00
ILP/TLP Permanency Outcomes				1
Placement Stability	94%	Not Eligible		
Permanency Sub-Total			N/A	
ILP/TLP Well-Being Outcomes				1
EPSDT Medical Visits	77%	Not Eligible		
EPSDT Dental Visits	60%	Not Eligible		
Academic Supports	58%	Not Eligible		
Provider ECEM Visits	66%	Not Eligible		
Placements with Siblings	No Data	Not Eligible	Not Scored	Not Scored
Placements within Legal County	20%	Not Eligible	Not Scored	Not Scored
Well-Being Sub-Total		-	N/A	
ILP/TLP Specialty Outcomes				
Academic/Career Development	54%	Not Eligible		1
Ind Living Skills Provision	48%	Not Eligible		
Financial Independence	40% 30%	Not Eligible		
WTLP/Life Coach	56%	Not Eligible		
Specialty Sub-Total			N/A	

Monitoring & Outcomes: Possible Points = 13

Points Earned = 13.00



Report Quarter: Q2 FY2025

Score Before Incentives Credit	100.00%
Incentives Awarded	00.50 pts
PBP Verification	N/A pts
Total Score	100.50%

Program Census Information:		# Children in Care During Quarter: 0	# Placements During Quarter: 0	# Children in Care On Last Day: 0
ILP/TLP Incentive Credits	Avg Performance All ILP/TLPs (Points)	Provider Performance (%)*	Possible Points (Weight)	Provider Points Earned
No DOC Involvement		Not Eligible	5	
Community Connections		Not Eligible	4	
Positive Permanency Connections		Not Eligible	5	
HS Grad/GED/Prof or Trade Certificate/College		N/A	10/5/5/1	
Part-Time Employment with Medical Benefits		Not Eligible	10	
Living Arrangements at Discharge		Not Eligible	10	
Additional Academic Supports		Not Eligible	2	
Additional IL Skills Provision		Not Eligible	5	
Active Agency Accreditation		0%	4	0.00
Staff Clinical Licensure		10%	5	0.50
Incentives Total	7.95			0.50

### Child Protective Services Investigations and Dispositions

Total Reports:	0
Number Screened In:	0
Number Screened Out:	0
Number Substantiated:	0
Number Unsubstantiated:	0
Number Active CPS Investigations:	0





**Report Quarter: Q2 FY2025** 

69 Tanger Outlet Blvd., Pooler, GA 31322 Quarterly		Quarterly Sco	ores (Grades)	Current Quarter Score (Grade) 78.45%
Phone: 571-419-0439 Vendor ID# 165264		Q1: 82.54 (B-)	Q2: 78.45 (C+)	
		Q3: 82.49 (B-)	Q4: (N/A)	(C+)
Program Census Information:		# Children in Care During Quarter: 6	# Placements During Quarter: 6	# Children in Care On Last Day: 6
	Avg Performance All ILP/TLPs (%)	Provider Performance (%)*	Possible Points (Weight)	Provider Points Earned
OPM Monitoring Reviews				·
Annual Comprehensive Reviews	85%	93%	40	37.07
Safety Reviews	93%	98%	10	9.75
Monitoring Sub-Total			50	46.82
ILP/TLP Safety Outcomes				1
Incidence of Maltreatment	0.00%	Not Eligible		
Staff Training/Foundations	95%	100%	6.5	6.50
Staff Safety Checks	88%	50%	6.5	3.25
Safety Sub-Total			13	9.75
ILP/TLP Permanency Outcomes				1
Placement Stability	94%	100%	4	4.00
Permanency Sub-Total			4	4.00
ILP/TLP Well-Being Outcomes				1
EPSDT Medical Visits	77%	83%	2	1.66
EPSDT Dental Visits	60%	67%	2	1.34
Academic Supports	58%	0%	5	0.00
Provider ECEM Visits	66%		4	0.68
Placements with Siblings	No Data	0%	Not Scored	Not Scored
Placements within Legal County	20%	Not Eligible	Not Scored	Not Scored
Well-Being Sub-Total			13	3.68
ILP/TLP Specialty Outcomes				
Academic/Career Development	54%	78%	5	3.90
Ind Living Skills Provision			5	0.85
Financial Independence	48% 30%		5	3.35
WTLP/Life Coach	56%		5	0.00
Specialty Sub-Total		0%	20	8.10

Monitoring & Outcomes: Possible Points = 100

Points Earned = 72.35





Score Before Incentives Credit	72.35%
Incentives Awarded	06.10 pts
PBP Verification	N/A pts
Total Score	78.45%

Program Census Information:		# Children in Care During Quarter: 6	# Placements During Quarter: 6	# Children in Care On Last Day: 6
ILP/TLP Incentive Credits	Avg Performance All ILP/TLPs (Points)	Provider Performance (%)*	Possible Points (Weight)	Provider Points Earned
No DOC Involvement		89%	5	4.45
Community Connections		0%	4	0.00
Positive Permanency Connections		33%	5	1.65
HS Grad/GED/Prof or Trade Certificate/College		N/A	10/5/5/1	
Part-Time Employment with Medical Benefits		Not Eligible	10	
Living Arrangements at Discharge		Not Eligible	10	
Additional Academic Supports		0%	2	0.00
Additional IL Skills Provision		0%	5	0.00
Active Agency Accreditation		0%	4	0.00
Staff Clinical Licensure		0%	5	0.00
Incentives Total	7.95			6.10

### Child Protective Services Investigations and Dispositions

Total Reports:	0
Number Screened In:	0
Number Screened Out:	0
Number Substantiated:	0
Number Unsubstantiated:	0
Number Active CPS Investigations:	0







## Performance-Based Placement Measures RBWO Provider GA+SCORECARD - ILP/TLP

### Report Quarter: Q2 FY2025

200 West Main St., Canton, GA 30114		Quarterly Scores (Grades)		Current Quarter Score (Grade)
Phone: 770-796-4618		Q1: 105.21 (A+) Q2: 104.45 (A+)		104.45%
Vendor ID# 111810		Q3: 101.46 (A+)	Q4: (N/A)	(A+)
Program Census Information:		# Children in Care During Quarter: 11	# Placements During Quarter: 11	# Children in Care On Last Day: 11
	Avg Performance All ILP/TLPs (%)	Provider Performance (%)*	Possible Points (Weight)	Provider Points Earned
OPM Monitoring Reviews				
Annual Comprehensive Reviews	85%	100%	40	40.00
Safety Reviews	93%	100%	10	10.00
Monitoring Sub-Total			50	50.00
ILP/TLP Safety Outcomes	<u> </u>			
Incidence of Maltreatment	0.00%	Not Eligible		
Staff Training/Foundations	95%	100%	6.5	6.50
Staff Safety Checks	88%	100%	6.5	6.50
Safety Sub-Total			13	13.00
ILP/TLP Permanency Outcomes	· · · · ·			
Placement Stability	94%	100%	4	4.00
Permanency Sub-Total			4	4.00
ILP/TLP Well-Being Outcomes	· · · · ·			
EPSDT Medical Visits	77%	70%	2	1.40
EPSDT Dental Visits	60%	40%	2	0.80
Academic Supports	58%	100%	5	5.00
Provider ECEM Visits	66%	100%	4	4.00
Placements with Siblings	No Data	0%	Not Scored	Not Scored
Placements within Legal County	20%	0%	Not Scored	Not Scored
Well-Being Sub-Total			13	11.20
ILP/TLP Specialty Outcomes				
Academic/Career Development	54%	90%	5	4.50
Ind Living Skills Provision	48%	100%	5	5.00
Financial Independence	30%	35%	5	1.75
WTLP/Life Coach	56%	100%	5	5.00
Specialty Sub-Total			20	16.25

Monitoring & Outcomes: Possible Points = 100

Points Earned = 94.45





### Performance-Based Placement Measures RBWO Provider GA+SCORECARD - ILP/TLP

Report Quarter: Q2 FY2025

94.45%	Score Before Incentives Credit
10.00 pts	Incentives Awarded
N/A pts	PBP Verification
104.45%	Total Score

# Provider/Program Name: Goshen Valley Foundation - North Georgia New Beginnings ILP (5130) - ILP

Program Census Information:		# Children in Care During Quarter: 11	# Placements During Quarter: 11	# Children in Care On Last Day: 11
ILP/TLP Incentive Credits	Avg Performance All ILP/TLPs (Points)	Provider Performance (%)*	Possible Points (Weight)	Provider Points Earned
No DOC Involvement		93%	5	4.65
Community Connections		0%	4	0.00
Positive Permanency Connections		70%	5	3.50
HS Grad/GED/Prof or Trade Certificate/College		N/A	10/5/5/1	
Part-Time Employment with Medical Benefits		Not Eligible	10	
Living Arrangements at Discharge		Not Eligible	10	
Additional Academic Supports		100%	2	2.00
Additional IL Skills Provision		100%	5	5.00
Active Agency Accreditation		0%	4	0.00
Staff Clinical Licensure		0%	5	0.00
Incentives Total	7.95			15.15
*Performance calculation descriptions can be found in the FY 2019 RBWO PBP Measurements and Standards Guide.				

### Child Protective Services Investigations and Dispositions

Total Reports:	0
Number Screened In:	0
Number Screened Out:	0
Number Substantiated:	0
Number Unsubstantiated:	0
Number Active CPS Investigations:	0





## Performance-Based Placement Measures RBWO Provider GA+SCORECARD - ILP/TLP

### Report Quarter: Q2 FY2025

Solutions Foundations (534 5119 Armour Road, Columbus, GA 37	,	Quartarly Soc	res (Grades)	Current Quarter Score
	904	Quarterly Scores (Grades)		(Grade)
Phone: 706-221-0887		Q1: 95.67 (A)	Q2: 99.61 (A+)	99.61%
Vendor ID# 158685		Q3: 98.17 (A+)	Q4: (N/A)	(A+)
Program Census Information:		# Children in Care During Quarter: 9	# Placements During Quarter: 9	# Children in Care On Last Day: 7
	Avg Performance All ILP/TLPs (%)	Provider Performance (%)*	Possible Points (Weight)	Provider Points Earned
OPM Monitoring Reviews				
Annual Comprehensive Reviews	85%	94%	40	37.57
Safety Reviews	93%	90%	10	9.00
Monitoring Sub-Total			50	46.57
ILP/TLP Safety Outcomes	1			
Incidence of Maltreatment	0.00%	Not Eligible		
Staff Training/Foundations	95%	100%	6.5	6.50
Staff Safety Checks	88%	100%	6.5	6.50
Safety Sub-Total			13	13.00
ILP/TLP Permanency Outcomes				
Placement Stability	94%	100%	4	4.00
Permanency Sub-Total			4	4.00
ILP/TLP Well-Being Outcomes				
EPSDT Medical Visits	77%	100%	3.3	3.25
EPSDT Dental Visits	60%	71%	3.3	2.31
Academic Supports	58%	Not Eligible		
Provider ECEM Visits	66%	100%	6.5	6.50
Placements with Siblings	No Data	0%	Not Scored	Not Scored
Placements within Legal County	20%	Not Eligible	Not Scored	Not Scored
Well-Being Sub-Total			13	12.06
ILP/TLP Specialty Outcomes				1
Academic/Career Development	54%	86%	5	4.30
Ind Living Skills Provision	48%	100%	5	5.00
Financial Independence	30%	14%	5	0.70
WTLP/Life Coach	56%	100%	5	5.00
Specialty Sub-Total			20	15.00

Monitoring & Outcomes: Possible Points = 100

Points Earned = 90.63



Report Quarter: Q2 FY2025

Score Before Incentives Credit	90.63%
Incentives Awarded	10.00 pts
PBP Verification	-1.02 pts
Total Score	99.61%

# Provider/Program Name: Higher Learning Solutions Foundation, Inc. - Higher Learning Solutions Foundations (5343) - ILP

Program Census Information:		# Children in Care During Quarter: 9	# Placements During Quarter: 9	# Children in Care On Last Day: 7
ILP/TLP Incentive Credits	Avg Performance All ILP/TLPs (Points)	Provider Performance (%)*	Possible Points (Weight)	Provider Points Earned
No DOC Involvement		100%	5	5.00
Community Connections		0%	4	0.00
Positive Permanency Connections		88%	5	4.40
HS Grad/GED/Prof or Trade Certificate/College		N/A	10/5/5/1	7.00
Part-Time Employment with Medical Benefits		0%	10	0.00
Living Arrangements at Discharge		0%	10	0.00
Additional Academic Supports		Not Eligible	2	
Additional IL Skills Provision		0%	5	0.00
Active Agency Accreditation		0%	4	0.00
Staff Clinical Licensure		0%	5	0.00
Incentives Total	7.95			16.40
*Performance calculation descriptions can be found in the FY 2019 RBWO PBP Measurements and Standards Guide.				

#### Child Protective Services Investigations and Dispositions

Total Reports:	0
Number Screened In:	0
Number Screened Out:	0
Number Substantiated:	0
Number Unsubstantiated:	0
Number Active CPS Investigations:	0







Report Quarter: Q2 FY2025

O S. Barnett Shoals Rd., Athens, GA 30605     Quarterly Scores (Grades)		Current Quarter Score (Grade)		
Phone: 706-899-0098			98.04%	
Vendor ID# 174797			Q4: (N/A)	(A+)
Program Census Information:		# Children in Care During Quarter: 0	# Placements During Quarter: 0	# Children in Care On Last Day: 0
	Avg Performance All ILP/TLPs (%)	Provider Performance (%)*	Possible Points (Weight)	Provider Points Earned
OPM Monitoring Reviews				·
Annual Comprehensive Reviews	85%	97%	40	38.96
Safety Reviews	93%	Not Yet Conducted		
Monitoring Sub-Total			40	38.96
ILP/TLP Safety Outcomes				
Incidence of Maltreatment	0.00%	Not Eligible		
Staff Training/Foundations	95%	100%	6.5	6.50
Staff Safety Checks	88%	100%	6.5	6.50
Safety Sub-Total			13	13.00
ILP/TLP Permanency Outcomes				1
Placement Stability	94%	Not Eligible		
Permanency Sub-Total			N/A	
ILP/TLP Well-Being Outcomes				1
EPSDT Medical Visits	77%	Not Eligible		
EPSDT Dental Visits	60%	Not Eligible		
Academic Supports	58%	Not Eligible		
Provider ECEM Visits	66%	Not Eligible		
Placements with Siblings	No Data	Not Eligible	Not Scored	Not Scored
Placements within Legal County	20%	Not Eligible	Not Scored	Not Scored
Well-Being Sub-Total			N/A	
ILP/TLP Specialty Outcomes				
Academic/Career Development	54%	Not Eligible		
Ind Living Skills Provision	48%	Not Eligible		
Financial Independence	40% 30%	Not Eligible		
WTLP/Life Coach	56%	Not Eligible		
Specialty Sub-Total			N/A	

Monitoring & Outcomes: Possible Points = 53

Points Earned = 51.96



Report Quarter: Q2 FY2025

Score Before Incentives Credit	98.04%
Incentives Awarded	00.00 pts
PBP Verification	N/A pts
Total Score	98.04%

Program Census Information:		# Children in Care During Quarter: 0	# Placements During Quarter: 0	# Children in Care On Last Day: 0
ILP/TLP Incentive Credits	Avg Performance All ILP/TLPs (Points)	Provider Performance (%)*	Possible Points (Weight)	Provider Points Earned
No DOC Involvement		Not Eligible	5	
Community Connections		Not Eligible	4	
Positive Permanency Connections		Not Eligible	5	
HS Grad/GED/Prof or Trade Certificate/College		N/A	10/5/5/1	
Part-Time Employment with Medical Benefits		Not Eligible	10	
Living Arrangements at Discharge		Not Eligible	10	
Additional Academic Supports		Not Eligible	2	
Additional IL Skills Provision		Not Eligible	5	
Active Agency Accreditation		0%	4	0.00
Staff Clinical Licensure		0%	5	0.00
Incentives Total	7.95			0.00

### Child Protective Services Investigations and Dispositions

Total Reports:	0
Number Screened In:	0
Number Screened Out:	0
Number Substantiated:	0
Number Unsubstantiated:	0
Number Active CPS Investigations:	0







**Report Quarter: Q2 FY2025** 

4701 Flat Shoals Rd, Union City, GA 30291 Phone: 4044211915 Vendor ID# 181173		Quarterly Scores (Grades)		Current Quarter Score (Grade)
		Q1: 96.95 (A)	Q2: 80.82 (B-)	80.82% (B-)
		Q3: 91.15 (A-)	Q4: (N/A)	
Program Census Information:		# Children in Care During Quarter: 8	# Placements During Quarter: 8	# Children in Care On Last Day: 5
	Avg Performance All ILP/TLPs (%)	Provider Performance (%)*	Possible Points (Weight)	Provider Points Earned
OPM Monitoring Reviews				1
Annual Comprehensive Reviews	85%	77%	40	30.88
Safety Reviews	93%	88%	10	8.75
Monitoring Sub-Total			50	39.63
ILP/TLP Safety Outcomes				1
Incidence of Maltreatment	0.00%	No Substantiated Reports	3	3.00
Staff Training/Foundations	95%	100%	5	5.00
Staff Safety Checks	88%	100%	5	5.00
Safety Sub-Total			13	13.00
ILP/TLP Permanency Outcomes				
Placement Stability	94%	88%	4	3.52
Permanency Sub-Total			4	3.52
ILP/TLP Well-Being Outcomes				
EPSDT Medical Visits	77%	100%	2	2.00
EPSDT Dental Visits	60%	83%	2	1.66
Academic Supports	58%	0%	5	0.00
Provider ECEM Visits	66%	9%	4	0.36
Placements with Siblings	No Data	0%	Not Scored	Not Scored
Placements within Legal County	20%	0%	Not Scored	Not Scored
Well-Being Sub-Total			13	4.02
ILP/TLP Specialty Outcomes				
Academic/Career Development	54%	100%	5	5.00
Ind Living Skills Provision	48%	10%	5	0.50
Financial Independence	30%	83%	5	4.15
WTLP/Life Coach	56%	20%	5	1.00
Specialty Sub-Total			20	10.65

Monitoring & Outcomes: Possible Points = 100

Points Earned = 70.82



Report Quarter: Q2 FY2025

Score Before Incentives Credit	70.82%
Incentives Awarded	10.00 pts
PBP Verification	N/A pts
Total Score	80.82%

Program Census Information:		# Children in Care During Quarter: 8	# Placements During Quarter: 8	# Children in Care On Last Day: 5
ILP/TLP Incentive Credits	Avg Performance All ILP/TLPs (Points)	Provider Performance (%)*	Possible Points (Weight)	Provider Points Earned
No DOC Involvement		80%	5	4.00
Community Connections		0%	4	0.00
Positive Permanency Connections		100%	5	5.00
HS Grad/GED/Prof or Trade Certificate/College		N/A	10/5/5/1	
Part-Time Employment with Medical Benefits		0%	10	0.00
Living Arrangements at Discharge		67%	10	6.70
Additional Academic Supports		0%	2	0.00
Additional IL Skills Provision		0%	5	0.00
Active Agency Accreditation		0%	4	0.00
Staff Clinical Licensure		0%	5	0.00
Incentives Total	7.95			15.70

#### Child Protective Services Investigations and Dispositions

Total Reports:	0
Number Screened In:	0
Number Screened Out:	0
Number Substantiated:	0
Number Unsubstantiated:	0
Number Active CPS Investigations:	0





DHS, DFCS, Office of Provider Management



# Performance-Based Placement Measures RBWO Provider GA+SCORECARD - ILP/TLP

## Report Quarter: Q2 FY2025

257 E Broad St., Newnan, GA 30263 Phone: 678-423-4193		Quarterly Scores (Grades)		Current Quarter Score (Grade)
		Q1: N/A	Q2: N/A	N/A%
Vendor ID# 115537		Q3: N/A	Q4: N/A	
Program Census Information:		# Children in Care During Quarter: 0	# Placements During Quarter: 0	# Children in Care On Last Day: 0
	Avg Performance All ILP/TLPs (%)	Provider Performance (%)*	Possible Points (Weight)	Provider Points Earned
OPM Monitoring Reviews				
Annual Comprehensive Reviews	85%	80%	40	32.13
Safety Reviews	93%	Not Yet Conducted		
Monitoring Sub-Total			40	32.13
ILP/TLP Safety Outcomes				
Incidence of Maltreatment	0.00%	Not Eligible		
Staff Training/Foundations	95%	Not Eligible		
Staff Safety Checks	88%	Not Eligible		
Safety Sub-Total			13	0.00
ILP/TLP Permanency Outcomes				
Placement Stability	94%	Not Eligible		
Permanency Sub-Total			N/A	
ILP/TLP Well-Being Outcomes				1
EPSDT Medical Visits	77%	Not Eligible		
EPSDT Dental Visits	60%	Not Eligible		
Academic Supports	58%	Not Eligible		
Provider ECEM Visits	66%	Not Eligible		
Placements with Siblings	No Data	Not Eligible	Not Scored	Not Scored
Placements within Legal County	20%	Not Eligible	Not Scored	Not Scored
Well-Being Sub-Total			N/A	
ILP/TLP Specialty Outcomes				
Academic/Career Development	54%	Not Eligible		1
Ind Living Skills Provision		Not Eligible		
Financial Independence	48% 30%	Not Eligible		
WTLP/Life Coach	56%	Not Eligible		
Specialty Sub-Total			N/A	

Monitoring & Outcomes: Possible Points = 53



Report Quarter: Q2 FY2025

Score Before Incentives Cred	it #Error
Incentives Awarde	d 00.00 pts
PBP Verificatio	n N/A pts
Total Scor	e N/A%

## Provider/Program Name: LDL & C Enterprise (formerly Beth-Ester Ministries) -Restoration House ILP (5170) - ILP

Program Census Information:		# Children in Care During Quarter: 0	# Placements During Quarter: 0	# Children in Care On Last Day: 0
ILP/TLP Incentive Credits	Avg Performance All ILP/TLPs (Points)	Provider Performance (%)*	Possible Points (Weight)	Provider Points Earned
No DOC Involvement		Not Eligible	5	
Community Connections		Not Eligible	4	
Positive Permanency Connections		Not Eligible	5	
HS Grad/GED/Prof or Trade Certificate/College		N/A	10/5/5/1	
Part-Time Employment with Medical Benefits		Not Eligible	10	
Living Arrangements at Discharge		Not Eligible	10	
Additional Academic Supports		Not Eligible	2	
Additional IL Skills Provision		Not Eligible	5	
Active Agency Accreditation		0%	4	0.00
Staff Clinical Licensure		0%	5	0.00
Incentives Total	7.95			0.00
*Performance calculation descriptions can be found in the FY 2019 RBWO PBP Measurements and Standards Guide.				

#### **Child Protective Services Investigations and Dispositions**

Total Reports:	0
Number Screened In:	0
Number Screened Out:	0
Number Substantiated:	0
Number Unsubstantiated:	0
Number Active CPS Investigations:	0







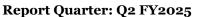
Report Quarter: Q2 FY2025

7606 Treehills Parkway , Stone Mountain, GA 30088 Phone: 678-849-0505		Quarterly Scores (Grades)		Current Quarter Score (Grade)
		Q1: 92.97 (A-)	Q2: 79.98 (C+)	79.98%
Vendor ID# 153259		Q3: 72.94 (C-)	Q4: (N/A)	(C+)
Program Census Information:		# Children in Care During Quarter: 5	# Placements During Quarter: 5	# Children in Care On Last Day: 5
	Avg Performance All ILP/TLPs (%)	Provider Performance (%)*	Possible Points (Weight)	Provider Points Earned
OPM Monitoring Reviews				
Annual Comprehensive Reviews	85%	80%	40	31.87
Safety Reviews	93%	100%	10	10.00
Monitoring Sub-Total			50	41.87
ILP/TLP Safety Outcomes				1
Incidence of Maltreatment	0.00%	Not Eligible		
Staff Training/Foundations	95%	100%	6.5	6.50
Staff Safety Checks	88%	100%	6.5	6.50
Safety Sub-Total			13	13.00
ILP/TLP Permanency Outcomes				1
Placement Stability	94%	100%	4	4.00
Permanency Sub-Total			4	4.00
ILP/TLP Well-Being Outcomes				1
EPSDT Medical Visits	77%	80%	3.3	2.60
EPSDT Dental Visits	60%	20%	3.3	0.65
Academic Supports	58%	Not Eligible		
Provider ECEM Visits	66%	64%	6.5	4.16
Placements with Siblings	No Data	100%	Not Scored	Not Scored
Placements within Legal County	20%	0%	Not Scored	Not Scored
Well-Being Sub-Total			13	7.41
ILP/TLP Specialty Outcomes				
Academic/Career Development	54%	93%	5	4.65
Ind Living Skills Provision	48%	67%	5	3.35
Financial Independence	30%	7%	5	0.35
WTLP/Life Coach	56%		5	3.35
Specialty Sub-Total			20	11.70

Monitoring & Outcomes: Possible Points = 100

Points Earned = 77.98





Score Before Incentives Cre	edit 77.98%
Incentives Award	led 02.00 pts
PBP Verificat	ion N/A pts
Total Sco	ore 79.98%

## Provider/Program Name: Level Up Community Service Program, LLC - (5277) - ILP

Program Census Information:		# Children in Care During Quarter: 5	# Placements During Quarter: 5	# Children in Care On Last Day: 5
ILP/TLP Incentive Credits	Avg Performance All ILP/TLPs (Points)	Provider Performance (%)*	Possible Points (Weight)	Provider Points Earned
No DOC Involvement		0%	5	0.00
Community Connections		0%	4	0.00
Positive Permanency Connections		0%	5	0.00
HS Grad/GED/Prof or Trade Certificate/College		N/A	10/5/5/1	
Part-Time Employment with Medical Benefits		Not Eligible	10	
Living Arrangements at Discharge		Not Eligible	10	
Additional Academic Supports		Not Eligible	2	
Additional IL Skills Provision		40%	5	2.00
Active Agency Accreditation		0%	4	0.00
Staff Clinical Licensure		0%	5	0.00
Incentives Total	7.95			2.00

#### Child Protective Services Investigations and Dispositions

Total Reports:	0
Number Screened In:	0
Number Screened Out:	0
Number Substantiated:	0
Number Unsubstantiated:	0
Number Active CPS Investigations:	0







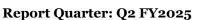
Report Quarter: Q2 FY2025

7250 Arbor Vista Dr., Douglasville, GA 30134 Phone: 678-360-5206		Quarterly Scores (Grades)		Current Quarter Score (Grade)	
		Q1: 102.97 (A+)	Q2: 97.18 (A+)	97.18%	
Vendor ID# 166510		Q3: 107.22 (A+)	Q4: (N/A)	(A+)	
Program Census Information:		# Children in Care During Quarter: 6	# Placements During Quarter: 6	# Children in Care On Last Day: 6	
	Avg Performance All ILP/TLPs (%)	Provider Performance (%)*	Possible Points (Weight)	Provider Points Earned	
OPM Monitoring Reviews					
Annual Comprehensive Reviews	85%	98%	40	39.33	
Safety Reviews	93%	100%	10	10.00	
Monitoring Sub-Total			50	49.33	
ILP/TLP Safety Outcomes	1				
Incidence of Maltreatment	0.00%	Not Eligible			
Staff Training/Foundations	95%	100%	6.5	6.50	
Staff Safety Checks	88%	50%	6.5	3.25	
Safety Sub-Total			13	9.75	
ILP/TLP Permanency Outcomes				1	
Placement Stability	94%	100%	4	4.00	
Permanency Sub-Total			4	4.00	
ILP/TLP Well-Being Outcomes					
EPSDT Medical Visits	77%	83%	3.3	2.70	
EPSDT Dental Visits	60%	83%	3.3	2.70	
Academic Supports	58%	Not Eligible			
Provider ECEM Visits	66%	80%	6.5	5.20	
Placements with Siblings	No Data	0%	Not Scored	Not Scored	
Placements within Legal County	20%	0%	Not Scored	Not Scored	
Well-Being Sub-Total			13	10.60	
ILP/TLP Specialty Outcomes				1	
Academic/Career Development	54%	50%	5	2.50	
Ind Living Skills Provision	48%	80%	5	4.00	
Financial Independence	30%	75%	5	3.75	
WTLP/Life Coach	56%	70%	5	3.50	
Specialty Sub-Total			20	13.75	

Monitoring & Outcomes: Possible Points = 100

Points Earned = 87.43





Score Before Incentives Credit	87.43%
Incentives Awarded	09.75 pts
PBP Verification	N/A pts
Total Score	97.18%

Program Census Information:		# Children in Care During Quarter: 6	# Placements During Quarter: 6	# Children in Care On Last Day: 6
ILP/TLP Incentive Credits	Avg Performance All ILP/TLPs (Points)	Provider Performance (%)*	Possible Points (Weight)	Provider Points Earned
No DOC Involvement		75%	5	3.75
Community Connections		0%	4	0.00
Positive Permanency Connections		50%	5	2.50
HS Grad/GED/Prof or Trade Certificate/College		N/A	10/5/5/1	
Part-Time Employment with Medical Benefits		Not Eligible	10	
Living Arrangements at Discharge		Not Eligible	10	
Additional Academic Supports		Not Eligible	2	
Additional IL Skills Provision		70%	5	3.50
Active Agency Accreditation		0%	4	0.00
Staff Clinical Licensure		0%	5	0.00
Incentives Total	7.95			9.75

#### Child Protective Services Investigations and Dispositions

Total Reports:	0
Number Screened In:	0
Number Screened Out:	0
Number Substantiated:	0
Number Unsubstantiated:	0
Number Active CPS Investigations:	0







50 Carrington Point, Douglasville, GA 30135 Phone: 678-360-5206 Vendor ID# 169426		Quarterly Scores (Grades)		Current Quarter Score (Grade)	
		Q1: 100.00 (A+)	Q2: 75.00 (C)	75.00% (C)	
		Q3: 100.00 (A+)	Q4: (N/A)		
Program Census Information:		# Children in Care During Quarter: 0	# Placements During Quarter: 0	# Children in Care On Last Day: 0	
	Avg Performance All ILP/TLPs (%)	Provider Performance (%)*	Possible Points (Weight)	Provider Points Earned	
OPM Monitoring Reviews					
Annual Comprehensive Reviews	85%	Not Yet Conducted			
Safety Reviews	93%	Not Yet Conducted			
Monitoring Sub-Total				0.00	
ILP/TLP Safety Outcomes	II			1	
Incidence of Maltreatment	0.00%	Not Eligible			
Staff Training/Foundations	95%	100%	6.5	6.50	
Staff Safety Checks	88%	50%	6.5	3.25	
Safety Sub-Tota			13	9.75	
ILP/TLP Permanency Outcomes	<u>                                      </u>			1	
Placement Stability	94%	Not Eligible			
Permanency Sub-Total			N/A		
ILP/TLP Well-Being Outcomes	11			1	
EPSDT Medical Visits	77%	Not Eligible			
EPSDT Dental Visits	60%	Not Eligible			
Academic Supports	58%	Not Eligible			
Provider ECEM Visits	66%	Not Eligible			
Placements with Siblings	No Data	Not Eligible	Not Scored	Not Scored	
Placements within Legal County	20%	Not Eligible	Not Scored	Not Scored	
Well-Being Sub-Total		J	N/A		
ILP/TLP Specialty Outcomes					
Academic/Career Development	54%	Not Eligible		1	
Ind Living Skills Provision		<u> </u>			
Financial Independence	48% 30%	Not Eligible			
WTLP/Life Coach	56%	Not Eligible			
	50%	Not Eligible		1	

Monitoring & Outcomes: Possible Points = 13

Points Earned = 09.75



Report Quarter: Q2 FY2025

Score Before Incentives Credit	75.00%
Incentives Awarded	00.00 pts
PBP Verification	N/A pts
Total Score	75.00%

Program Census Information:		# Children in Care During Quarter: 0	# Placements During Quarter: 0	# Children in Care On Last Day: 0
ILP/TLP Incentive Credits	Avg Performance All ILP/TLPs (Points)	Provider Performance (%)*	Possible Points (Weight)	Provider Points Earned
No DOC Involvement		Not Eligible	5	
Community Connections		Not Eligible	4	
Positive Permanency Connections		Not Eligible	5	
HS Grad/GED/Prof or Trade Certificate/College		N/A	10/5/5/1	
Part-Time Employment with Medical Benefits		Not Eligible	10	
Living Arrangements at Discharge		Not Eligible	10	
Additional Academic Supports		Not Eligible	2	
Additional IL Skills Provision		Not Eligible	5	
Active Agency Accreditation		0%	4	0.00
Staff Clinical Licensure		0%	5	0.00
Incentives Total	7.95			0.00

#### Child Protective Services Investigations and Dispositions

Total Reports:	0
Number Screened In:	0
Number Screened Out:	0
Number Substantiated:	0
Number Unsubstantiated:	0
Number Active CPS Investigations:	0







Report Quarter: Q2 FY2025

730 Franklin Gateway, Marietta, GA 30067		Quarterly Scores (Grades)		Current Quarter Score (Grade)	
Phone: 678-531-1512		Q1: 62.40 (D-)	Q2: 63.80 (D-)	63.80%	
Vendor ID# 167894		Q3: 63.11 (D-)	Q4: (N/A)	(D-)	
Program Census Information:		# Children in Care During Quarter: 9	# Placements During Quarter: 9	# Children in Care On Last Day: 9	
	Avg Performance All ILP/TLPs (%)	Provider Performance (%)*	Possible Points (Weight)	Provider Points Earned	
OPM Monitoring Reviews					
Annual Comprehensive Reviews	85%	82%	40	32.77	
Safety Reviews	93%	95%	10	9.50	
Monitoring Sub-Total			50	42.27	
ILP/TLP Safety Outcomes	· · · · · · · · · · · · · · · · · · ·				
Incidence of Maltreatment	0.00%	Not Eligible			
Staff Training/Foundations	95%	50%	6.5	3.25	
Staff Safety Checks	88%	0%	6.5	0.00	
Safety Sub-Total			13	3.25	
ILP/TLP Permanency Outcomes					
Placement Stability	94%	100%	4	4.00	
Permanency Sub-Total			4	4.00	
ILP/TLP Well-Being Outcomes					
EPSDT Medical Visits	77%	88%	3.3	2.86	
EPSDT Dental Visits	60%	50%	3.3	1.63	
Academic Supports	58%	Not Eligible			
Provider ECEM Visits	66%	13%	6.5	0.85	
Placements with Siblings	No Data	Not Eligible	Not Scored	Not Scored	
Placements within Legal County	20%	100%	Not Scored	Not Scored	
Well-Being Sub-Total			13	5.33	
ILP/TLP Specialty Outcomes					
Academic/Career Development	54%	8%	5	0.40	
Ind Living Skills Provision	48%	0%	5	0.00	
Financial Independence	30%	4%	5	0.20	
WTLP/Life Coach	56%	0%	5	0.00	
Specialty Sub-Total		0,0	20	0.60	

Monitoring & Outcomes: Possible Points = 100

Points Earned = 55.45



Report Quarter: Q2 FY2025

Score Before Incentives Credit	55.45%
Incentives Awarded	08.35 pts
PBP Verification	N/A pts
Total Score	63.80%

## Provider/Program Name: Life Skills Community Center - Bela Grand (5426) - ILP

Program Census Information:		# Children in Care During Quarter: 9	# Placements During Quarter: 9	# Children in Care On Last Day: 9
ILP/TLP Incentive Credits	Avg Performance All ILP/TLPs (Points)	Provider Performance (%)*	Possible Points (Weight)	Provider Points Earned
No DOC Involvement		67%	5	3.35
Community Connections		0%	4	0.00
Positive Permanency Connections		100%	5	5.00
HS Grad/GED/Prof or Trade Certificate/College		N/A	10/5/5/1	
Part-Time Employment with Medical Benefits		Not Eligible	10	
Living Arrangements at Discharge		Not Eligible	10	
Additional Academic Supports		Not Eligible	2	
Additional IL Skills Provision		0%	5	0.00
Active Agency Accreditation		0%	4	0.00
Staff Clinical Licensure		0%	5	0.00
Incentives Total	7.95			8.35

#### Child Protective Services Investigations and Dispositions

Total Reports:	0
Number Screened In:	0
Number Screened Out:	0
Number Substantiated:	0
Number Unsubstantiated:	0
Number Active CPS Investigations:	0







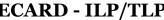
Report Quarter: Q2 FY2025

991 Wylie Rd., Marietta, GA 30067 Phone: 404-908-0908 Vendor ID# 132893		Quarterly Scores (Grades)		Current Quarter Score (Grade)	
		Q1: 49.65 (F)	Q2: 39.05 (F)	39.05%	
		Q3: 46.29 (F)	Q4: (N/A)	(F)	
Program Census Information:		# Children in Care During Quarter: 2	# Placements During Quarter: 2	# Children in Care On Last Day: 2	
	Avg Performance All ILP/TLPs (%)	Provider Performance (%)*	Possible Points (Weight)	Provider Points Earned	
OPM Monitoring Reviews					
Annual Comprehensive Reviews	85%	59%	40	23.65	
Safety Reviews	93%	98%	10	9.75	
Monitoring Sub-Total			50	33.40	
ILP/TLP Safety Outcomes					
Incidence of Maltreatment	0.00%	Not Eligible			
Staff Training/Foundations	95%	0%	6.5	0.00	
Staff Safety Checks	88%	0%	6.5	0.00	
Safety Sub-Total			13	0.00	
ILP/TLP Permanency Outcomes					
Placement Stability	94%	100%	4	4.00	
Permanency Sub-Total			4	4.00	
ILP/TLP Well-Being Outcomes					
EPSDT Medical Visits	77%	0%	3.3	0.00	
EPSDT Dental Visits	60%	0%	3.3	0.00	
Academic Supports	58%	Not Eligible			
Provider ECEM Visits	66%	0%	6.5	0.00	
Placements with Siblings	No Data	Not Eligible	Not Scored	Not Scored	
Placements within Legal County	20%	Not Eligible	Not Scored	Not Scorec	
Well-Being Sub-Total			13	0.00	
ILP/TLP Specialty Outcomes					
Academic/Career Development	54%	220/	5	1.65	
Ind Living Skills Provision			5	1.65	
Financial Independence	48% 30%		5	0.00	
WTLP/Life Coach			5	0.00	
Specialty Sub-Total	56%	0%	20	0.00	

Monitoring & Outcomes: Possible Points = 100

Points Earned = 39.05





Report Quarter: Q2 FY2025

Score Before Incentives Cred	it 39.05%
Incentives Awarde	d 00.00 pts
PBP Verification	n N/A pts
Total Score	e 39.05%

## Provider/Program Name: Life Skills Community Center - Element 41 (5204) - ILP

Program Census Information:		# Children in Care During Quarter: 2	# Placements During Quarter: 2	# Children in Care On Last Day: 2
ILP/TLP Incentive Credits	Avg Performance All ILP/TLPs (Points)	Provider Performance (%)*	Possible Points (Weight)	Provider Points Earned
No DOC Involvement		100%	5	5.00
Community Connections		0%	4	0.00
Positive Permanency Connections		100%	5	5.00
HS Grad/GED/Prof or Trade Certificate/College		N/A	10/5/5/1	
Part-Time Employment with Medical Benefits		Not Eligible	10	
Living Arrangements at Discharge		Not Eligible	10	
Additional Academic Supports		Not Eligible	2	
Additional IL Skills Provision		0%	5	0.00
Active Agency Accreditation		0%	4	0.00
Staff Clinical Licensure		0%	5	0.00
Incentives Total	7.95			10.00

### Child Protective Services Investigations and Dispositions

0
0
0
0
0
0





Report Quarter: Q2 FY2025

2031 6th Avenue, Columbus, GA 31904 Phone: (706) 984-8636 Vendor ID# 144099		Quarterly Scores (Grades)		Current Quarter Score (Grade)	
		Q1: 93.71 (A-) Q3: 93.71 (A-)	Q2: 93.71 (A-)	93.71%	
			Q4: (N/A)	(A-)	
Program Census Information:		# Children in Care During Quarter: 0	# Placements During Quarter: 0	# Children in Care On Last Day: 0	
	Avg Performance All ILP/TLPs (%)	Provider Performance (%)*	Possible Points (Weight)	Provider Points Earned	
OPM Monitoring Reviews					
Annual Comprehensive Reviews	85%	92%	40	36.67	
Safety Reviews	93%	Not Yet Conducted			
Monitoring Sub-Total			40	36.67	
ILP/TLP Safety Outcomes				1	
Incidence of Maltreatment	0.00%	Not Eligible			
Staff Training/Foundations	95%	100%	6.5	6.50	
Staff Safety Checks	88%	100%	6.5	6.50	
Safety Sub-Total			13	13.00	
ILP/TLP Permanency Outcomes				1	
Placement Stability	94%	Not Eligible			
Permanency Sub-Total			N/A		
ILP/TLP Well-Being Outcomes				1	
EPSDT Medical Visits	77%	Not Eligible			
EPSDT Dental Visits	60%	Not Eligible			
Academic Supports	58%	Not Eligible			
Provider ECEM Visits	66%	Not Eligible			
Placements with Siblings	No Data	Not Eligible	Not Scored	Not Scorec	
Placements within Legal County	20%	Not Eligible	Not Scored	Not Scored	
Well-Being Sub-Total			N/A		
ILP/TLP Specialty Outcomes					
Academic/Career Development	54%	Not Eligible			
Ind Living Skills Provision					
Financial Independence	48% 30%				
WTLP/Life Coach	56%	<u> </u>			
Specialty Sub-Total			N/A		

Monitoring & Outcomes: Possible Points = 53

Points Earned = 49.67



Report Quarter: Q2 FY2025

Score Before Incentives Credit	93.71%
Incentives Awarded	00.00 pts
PBP Verification	N/A pts
Total Score	93.71%

Program Census Information:		# Children in Care During Quarter: 0	# Placements During Quarter: 0	# Children in Care On Last Day: 0
ILP/TLP Incentive Credits	Avg Performance All ILP/TLPs (Points)	Provider Performance (%)*	Possible Points (Weight)	Provider Points Earned
No DOC Involvement		Not Eligible	5	
Community Connections		Not Eligible	4	
Positive Permanency Connections		Not Eligible	5	
HS Grad/GED/Prof or Trade Certificate/College		N/A	10/5/5/1	
Part-Time Employment with Medical Benefits		Not Eligible	10	
Living Arrangements at Discharge		Not Eligible	10	
Additional Academic Supports		Not Eligible	2	
Additional IL Skills Provision		Not Eligible	5	
Active Agency Accreditation		0%	4	0.00
Staff Clinical Licensure		0%	5	0.00
Incentives Total	7.95			0.00

#### Child Protective Services Investigations and Dispositions

Total Reports:	0
Number Screened In:	0
Number Screened Out:	0
Number Substantiated:	0
Number Unsubstantiated:	0
Number Active CPS Investigations:	0





DHS, DFCS, Office of Provider Management



## Performance-Based Placement Measures RBWO Provider GA+SCORECARD - ILP/TLP

## Report Quarter: Q2 FY2025

740 Fletcher St., Cedartown, GA 30125 Phone: 770-748-1500		Quarterly Scores (Grades)		Current Quarter Score (Grade)	
		Q1: 102.02 (A+)	Q2: 101.98 (A+)	101.98%	
Vendor ID# 144420		Q3: 102.45 (A+)	Q4: (N/A)	(A+)	
Program Census Information:		# Children in Care During Quarter: 17	# Placements During Quarter: 17	# Children in Care On Last Day: 13	
	Avg Performance All ILP/TLPs (%)	Provider Performance (%)*	Possible Points (Weight)	Provider Points Earned	
OPM Monitoring Reviews					
Annual Comprehensive Reviews	85%	96%	40	38.23	
Safety Reviews	93%	100%	10	10.00	
Monitoring Sub-Tota	I		50	48.23	
ILP/TLP Safety Outcomes					
Incidence of Maltreatment	0.00%	No Substantiated Reports	3	3.00	
Staff Training/Foundations	95%	100%	5	5.00	
Staff Safety Checks	88%	100%	5	5.00	
Safety Sub-Tota	I		13	13.00	
ILP/TLP Permanency Outcomes					
Placement Stability	94%	100%	4	4.00	
Permanency Sub-Tota	I		4	4.00	
ILP/TLP Well-Being Outcomes					
EPSDT Medical Visits	77%	86%	2	1.72	
EPSDT Dental Visits	60%	79%	2	1.58	
Academic Supports	58%	67%	5	3.35	
Provider ECEM Visits	66%	100%	4	4.00	
Placements with Siblings	No Data	Not Eligible	Not Scored	Not Scorec	
Placements within Legal County	20%	25%	Not Scored	Not Scorec	
Well-Being Sub-Tota	I		13	10.65	
ILP/TLP Specialty Outcomes					
Academic/Career Development	54%	80%	5	4.00	
Ind Living Skills Provision	48%	100%	5	5.00	
Financial Independence	30%	45%	5	2.25	
WTLP/Life Coach	56%	97%	5	4.85	

Monitoring & Outcomes: Possible Points = 100

Points Earned = 91.98



Report Quarter: Q2 FY2025

Score Before Incentives	Credit	91.98%
Incentives Aw	arded	10.00 pts
PBP Verific	cation	N/A pts
Total S	Score	101.98%

# Provider/Program Name: Murphy-Harpst Children's Centers - TLP (Fletcher St. 2) (5230) - TLP

Program Census Information:		# Children in Care During Quarter: 17	# Placements During Quarter: 17	# Children in Care On Last Day: 13
ILP/TLP Incentive Credits	Avg Performance All ILP/TLPs (Points)	Provider Performance (%)*	Possible Points (Weight)	Provider Points Earned
No DOC Involvement		100%	5	5.00
Community Connections		0%	4	0.00
Positive Permanency Connections		10%	5	0.50
HS Grad/GED/Prof or Trade Certificate/College		N/A	10/5/5/1	
Part-Time Employment with Medical Benefits		0%	10	0.00
Living Arrangements at Discharge		0%	10	0.00
Additional Academic Supports		67%	2	1.34
Additional IL Skills Provision		95%	5	4.75
Active Agency Accreditation		50%	4	2.00
Staff Clinical Licensure		0%	5	0.00
Incentives Total	7.95			13.59
*Performance calculation descriptions can be found in the FY 2019 RBWO PBP Measurements and Standards Guide.				

#### **Child Protective Services Investigations and Dispositions**

Total Reports:	0
Number Screened In:	0
Number Screened Out:	0
Number Substantiated:	0
Number Unsubstantiated:	0
Number Active CPS Investigations:	0







Report Quarter: Q2 FY2025

2516 Dawson Road, Albany, GA 31707 Phone: 229-299-5095		Quarterly Scores (Grades)		Current Quarter Score (Grade)
		Q1: 91.15 (A-)	Q2: 82.97 (B-)	82.97%
Vendor ID# 181369		Q3: 96.08 (A)	Q4: (N/A)	(B-)
Program Census Information:		# Children in Care During Quarter: 5	# Placements During Quarter: 5	# Children in Care On Last Day: 3
	Avg Performance All ILP/TLPs (%)	Provider Performance (%)*	Possible Points (Weight)	Provider Points Earned
OPM Monitoring Reviews				
Annual Comprehensive Reviews	85%	94%	40	37.60
Safety Reviews	93%	100%	10	10.00
Monitoring Sub-Total			50	47.60
ILP/TLP Safety Outcomes				
Incidence of Maltreatment	0.00%	Not Eligible		
Staff Training/Foundations	95%	100%	6.5	6.50
Staff Safety Checks	88%	100%	6.5	6.50
Safety Sub-Total			13	13.00
ILP/TLP Permanency Outcomes				
Placement Stability	94%	100%	4	4.00
Permanency Sub-Total			4	4.00
ILP/TLP Well-Being Outcomes				
EPSDT Medical Visits	77%	100%	2	2.00
EPSDT Dental Visits	60%	40%	2	0.80
Academic Supports	58%	0%	5	0.00
Provider ECEM Visits	66%	38%	4	1.52
Placements with Siblings	No Data	0%	Not Scored	Not Scored
Placements within Legal County	20%	Not Eligible	Not Scored	Not Scored
Well-Being Sub-Total			13	4.32
ILP/TLP Specialty Outcomes				1
Academic/Career Development	54%	0%	5	0.00
Ind Living Skills Provision	48%	33%	5	1.65
Financial Independence	30%	15%	5	0.75
WTLP/Life Coach	56%	33%	5	1.65
Specialty Sub-Total			20	4.05

Monitoring & Outcomes: Possible Points = 100

Points Earned = 72.97





Score Before Incentives Credit	72.97%
Incentives Awarded	10.00 pts
PBP Verification	N/A pts
Total Score	82.97%

Program Census Information:		# Children in Care During	# Placements During	# Children in Care On
		Quarter: 5	Quarter: 5	Last Day: 3
ILP/TLP Incentive Credits	Avg Performance All ILP/TLPs (Points)	Provider Performance (%)*	Possible Points (Weight)	Provider Points Earned
No DOC Involvement		100%	5	5.00
Community Connections		0%	4	0.00
Positive Permanency Connections		50%	5	2.50
HS Grad/GED/Prof or Trade Certificate/College		N/A	10/5/5/1	
Part-Time Employment with Medical Benefits		0%	10	0.00
Living Arrangements at Discharge		50%	10	5.00
Additional Academic Supports		0%	2	0.00
Additional IL Skills Provision		0%	5	0.00
Active Agency Accreditation		0%	4	0.00
Staff Clinical Licensure		0%	5	0.00
Incentives Total	7.95			12.50

#### Child Protective Services Investigations and Dispositions

Total Reports:	0
Number Screened In:	0
Number Screened Out:	0
Number Substantiated:	0
Number Unsubstantiated:	0
Number Active CPS Investigations:	0







Report Quarter: Q2 FY2025

2262 Mt. Zion Rd, Jonesboro, GA 30236 Phone: 678-610-1933		Quarterly Scores (Grades)		Current Quarter Score (Grade)	
		Q1: 61.50 (D-)	Q2: 66.85 (D)	66.85%	
Vendor ID# 181367		Q3: 68.58 (D+)	Q4: (N/A)	(D)	
Program Census Information:		# Children in Care During Quarter: 20	# Placements During Quarter: 20	# Children in Care On Last Day: 20	
	Avg Performance All ILP/TLPs (%)	Provider Performance (%)*	Possible Points (Weight)	Provider Points Earned	
OPM Monitoring Reviews				·	
Annual Comprehensive Reviews	85%	82%	40	32.93	
Safety Reviews	93%	68%	10	6.75	
Monitoring Sub-Total			50	39.68	
ILP/TLP Safety Outcomes	I				
Incidence of Maltreatment	0.00%	Not Eligible			
Staff Training/Foundations	95%	100%	6.5	6.50	
Staff Safety Checks	88%	100%	6.5	6.50	
Safety Sub-Total			13	13.00	
ILP/TLP Permanency Outcomes					
Placement Stability	94%	100%	4	4.00	
Permanency Sub-Total			4	4.00	
ILP/TLP Well-Being Outcomes		I			
EPSDT Medical Visits	77%	20%	2	0.40	
EPSDT Dental Visits	60%	25%	2	0.50	
Academic Supports	58%	0%	5	0.00	
Provider ECEM Visits	66%	23%	4	0.92	
Placements with Siblings	No Data	0%	Not Scored	Not Scored	
Placements within Legal County	20%	0%	Not Scored	Not Scored	
Well-Being Sub-Total			13	1.82	
ILP/TLP Specialty Outcomes					
Academic/Career Development	54%	0%	5	0.00	
Ind Living Skills Provision	48%	4%	5	0.20	
Financial Independence	30%	12%	5	0.60	
WTLP/Life Coach	56%	4%	5	0.20	
Specialty Sub-Total		.,,	20	1.00	

Monitoring & Outcomes: Possible Points = 100

Points Earned = 59.50



Report Quarter: Q2 FY2025

Score Before Incentives Credit	59.50%
Incentives Awarded	07.35 pts
PBP Verification	N/A pts
Total Score	66.85%

Program Census Information:		# Children in Care During Quarter: 20	# Placements During Quarter: 20	# Children in Care On Last Day: 20
ILP/TLP Incentive Credits	Avg Performance All ILP/TLPs (Points)	Provider Performance (%)*	Possible Points (Weight)	Provider Points Earned
No DOC Involvement		86%	5	4.30
Community Connections		0%	4	0.00
Positive Permanency Connections		61%	5	3.05
HS Grad/GED/Prof or Trade Certificate/College		N/A	10/5/5/1	
Part-Time Employment with Medical Benefits		Not Eligible	10	
Living Arrangements at Discharge		Not Eligible	10	
Additional Academic Supports		0%	2	0.00
Additional IL Skills Provision		0%	5	0.00
Active Agency Accreditation		0%	4	0.00
Staff Clinical Licensure		0%	5	0.00
Incentives Total	7.95			7.35

#### Child Protective Services Investigations and Dispositions

Total Reports:	0
Number Screened In:	0
Number Screened Out:	0
Number Substantiated:	0
Number Unsubstantiated:	0
Number Active CPS Investigations:	0







Report Quarter: Q2 FY2025

3200 Riverside Drive, Macon, GA 31210 Phone: 478-254-2902 Vendor ID# 181370		Quarterly Scores (Grades)		Current Quarter Score (Grade)	
		Q1: 79.07 (C+)	Q2: 74.62 (C)	74.62%	
		Q3: 79.98 (C+)	Q4: (N/A)	(C)	
Program Census Information:		# Children in Care During Quarter: 7	# Placements During Quarter: 7	# Children in Care On Last Day: 5	
	Avg Performance All ILP/TLPs (%)	Provider Performance (%)*	Possible Points (Weight)	Provider Points Earned	
OPM Monitoring Reviews				-	
Annual Comprehensive Reviews	85%	62%	40	24.93	
Safety Reviews	93%	93%	10	9.33	
Monitoring Sub-Total			50	34.27	
ILP/TLP Safety Outcomes				1	
Incidence of Maltreatment	0.00%	Not Eligible			
Staff Training/Foundations	95%	100%	6.5	6.50	
Staff Safety Checks	88%	100%	6.5	6.50	
Safety Sub-Total			13	13.00	
ILP/TLP Permanency Outcomes				1	
Placement Stability	94%	100%	4	4.00	
Permanency Sub-Total			4	4.00	
ILP/TLP Well-Being Outcomes				1	
EPSDT Medical Visits	77%	100%	2	2.00	
EPSDT Dental Visits	60%	100%	2	2.00	
Academic Supports	58%	0%	5	0.00	
Provider ECEM Visits	66%	100%	4	4.00	
Placements with Siblings	No Data	Not Eligible	Not Scored	Not Scorec	
Placements within Legal County	20%	Not Eligible	Not Scored	Not Scored	
Well-Being Sub-Total			13	8.00	
ILP/TLP Specialty Outcomes				1	
Academic/Career Development	54%	67%	5	3.35	
Ind Living Skills Provision	48%	93%	5	4.65	
Financial Independence	30%	47%	5	2.35	
WTLP/Life Coach	56%	100%	5	5.00	
Specialty Sub-Total			20	15.35	

Monitoring & Outcomes: Possible Points = 100

Points Earned = 74.62



Report Quarter: Q2 FY2025

Score Before Incentives Credit	74.62%
Incentives Awarded	00.00 pts
PBP Verification	N/A pts
Total Score	74.62%

Program Census Information:		# Children in Care During Quarter: 7	# Placements During Quarter: 7	# Children in Care On Last Day: 5
ILP/TLP Incentive Credits	Avg Performance All ILP/TLPs (Points)	Provider Performance (%)*	Possible Points (Weight)	Provider Points Earned
No DOC Involvement		100%	5	5.00
Community Connections		100%	4	4.00
Positive Permanency Connections		100%	5	5.00
HS Grad/GED/Prof or Trade Certificate/College		N/A	10/5/5/1	2.00
Part-Time Employment with Medical Benefits		0%	10	0.00
Living Arrangements at Discharge		0%	10	0.00
Additional Academic Supports		0%	2	0.00
Additional IL Skills Provision		13%	5	0.65
Active Agency Accreditation		50%	4	2.00
Staff Clinical Licensure		0%	5	0.00
Incentives Total	7.95			18.65

#### Child Protective Services Investigations and Dispositions

Total Reports:	0
Number Screened In:	0
Number Screened Out:	0
Number Substantiated:	0
Number Unsubstantiated:	0
Number Active CPS Investigations:	0





**Report Quarter: Q2 FY2025** 

531 Blackburn Drive, Martinez, GA 30907 Phone: 706-210-3435 Vendor ID# 181368		Quarterly Scores (Grades)		Current Quarter Score (Grade)
		Q1: 98.43 (A+)	Q2: 94.87 (A)	94.87%
		Q3: 92.25 (A-)	Q4: (N/A)	(A)
Program Census Information:		# Children in Care During Quarter: 9	# Placements During Quarter: 9	# Children in Care On Last Day: 8
	Avg Performance All ILP/TLPs (%)	Provider Performance (%)*	Possible Points (Weight)	Provider Points Earned
OPM Monitoring Reviews				
Annual Comprehensive Reviews	85%	98%	40	39.31
Safety Reviews	93%	100%	10	10.00
Monitoring Sub-Total			50	49.31
ILP/TLP Safety Outcomes				
Incidence of Maltreatment	0.00%	Not Eligible		
Staff Training/Foundations	95%	67%	6.5	4.36
Staff Safety Checks	88%	100%	6.5	6.50
Safety Sub-Total			13	10.86
ILP/TLP Permanency Outcomes				
Placement Stability	94%	100%	4	4.00
Permanency Sub-Total			4	4.00
ILP/TLP Well-Being Outcomes				1
EPSDT Medical Visits	77%	75%	3.3	2.44
EPSDT Dental Visits	60%	88%	3.3	2.86
Academic Supports	58%	Not Eligible		
Provider ECEM Visits	66%	77%	6.5	5.01
Placements with Siblings	No Data	0%	Not Scored	Not Scored
Placements within Legal County	20%	0%	Not Scored	Not Scored
Well-Being Sub-Total			13	10.30
ILP/TLP Specialty Outcomes				
Academic/Career Development	54%	50%	5	2.50
Ind Living Skills Provision		64%	5	2.50
Financial Independence	48% 30%	70%	5	3.20
WTLP/Life Coach	56%		5	3.50
Specialty Sub-Total		68%	20	3.40 12.60

Monitoring & Outcomes: Possible Points = 100

Points Earned = 87.07





Score Before Incentives Credit	87.07%
Incentives Awarded	07.80 pts
PBP Verification	N/A pts
Total Score	94.87%

Provider/Program Name: NECCO LLC - Martinez ILP (5137) - ILP				
Program Census Information:		# Children in Care During Quarter: 9	# Placements During Quarter: 9	# Children in Care On Last Day: 8
ILP/TLP Incentive Credits	Avg Performance All ILP/TLPs (Points)	Provider Performance (%)*	Possible Points (Weight)	Provider Points Earned
No DOC Involvement		68%	5	3.40
Community Connections		0%	4	0.00
Positive Permanency Connections		88%	5	4.40
HS Grad/GED/Prof or Trade Certificate/College		N/A	10/5/5/1	
Part-Time Employment with Medical Benefits		0%	10	0.00
Living Arrangements at Discharge		0%	10	0.00
Additional Academic Supports		Not Eligible	2	
Additional IL Skills Provision		0%	5	0.00
Active Agency Accreditation		0%	4	0.00
Staff Clinical Licensure		0%	5	0.00
Incentives Total	7.95			7.80
*Performance calculation descriptions can be found in the FY 2019 RBWO PBP Measurements and Standards Guide.				

#### Child Protective Services Investigations and Dispositions

Total Reports:	0
Number Screened In:	0
Number Screened Out:	0
Number Substantiated:	0
Number Unsubstantiated:	0
Number Active CPS Investigations:	0







Report Quarter: Q2 FY2025 Provider/Program Name: North Georgia Angel House - ILP (5238) - ILP

101 Heritage Dr., Canton, GA 30114		Quarterly Scores (Grades)		Current Quarter Score (Grade)	
Phone: 770-479-9555 Vendor ID# 144051		Q1: 102.00 (A+) Q3: 102.00 (A+)	Q2: 102.00 (A+)	102.00%	
			Q4: (N/A)	(A+)	
Program Census Information:		# Children in Care During Quarter: 0	# Placements During Quarter: 0	# Children in Care On Last Day: 0	
	Avg Performance All ILP/TLPs (%)	Provider Performance (%)*	Possible Points (Weight)	Provider Points Earned	
OPM Monitoring Reviews				·	
Annual Comprehensive Reviews	85%	100%	40	40.00	
Safety Reviews	93%	100%	10	10.00	
Monitoring Sub-Total			50	50.00	
ILP/TLP Safety Outcomes					
Incidence of Maltreatment	0.00%	Not Eligible			
Staff Training/Foundations	95%	100%	6.5	6.50	
Staff Safety Checks	88%	100%	6.5	6.50	
Safety Sub-Total			13	13.00	
ILP/TLP Permanency Outcomes					
Placement Stability	94%	Not Eligible			
Permanency Sub-Total			N/A		
ILP/TLP Well-Being Outcomes					
EPSDT Medical Visits	77%	Not Eligible			
EPSDT Dental Visits	60%	Not Eligible			
Academic Supports	58%	Not Eligible			
Provider ECEM Visits	66%	Not Eligible			
Placements with Siblings	No Data	Not Eligible	Not Scored	Not Scored	
Placements within Legal County	20%	Not Eligible	Not Scored	Not Scored	
Well-Being Sub-Total			N/A		
ILP/TLP Specialty Outcomes					
Academic/Career Development	54%	Not Eligible			
Ind Living Skills Provision	48%	Not Eligible			
Financial Independence	30%	Not Eligible			
WTLP/Life Coach	56%	Not Eligible			
Specialty Sub-Total			N/A		

Monitoring & Outcomes: Possible Points = 63

Points Earned = 63.00



Report Quarter: Q2 FY2025

Score Before Incentives Credit	100.00%
Incentives Awarded	02.00 pts
PBP Verification	N/A pts
Total Score	102.00%

Program Census Information:		# Children in Care During Quarter: 0	# Placements During Quarter: 0	# Children in Care On Last Day: 0
ILP/TLP Incentive Credits	Avg Performance All ILP/TLPs (Points)	Provider Performance (%)*	Possible Points (Weight)	Provider Points Earned
No DOC Involvement		Not Eligible	5	
Community Connections		Not Eligible	4	
Positive Permanency Connections		Not Eligible	5	
HS Grad/GED/Prof or Trade Certificate/College		N/A	10/5/5/1	
Part-Time Employment with Medical Benefits		Not Eligible	10	
Living Arrangements at Discharge		Not Eligible	10	
Additional Academic Supports		Not Eligible	2	
Additional IL Skills Provision		Not Eligible	5	
Active Agency Accreditation		50%	4	2.00
Staff Clinical Licensure		0%	5	0.00
Incentives Total	7.95			2.00

#### Child Protective Services Investigations and Dispositions

Total Reports:	0
Number Screened In:	0
Number Screened Out:	0
Number Substantiated:	0
Number Unsubstantiated:	0
Number Active CPS Investigations:	0








Report Quarter: Q2 FY2025

2260 Sam Nelson Road, Canton, GA 30114 Phone: 770-479-9555 Vendor ID# 108343		Quarterly Scores (Grades)		Current Quarter Score (Grade)	
		Q1: 100.10 (A+)	Q2: 102.87 (A+)	102.87%	
		Q3: 103.04 (A+)	Q4: (N/A)	(A+)	
Program Census Information:		# Children in Care During Quarter: 6	# Placements During Quarter: 6	# Children in Care On Last Day: 5	
	Avg Performance All ILP/TLPs (%)	Provider Performance (%)*	Possible Points (Weight)	Provider Points Earned	
OPM Monitoring Reviews					
Annual Comprehensive Reviews	85%	97%	40	38.75	
Safety Reviews	93%	100%	10	10.00	
Monitoring Sub-Total			50	48.75	
ILP/TLP Safety Outcomes				1	
Incidence of Maltreatment	0.00%	No Substantiated Reports	3	3.00	
Staff Training/Foundations	95%	100%	5	5.00	
Staff Safety Checks	88%	100%	5	5.00	
Safety Sub-Total			13	13.00	
ILP/TLP Permanency Outcomes					
Placement Stability	94%	100%	4	4.00	
Permanency Sub-Total			4	4.00	
ILP/TLP Well-Being Outcomes					
EPSDT Medical Visits	77%	100%	2	2.00	
EPSDT Dental Visits	60%	100%	2	2.00	
Academic Supports	58%	100%	5	5.00	
Provider ECEM Visits	66%	58%	4	2.32	
Placements with Siblings	No Data	40%	Not Scored	Not Scored	
Placements within Legal County	20%	0%	Not Scored	Not Scored	
Well-Being Sub-Total			13	11.32	
ILP/TLP Specialty Outcomes					
Academic/Career Development	54%	100%	5	5.00	
Ind Living Skills Provision	48%	58%	5	2.90	
Financial Independence	30%	100%	5	5.00	
WTLP/Life Coach	56%	58%	5	2.90	
Specialty Sub-Total			20	15.80	

Monitoring & Outcomes: Possible Points = 100

Points Earned = 92.87





Score Before Incentives Credit	92.87%
Incentives Awarded	10.00 pts
PBP Verification	N/A pts
Total Score	102.87%

Program Census Information:		# Children in Care During Quarter: 6	# Placements During Quarter: 6	# Children in Care On Last Day: 5
ILP/TLP Incentive Credits	Avg Performance All ILP/TLPs (Points)	Provider Performance (%)*	Possible Points (Weight)	Provider Points Earned
No DOC Involvement		50%	5	2.50
Community Connections		100%	4	4.00
Positive Permanency Connections		100%	5	5.00
HS Grad/GED/Prof or Trade Certificate/College		N/A	10/5/5/1	
Part-Time Employment with Medical Benefits		0%	10	0.00
Living Arrangements at Discharge		0%	10	0.00
Additional Academic Supports		100%	2	2.00
Additional IL Skills Provision		58%	5	2.90
Active Agency Accreditation		100%	4	4.00
Staff Clinical Licensure		0%	5	0.00
Incentives Total	7.95			20.40

#### Child Protective Services Investigations and Dispositions

Total Reports:	0
Number Screened In:	0
Number Screened Out:	0
Number Substantiated:	0
Number Unsubstantiated:	0
Number Active CPS Investigations:	0







145 Stephens Street, Dahlonega, GA 30533 Phone: 770-364-9319		Quarterly Scores (Grades)		Current Quarter Score (Grade)	
		Q1: 100.00 (A+)	Q2: 100.00 (A+)	100.00%	
Vendor ID# 164165		Q3: 100.00 (A+)	Q4: (N/A)	(A+) # Children in Care On Last Day: 0	
Program Census Information:		# Children in Care During Quarter: 0	# Placements During Quarter: 0		
	Avg Performance All ILP/TLPs (%)	Provider Performance (%)*	Possible Points (Weight)	Provider Points Earned	
OPM Monitoring Reviews					
Annual Comprehensive Reviews	85%	Not Yet Conducted			
Safety Reviews	93%	100%	10	10.00	
Monitoring Sub-Total			10	10.00	
ILP/TLP Safety Outcomes				1	
Incidence of Maltreatment	0.00%	Not Eligible			
Staff Training/Foundations	95%	100%	6.5	6.50	
Staff Safety Checks	88%	100%	6.5	6.50	
Safety Sub-Total			13	13.00	
ILP/TLP Permanency Outcomes				1	
Placement Stability	94%	Not Eligible			
Permanency Sub-Total			N/A		
ILP/TLP Well-Being Outcomes				1	
EPSDT Medical Visits	77%	Not Eligible			
EPSDT Dental Visits	60%	Not Eligible			
Academic Supports	58%	Not Eligible			
Provider ECEM Visits	66%	Not Eligible			
Placements with Siblings	No Data	Not Eligible	Not Scored	Not Scorec	
Placements within Legal County	20%	Not Eligible	Not Scored	Not Scored	
Well-Being Sub-Total		-	N/A		
ILP/TLP Specialty Outcomes					
Academic/Career Development	54%	Not Eligible			
Ind Living Skills Provision	48%	Not Eligible			
Financial Independence	30%	Not Eligible			
WTLP/Life Coach	56%	Not Eligible			
Specialty Sub-Total			N/A		

\*Performance calculation descriptions can be found in the FY 2019 RBWO PBP Measurements and Standards Guide.

Monitoring & Outcomes: Possible Points = 23

Points Earned = 23.00





Score Before Incentives Credit	100.00%
Incentives Awarded	00.00 pts
PBP Verification	N/A pts
Total Score	100.00%

## Provider/Program Name: Northern Star Transitional Independent Living - (5407) - ILP

Program Census Information:		# Children in Care During Quarter: 0	# Placements During Quarter: 0	# Children in Care On Last Day: 0
ILP/TLP Incentive Credits	Avg Performance All ILP/TLPs (Points)	Provider Performance (%)*	Possible Points (Weight)	Provider Points Earned
No DOC Involvement		Not Eligible	5	
Community Connections		Not Eligible	4	
Positive Permanency Connections		Not Eligible	5	
HS Grad/GED/Prof or Trade Certificate/College		N/A	10/5/5/1	
Part-Time Employment with Medical Benefits		Not Eligible	10	
Living Arrangements at Discharge		Not Eligible	10	
Additional Academic Supports		Not Eligible	2	
Additional IL Skills Provision		Not Eligible	5	
Active Agency Accreditation		0%	4	0.00
Staff Clinical Licensure		0%	5	0.00
Incentives Total	7.95			0.00

#### Child Protective Services Investigations and Dispositions

Total Reports:	0
Number Screened In:	0
Number Screened Out:	0
Number Substantiated:	0
Number Unsubstantiated:	0
Number Active CPS Investigations:	0



DHS, DFCS, Office of Provider Management



# Performance-Based Placement Measures RBWO Provider GA+SCORECARD - ILP/TLP

## Report Quarter: Q2 FY2025

2076 Dawsonville Hwy, Dahlonega, GA 30533 Phone: 770-364-9319		Quarterly Scores (Grades)		Current Quarter Score (Grade)
		Q1: 108.75 (A+)	Q2: 107.90 (A+)	107.90%
Vendor ID# 164164		Q3: 108.75 (A+)	Q4: (N/A)	(A+)
Program Census Information:		# Children in Care During Quarter: 2	# Placements During Quarter: 2	# Children in Care On Last Day: 2
	Avg Performance All ILP/TLPs (%)	Provider Performance (%)*	Possible Points (Weight)	Provider Points Earned
OPM Monitoring Reviews		I		
Annual Comprehensive Reviews	85%	97%	40	38.75
Safety Reviews	93%	100%	10	10.00
Monitoring Sub-Total			50	48.75
ILP/TLP Safety Outcomes				
Incidence of Maltreatment	0.00%	Not Eligible		
Staff Training/Foundations	95%	100%	6.5	6.50
Staff Safety Checks	88%	100%	6.5	6.50
Safety Sub-Total			13	13.00
ILP/TLP Permanency Outcomes		I		
Placement Stability	94%	100%	4	4.00
Permanency Sub-Total			4	4.00
ILP/TLP Well-Being Outcomes		I		
EPSDT Medical Visits	77%	100%	2	2.00
EPSDT Dental Visits	60%	100%	2	2.00
Academic Supports	58%	100%	5	5.00
Provider ECEM Visits	66%	100%	4	4.00
Placements with Siblings	No Data	Not Eligible	Not Scored	Not Scored
Placements within Legal County	20%	Not Eligible	Not Scored	Not Scored
Well-Being Sub-Total			13	13.00
ILP/TLP Specialty Outcomes				1
Academic/Career Development	54%	100%	5	5.00
Ind Living Skills Provision	48%	100%	5	5.00
Financial Independence	30%	100%	5	5.00
WTLP/Life Coach	56%	83%	5	4.15
Specialty Sub-Total			20	19.15

Monitoring & Outcomes: Possible Points = 100

Points Earned = 97.90



Report Quarter: Q2 FY2025

Score Before Incentives Credit	97.90%
Incentives Awarded	10.00 pts
PBP Verification	N/A pts
Total Score	107.90%

## Provider/Program Name: Northern Star Transitional Independent Living - Dawsonville Hwy (5406) - ILP

Program Census Information:		# Children in Care During Quarter: 2	# Placements During Quarter: 2	# Children in Care On Last Day: 2
ILP/TLP Incentive Credits	Avg Performance All ILP/TLPs (Points)	Provider Performance (%)*	Possible Points (Weight)	Provider Points Earned
No DOC Involvement		100%	5	5.00
Community Connections		100%	4	4.00
Positive Permanency Connections		100%	5	5.00
HS Grad/GED/Prof or Trade Certificate/College		N/A	10/5/5/1	10.00
Part-Time Employment with Medical Benefits		Not Eligible	10	
Living Arrangements at Discharge		Not Eligible	10	
Additional Academic Supports		50%	2	1.00
Additional IL Skills Provision		0%	5	0.00
Active Agency Accreditation		0%	4	0.00
Staff Clinical Licensure		0%	5	0.00
Incentives Total	7.95			25.00
*Performance calculation descriptions can be found in the FY 2019 RBWO PBP Measurements and Standards Guide.				

#### **Child Protective Services Investigations and Dispositions**

Total Reports:	0
Number Screened In:	0
Number Screened Out:	0
Number Substantiated:	0
Number Unsubstantiated:	0
Number Active CPS Investigations:	0







Report Quarter: Q2 FY2025

5 Leon Street, Rome, GA 30165 Phone: 706-232-6662		Quarterly Scores (Grades)		Current Quarter Score (Grade)
		Q1: 109.88 (A+)	Q2: 99.83 (A+)	99.83%
Vendor ID# 170902		Q3: 99.83 (A+)	Q4: (N/A)	(A+)
Program Census Information:		# Children in Care During Quarter: 0	# Placements During Quarter: 0	# Children in Care On Last Day: 0
	Avg Performance All ILP/TLPs (%)	Provider Performance (%)*	Possible Points (Weight)	Provider Points Earned
OPM Monitoring Reviews				
Annual Comprehensive Reviews	85%	100%	40	39.89
Safety Reviews	93%	100%	10	10.00
Monitoring Sub-Total			50	49.89
ILP/TLP Safety Outcomes				1
Incidence of Maltreatment	0.00%	Not Eligible		
Staff Training/Foundations	95%	100%	6.5	6.50
Staff Safety Checks	88%	100%	6.5	6.50
Safety Sub-Total			13	13.00
ILP/TLP Permanency Outcomes				1
Placement Stability	94%	Not Eligible		
Permanency Sub-Total			N/A	
ILP/TLP Well-Being Outcomes				1
EPSDT Medical Visits	77%	Not Eligible		
EPSDT Dental Visits	60%	Not Eligible		
Academic Supports	58%	Not Eligible		
Provider ECEM Visits	66%	Not Eligible		
Placements with Siblings	No Data	Not Eligible	Not Scored	Not Scored
Placements within Legal County	20%	Not Eligible	Not Scored	Not Scored
Well-Being Sub-Total			N/A	
ILP/TLP Specialty Outcomes				
Academic/Career Development	54%	Not Eligible		
Ind Living Skills Provision		Not Eligible		
Financial Independence	48% 30%	Not Eligible		
WTLP/Life Coach	56%	Not Eligible		
Specialty Sub-Total			N/A	

Monitoring & Outcomes: Possible Points = 63

Points Earned = 62.89



Report Quarter: Q2 FY2025

Score Before Incentives Credit	99.83%
Incentives Awarded	00.00 pts
PBP Verification	N/A pts
Total Score	99.83%

Program Census Information:		# Children in Care During Quarter: 0	# Placements During Quarter: 0	# Children in Care On Last Day: 0
ILP/TLP Incentive Credits	Avg Performance All ILP/TLPs (Points)	Provider Performance (%)*	Possible Points (Weight)	Provider Points Earned
No DOC Involvement		Not Eligible	5	
Community Connections		Not Eligible	4	
Positive Permanency Connections		Not Eligible	5	
HS Grad/GED/Prof or Trade Certificate/College		N/A	10/5/5/1	
Part-Time Employment with Medical Benefits		Not Eligible	10	
Living Arrangements at Discharge		Not Eligible	10	
Additional Academic Supports		Not Eligible	2	
Additional IL Skills Provision		Not Eligible	5	
Active Agency Accreditation		0%	4	0.00
Staff Clinical Licensure		0%	5	0.00
Incentives Total	7.95			0.00

#### Child Protective Services Investigations and Dispositions

Total Reports:	0
Number Screened In:	0
Number Screened Out:	0
Number Substantiated:	0
Number Unsubstantiated:	0
Number Active CPS Investigations:	0







**Report Quarter: Q2 FY2025** 

1205 Ethel Avenue, Rome, GA 30165 Phone: 706-232-6662 Vendor ID# 176223		Quarterly Scores (Grades)		Current Quarter Score (Grade)
		Q1: 85.33 (B)	Q2: 85.17 (B) Q4: (N/A)	85.17%
		Q3: 100.00 (A+)		(B)
Program Census Information:		# Children in Care During Quarter: 1	# Placements During Quarter: 1	# Children in Care On Last Day: 0
	Avg Performance All ILP/TLPs (%)	Provider Performance (%)*	Possible Points (Weight)	Provider Points Earned
OPM Monitoring Reviews				
Annual Comprehensive Reviews	85%	Not Yet Conducted		
Safety Reviews	93%	100%	10	10.00
Monitoring Sub-Total			10	10.00
ILP/TLP Safety Outcomes				
Incidence of Maltreatment	0.00%	Not Eligible		
Staff Training/Foundations	95%	100%	6.5	6.50
Staff Safety Checks	88%	100%	6.5	6.50
Safety Sub-Total			13	13.00
ILP/TLP Permanency Outcomes				
Placement Stability	94%	100%	4	4.00
Permanency Sub-Total			4	4.00
ILP/TLP Well-Being Outcomes				1
EPSDT Medical Visits	77%	100%	3.3	3.25
EPSDT Dental Visits	60%	100%	3.3	3.25
Academic Supports	58%	Not Eligible		
Provider ECEM Visits	66%	100%	6.5	6.50
Placements with Siblings	No Data	Not Eligible	Not Scored	Not Scorec
Placements within Legal County	20%	Not Eligible	Not Scored	Not Scorec
Well-Being Sub-Total			13	13.00
ILP/TLP Specialty Outcomes				
Academic/Career Development	54%	50%	5	2.50
Ind Living Skills Provision	48%	0%	5	0.00
Financial Independence	30%	100%	5	5.00
WTLP/Life Coach	56%	0%	5	0.00
Specialty Sub-Total			20	7.50

Monitoring & Outcomes: Possible Points = 60

Points Earned = 47.50





# Report Quarter: Q2 FY2025

79.17%	Score Before Incentives Credit
06.00 pts	Incentives Awarded
N/A pts	PBP Verification
85.17%	Total Score

Program Census Information:		# Children in Care During Quarter: 1	# Placements During Quarter: 1	# Children in Care On Last Day: 0
ILP/TLP Incentive Credits	Avg Performance All ILP/TLPs (Points)	Provider Performance (%)*	Possible Points (Weight)	Provider Points Earned
No DOC Involvement		100%	5	5.00
Community Connections		Not Eligible	4	
Positive Permanency Connections		Not Eligible	5	
HS Grad/GED/Prof or Trade Certificate/College		N/A	10/5/5/1	1.00
Part-Time Employment with Medical Benefits		0%	10	0.00
Living Arrangements at Discharge		0%	10	0.00
Additional Academic Supports		Not Eligible	2	
Additional IL Skills Provision		0%	5	0.00
Active Agency Accreditation		0%	4	0.00
Staff Clinical Licensure		0%	5	0.00
Incentives Total	7.95			6.00

### Child Protective Services Investigations and Dispositions

Total Reports:	0
Number Screened In:	0
Number Screened Out:	0
Number Substantiated:	0
Number Unsubstantiated:	0
Number Active CPS Investigations:	0





Report Quarter: Q2 FY2025

Vendor ID# 143219     Q3:       Program Census Information:     # Children Qu       Program Census Information:     # Children Qu       Performance All ILP/TLP's (%)     Performance All ILP/TLP's (%)       OPM Monitoring Reviews     85%       Annual Comprehensive Reviews     85%       Safety Reviews     93%       Safety Reviews     93%       ILP/TLP Safety Outcomes     1000%       Incidence of Maltreatment     0.00%       Staff Safety Checks     88%       Staff Safety Checks     88%       Staff Safety Checks     93%       Placement Stability     94%       Permanency Sub-Total     100%       ILP/TLP Vell-Being Outcomes     100%       EPSDT Medical Visits     77%       EPSDT Dental Visits     60%       Provider ECEM Visits     66%       Placements with Siblings     No Data	73.40 (C-) 77.34 (C+) in Care During arter: 2 ovider nance (%)* 58% 91%	Q2: 77.04 (C+) Q4: (N/A) # Placements During Quarter: 2 Possible Points (Weight) 40 10	77.04% (C+) # Children in Care On Last Day: 2 Provider Points Earned
Avg Performance All ILP/TLPs (%)     Preformance All Performance All ILP/TLPs (%)     Preformance All Performance All Performance All Performance All Performance All Performance All ILP/TLPs (%)     Preformance All Performance All Performance All Safety Reviews     Preformance All Performance All Safety Reviews     Preformance All Performance All Safety Reviews     Preformance All Pacement Stability     Preformance All Performance All Safety Sub-Total     Avg Performance All Safety Sub-Total     Preformance All Safety Safety S	in Care During arter: 2 ovider nance (%)*	# Placements During Quarter: 2 Possible Points (Weight) 40 10	# Children in Care On Last Day: 2 Provider Points Earned
Program Census Information:OLAvg Performance All ILP/TLPs (%)Performance All ILP/TLPs (%)OPM Monitoring Reviews85%Annual Comprehensive Reviews85%Safety Reviews93%Safety Reviews93%Safety Reviews93%Incidence of Maltreatment0.00%Staff Training/Foundations95%Staff Safety Checks88%Staff Safety Checks88%ILP/TLP Permanency OutcomesPlacement Stability94%Permanency Sub-Total94%ILP/TLP Well-Being OutcomesEPSDT Medical Visits77%EPSDT Dental Visits60%Academic Supports58%Placements with SiblingsNo DataPlacements within Legal County20%	arter: 2 pvider nance (%)* 58%	Quarter: 2 Possible Points (Weight) 40 10	Last Day: 2 Provider Points Earned
Performance All ILP/TLPS (%)Performance All ILP/TLPS (%)OPM Monitoring Reviews85%Annual Comprehensive Reviews85%Safety Reviews93%Safety Reviews93%Monitoring Sub-Total93%ILP/TLP Safety Outcomes0.00%Incidence of Maltreatment0.00%Staff Training/Foundations95%Staff Safety Checks88%Staff Safety Checks88%ILP/TLP Permanency Outcomes0Placement Stability94%Placement Stability94%EPSDT Medical Visits77%EPSDT Dental Visits60%Academic Supports58%Provider ECEM Visits66%Placements with SiblingsNo DataPlacements with SiblingsNo DataPlacements with SiblingsNo DataPlacements within Legal County20%	nance (%)*	(Weight) 40 10	Provider Points Earned
Safety Reviews93%Safety Reviews93%Monitoring Sub-Total93%ILP/TLP Safety Outcomes0.00%Incidence of Maltreatment0.00%Staff Training/Foundations95%Staff Safety Checks88%Safety Sub-Total0ILP/TLP Permanency Outcomes94%Placement Stability94%Permanency Sub-Total0ILP/TLP Well-Being Outcomes0EPSDT Medical Visits77%EPSDT Dental Visits60%Academic Supports58%Provider ECEM Visits66%Placements with SiblingsNo DataPlacements within Legal County20%		10	23 17
Safety Reviews93%Safety Reviews93%Monitoring Sub-Total93%ILP/TLP Safety Outcomes0.00%Incidence of Maltreatment0.00%Staff Training/Foundations95%Staff Safety Checks88%Safety Sub-Total0ILP/TLP Permanency Outcomes94%Placement Stability94%Permanency Sub-Total0ILP/TLP Well-Being Outcomes0EPSDT Medical Visits77%EPSDT Dental Visits60%Academic Supports58%Provider ECEM Visits66%Placements with SiblingsNo DataPlacements within Legal County20%		10	23.17
Monitoring Sub-TotalMonitoring Sub-TotalILP/TLP Safety OutcomesIncidence of Maltreatment0.00%Staff Training/Foundations95%Staff Safety Checks88%Staff Safety Checks88%ILP/TLP Permanency OutcomesPlacement Stability94%Permanency Sub-Total1ILP/TLP Well-Being OutcomesEPSDT Medical Visits77%EPSDT Dental Visits60%Academic Supports58%Provider ECEM Visits66%Placements with SiblingsNo DataPlacements within Legal County20%	91%	-	20.17
ILP/TLP Safety OutcomesIncidence of Maltreatment0.00%Staff Training/Foundations95%Staff Safety Checks88%Safety Sub-Total95%ILP/TLP Permanency Outcomes94%Placement Stability94%Placement Stability94%ILP/TLP Well-Being Outcomes77%EPSDT Medical Visits77%EPSDT Dental Visits66%Academic Supports58%Provider ECEM Visits66%Placements with SiblingsNo DataPlacements within Legal County20%			9.13
Incidence of Maltreatment0.00%Staff Training/Foundations95%Staff Safety Checks88%Safety Sub-Total1000ILP/TLP Permanency OutcomesPlacement Stability94%Permanency Sub-Total1000ILP/TLP Well-Being Outcomes1000EPSDT Medical Visits77%EPSDT Dental Visits60%Academic Supports58%Provider ECEM Visits66%Placements with SiblingsNo DataPlacements within Legal County20%		50	32.30
Staff Training/Foundations95%Staff Safety Checks88%Safety Sub-Total88%ILP/TLP Permanency OutcomesPlacement Stability94%Permanency Sub-Total94%ILP/TLP Well-Being OutcomesEPSDT Medical Visits77%EPSDT Dental Visits60%Academic Supports58%Provider ECEM Visits66%Placements with SiblingsNo DataPlacements within Legal County20%			
Staff Safety Checks88%Safety Sub-TotalILP/TLP Permanency OutcomesPlacement Stability94%Permanency Sub-TotalILP/TLP Well-Being OutcomesEPSDT Medical Visits77%EPSDT Dental Visits60%Academic Supports58%Provider ECEM Visits66%Placements with SiblingsNo DataPlacements within Legal County20%	Not Eligible		
Safety Sub-TotalImage: Constraint of the state of the stat	100%	6.5	6.50
ILP/TLP Permanency OutcomesPlacement Stability94%Permanency Sub-Total94%ILP/TLP Well-Being OutcomesEPSDT Medical Visits77%EPSDT Dental Visits60%Academic Supports58%Provider ECEM Visits66%Placements with SiblingsNo DataPlacements within Legal County20%	100%	6.5	6.50
Placement Stability94%Permanency Sub-Total94%ILP/TLP Well-Being OutcomesEPSDT Medical Visits77%EPSDT Dental Visits60%Academic Supports58%Provider ECEM Visits66%Placements with SiblingsNo DataPlacements within Legal County20%		13	13.00
Permanency Sub-TotalImage: Constraint of the second se			
ILP/TLP Well-Being OutcomesEPSDT Medical Visits77%EPSDT Dental Visits60%Academic Supports58%Provider ECEM Visits66%Placements with SiblingsNo DataPlacements within Legal County20%	100%	4	4.00
EPSDT Medical Visits77%EPSDT Dental Visits60%Academic Supports58%Provider ECEM Visits66%Placements with SiblingsNo DataPlacements within Legal County20%		4	4.00
EPSDT Dental Visits60%Academic Supports58%Provider ECEM Visits66%Placements with SiblingsNo DataPlacements within Legal County20%			
Academic Supports58%Provider ECEM Visits66%Placements with SiblingsNo DataPlacements within Legal County20%	100%	3.3	3.25
Provider ECEM Visits 66%   Placements with Siblings No Data   Placements within Legal County 20%	100%	3.3	3.25
Placements with Siblings No Data   Placements within Legal County 20%	Not Eligible		1
Placements within Legal County 20%	83%	6.5	5.40
	Not Eligible	Not Scored	Not Scored
Well-Being Sub-Total	Not Eligible	Not Scored	Not Scored
Weil-Deilig Oub-Total		13	11.90
ILP/TLP Specialty Outcomes			
Academic/Career Development 54%	50%	5	2.50
Ind Living Skills Provision 48%	100%	5	5.00
Financial Independence 30%	100%	5	3.35
WTLP/Life Coach 56%	67%	5	5.00

Monitoring & Outcomes: Possible Points = 100

Points Earned = 77.04



Report Quarter: Q2 FY2025

Score Before Incentives Credit	77.04%
Incentives Awarded	00.00 pts
PBP Verification	N/A pts
Total Score	77.04%

Program Census Information:		# Children in Care During Quarter: 2	# Placements During Quarter: 2	# Children in Care On Last Day: 2
ILP/TLP Incentive Credits	Avg Performance All ILP/TLPs (Points)	Provider Performance (%)*	Possible Points (Weight)	Provider Points Earned
No DOC Involvement		67%	5	3.35
Community Connections		50%	4	2.00
Positive Permanency Connections		100%	5	5.00
HS Grad/GED/Prof or Trade Certificate/College		N/A	10/5/5/1	
Part-Time Employment with Medical Benefits		Not Eligible	10	
Living Arrangements at Discharge		Not Eligible	10	
Additional Academic Supports		Not Eligible	2	
Additional IL Skills Provision		100%	5	5.00
Active Agency Accreditation		0%	4	0.00
Staff Clinical Licensure		0%	5	0.00
Incentives Total	7.95			15.35

### Child Protective Services Investigations and Dispositions

0
0
0
0
0
0





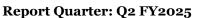
Report Quarter: Q2 FY2025

4050 E Ponce de Leon Avenue, Clarkston, GA 30021 Phone: 404 292-6420 Vendor ID# 71783		Quarterly Scores (Grades)		Current Quarter Score (Grade)
		Q1: 72.63 (C-) Q3: 74.54 (C)	Q2: 72.23 (C-) Q4: (N/A)	72.23% (C-)
	Avg Performance All ILP/TLPs (%)	Provider Performance (%)*	Possible Points (Weight)	Provider Points Earned
OPM Monitoring Reviews				
Annual Comprehensive Reviews	85%	66%	40	26.51
Safety Reviews	93%	60%	10	6.00
Monitoring Sub-Total			50	32.51
ILP/TLP Safety Outcomes				
Incidence of Maltreatment	0.00%	Not Eligible		
Staff Training/Foundations	95%	100%	6.5	6.50
Staff Safety Checks	88%	100%	6.5	6.50
Safety Sub-Total			13	13.00
ILP/TLP Permanency Outcomes				
Placement Stability	94%	Not Eligible		
Permanency Sub-Total			N/A	
ILP/TLP Well-Being Outcomes				
EPSDT Medical Visits	77%	Not Eligible		
EPSDT Dental Visits	60%	Not Eligible		
Academic Supports	58%	Not Eligible		
Provider ECEM Visits	66%	Not Eligible		
Placements with Siblings	No Data	Not Eligible	Not Scored	Not Scored
Placements within Legal County	20%	Not Eligible	Not Scored	Not Scored
Well-Being Sub-Total		_	N/A	
ILP/TLP Specialty Outcomes				
Academic/Career Development	54%	Not Eligible		
Ind Living Skills Provision	48%	Not Eligible		
Financial Independence	30%	<u> </u>		
WTLP/Life Coach	56%	5		
Specialty Sub-Total			N/A	

Monitoring & Outcomes: Possible Points = 63

Points Earned = 45.51





Score Before Incentives Credit	72.23%
Incentives Awarded	00.00 pts
PBP Verification	N/A pts
Total Score	72.23%

Program Census Information:		# Children in Care During Quarter: 0	# Placements During Quarter: 0	# Children in Care On Last Day: 0
ILP/TLP Incentive Credits	Avg Performance All ILP/TLPs (Points)	Provider Performance (%)*	Possible Points (Weight)	Provider Points Earned
No DOC Involvement		Not Eligible	5	
Community Connections		Not Eligible	4	
Positive Permanency Connections		Not Eligible	5	
HS Grad/GED/Prof or Trade Certificate/College		N/A	10/5/5/1	
Part-Time Employment with Medical Benefits		Not Eligible	10	
Living Arrangements at Discharge		Not Eligible	10	
Additional Academic Supports		Not Eligible	2	
Additional IL Skills Provision		Not Eligible	5	
Active Agency Accreditation		0%	4	0.00
Staff Clinical Licensure		0%	5	0.00
Incentives Total	7.95			0.00

### Child Protective Services Investigations and Dispositions

Total Reports:	0
Number Screened In:	0
Number Screened Out:	0
Number Substantiated:	0
Number Unsubstantiated:	0
Number Active CPS Investigations:	0







Report Quarter: Q2 FY2025

6222 Thomaston Road, Macon, GA 31220 Phone: 478-359-6046		Quarterly Scores (Grades)		Current Quarter Score (Grade)
		Q1: 51.67 (F)	Q2: 61.25 (D-)	61.25%
Vendor ID# 170494		Q3: 85.87 (B)	Q4: (N/A)	(D-)
Program Census Information:		# Children in Care During Quarter: 1	# Placements During Quarter: 1	# Children in Care On Last Day: 0
	Avg Performance All ILP/TLPs (%)	Provider Performance (%)*	Possible Points (Weight)	Provider Points Earned
OPM Monitoring Reviews				
Annual Comprehensive Reviews	85%	Not Yet Conducted		
Safety Reviews	93%	100%	10	10.00
Monitoring Sub-Total			10	10.00
ILP/TLP Safety Outcomes				
Incidence of Maltreatment	0.00%	Not Eligible		
Staff Training/Foundations	95%	100%	6.5	6.50
Staff Safety Checks	88%	50%	6.5	3.25
Safety Sub-Total			13	9.75
ILP/TLP Permanency Outcomes				
Placement Stability	94%	100%	4	4.00
Permanency Sub-Total			4	4.00
ILP/TLP Well-Being Outcomes				1
EPSDT Medical Visits	77%	100%	2	2.00
EPSDT Dental Visits	60%	0%	2	0.00
Academic Supports	58%	0%	5	0.00
Provider ECEM Visits	66%	0%	4	0.00
Placements with Siblings	No Data	Not Eligible	Not Scored	Not Scored
Placements within Legal County	20%	Not Eligible	Not Scored	Not Scored
Well-Being Sub-Total		-	13	2.00
ILP/TLP Specialty Outcomes				
Academic/Career Development	54%	0%	5	0.00
Ind Living Skills Provision		100%	5	5.00
Financial Independence	48% 30%	0%	5	0.00
WTLP/Life Coach	56%	0%	5	0.00
Specialty Sub-Total		0%	20	5.00

Monitoring & Outcomes: Possible Points = 60

Points Earned = 30.75





Report Quarter: Q2 FY2025

Score Before Incentives Credit	51.25%
Incentives Awarded	10.00 pts
PBP Verification	N/A pts
Total Score	61.25%

Provider/Program Name: Pride Land Group Home LLC - (5444) - ILP				
Program Census Information:		# Children in Care During Quarter: 1	# Placements During Quarter: 1	# Children in Care On Last Day: 0
ILP/TLP Incentive Credits	Avg Performance All ILP/TLPs (Points)	Provider Performance (%)*	Possible Points (Weight)	Provider Points Earned
No DOC Involvement		0%	5	0.00
Community Connections		Not Eligible	4	
Positive Permanency Connections		Not Eligible	5	
HS Grad/GED/Prof or Trade Certificate/College		N/A	10/5/5/1	
Part-Time Employment with Medical Benefits		100%	10	10.00
Living Arrangements at Discharge		0%	10	0.00
Additional Academic Supports		0%	2	0.00
Additional IL Skills Provision		0%	5	0.00
Active Agency Accreditation		0%	4	0.00
Staff Clinical Licensure		0%	5	0.00
Incentives Total	7.95			10.00
*Performance calculation descriptions can be found in the FY 2019 RBWO PBP Measurements and Standards Guide.				

### Child Protective Services Investigations and Dispositions

Total Reports:	0
Number Screened In:	0
Number Screened Out:	0
Number Substantiated:	0
Number Unsubstantiated:	0
Number Active CPS Investigations:	0





3350 Mount Gilead , Atlanta, GA 30311 Phone: 404-863-7444		Quarterly Scores (Grades)		Current Quarter Score (Grade)	
		Q1: 100.00 (A+)	Q2: 100.00 (A+)	100.00%	
Vendor ID# 95869		Q3: 100.00 (A+)	Q4: (N/A)	(A+)	
Program Census Information:		# Children in Care During Quarter: 0	# Placements During Quarter: 0	# Children in Care On Last Day: 0	
	Avg Performance All ILP/TLPs (%)	Provider Performance (%)*	Possible Points (Weight)	Provider Points Earned	
OPM Monitoring Reviews				1	
Annual Comprehensive Reviews	85%	Not Yet Conducted			
Safety Reviews	93%	Not Yet Conducted			
Monitoring Sub-Total				0.00	
ILP/TLP Safety Outcomes	<u> </u>			1	
Incidence of Maltreatment	0.00%	Not Eligible			
Staff Training/Foundations	95%	100%	6.5	6.50	
Staff Safety Checks	88%	100%	6.5	6.50	
Safety Sub-Total			13	13.00	
ILP/TLP Permanency Outcomes	1 1			1	
Placement Stability	94%	Not Eligible			
Permanency Sub-Total			N/A		
ILP/TLP Well-Being Outcomes	<u> </u>			<u> </u>	
EPSDT Medical Visits	77%	Not Eligible			
EPSDT Dental Visits	60%	Not Eligible			
Academic Supports	58%	Not Eligible			
Provider ECEM Visits	66%	Not Eligible			
Placements with Siblings	No Data	Not Eligible	Not Scored	Not Scored	
Placements within Legal County	20%	Not Eligible	Not Scored	Not Scored	
Well-Being Sub-Total			N/A		
ILP/TLP Specialty Outcomes					
Academic/Career Development	54%	Not Eligible		1	
Ind Living Skills Provision		Not Eligible			
Financial Independence	48%	Not Eligible			
WTLP/Life Coach	56%	Not Eligible			
Specialty Sub-Total			N/A		

\*Performance calculation descriptions can be found in the FY 2019 RBWO PBP Measurements and Standards Guide.

Monitoring & Outcomes: Possible Points = 13

Points Earned = 13.00



Report Quarter: Q2 FY2025

Score Before Incentives Credit	100.00%
Incentives Awarded	00.00 pts
PBP Verification	N/A pts
Total Score	100.00%

## Provider/Program Name: Rosaleana's Community Development Center Inc. - (5270) - ILP

Program Census Information:		# Children in Care During Quarter: 0	# Placements During Quarter: 0	# Children in Care On Last Day: 0
ILP/TLP Incentive Credits	Avg Performance All ILP/TLPs (Points)	Provider Performance (%)*	Possible Points (Weight)	Provider Points Earned
No DOC Involvement		Not Eligible	5	
Community Connections		Not Eligible	4	
Positive Permanency Connections		Not Eligible	5	
HS Grad/GED/Prof or Trade Certificate/College		N/A	10/5/5/1	
Part-Time Employment with Medical Benefits		Not Eligible	10	
Living Arrangements at Discharge		Not Eligible	10	
Additional Academic Supports		Not Eligible	2	
Additional IL Skills Provision		Not Eligible	5	
Active Agency Accreditation		0%	4	0.00
Staff Clinical Licensure		0%	5	0.00
Incentives Total	7.95			0.00

### Child Protective Services Investigations and Dispositions

0
0
0
0
0
0





2016 Atlanta Ave., Brunswick, GA 31520 Phone: 912-2758480		Quarterly Scores (Grades)		Current Quarter Score (Grade)	
		Q1: 96.74 (A)	Q2: 93.06 (A-)	93.06%	
Vendor ID# 163580		Q3: 87.01 (B+)	Q4: (N/A)	(A-) # Children in Care On Last Day: 3	
Program Census Information:		# Children in Care During Quarter: 3	# Placements During Quarter: 3		
	Avg Performance All ILP/TLPs (%)	Provider Performance (%)*	Possible Points (Weight)	Provider Points Earned	
OPM Monitoring Reviews				1	
Annual Comprehensive Reviews	85%	92%	40	36.74	
Safety Reviews	93%	80%	10	8.00	
Monitoring Sub-Tota			50	44.74	
ILP/TLP Safety Outcomes					
Incidence of Maltreatment	0.00%	Not Eligible			
Staff Training/Foundations	95%	88%	6.5	5.72	
Staff Safety Checks	88%	100%	6.5	6.50	
Safety Sub-Tota			13	12.22	
ILP/TLP Permanency Outcomes	<u> </u>			1	
Placement Stability	94%	100%	4	4.00	
Permanency Sub-Total			4	4.00	
ILP/TLP Well-Being Outcomes	<u> </u>			1	
EPSDT Medical Visits	77%	67%	2	1.34	
EPSDT Dental Visits	60%	33%	2	0.66	
Academic Supports	58%	100%	5	5.00	
Provider ECEM Visits	66%	100%	4	4.00	
Placements with Siblings	No Data	Not Eligible	Not Scored	Not Scored	
Placements within Legal County	20%	Not Eligible	Not Scored	Not Scored	
Well-Being Sub-Tota		-	13	11.00	
ILP/TLP Specialty Outcomes					
Academic/Career Development	54%	100%	5	5.00	
Ind Living Skills Provision	48%	100%	5	5.00	
Financial Independence	30%	11%	5	0.55	
WTLP/Life Coach	56%	78%	5	3.90	
Specialty Sub-Tota			20	14.45	

\*Performance calculation descriptions can be found in the FY 2019 RBWO PBP Measurements and Standards Guide.

Monitoring & Outcomes: Possible Points = 100

Points Earned = 86.41



Report Quarter: Q2 FY2025

Score Before Incentives Credit	86.41%
Incentives Awarded	06.65 pts
PBP Verification	N/A pts
Total Score	93.06%

## Provider/Program Name: Safe Harbor Children's Center, Inc. - Hamer House (5398) - TLP

Program Census Information:		# Children in Care During Quarter: 3	# Placements During Quarter: 3	# Children in Care On Last Day: 3
ILP/TLP Incentive Credits	Avg Performance All ILP/TLPs (Points)	Provider Performance (%)*	Possible Points (Weight)	Provider Points Earned
No DOC Involvement		100%	5	5.00
Community Connections		0%	4	0.00
Positive Permanency Connections		0%	5	0.00
HS Grad/GED/Prof or Trade Certificate/College		N/A	10/5/5/1	
Part-Time Employment with Medical Benefits		Not Eligible	10	
Living Arrangements at Discharge		Not Eligible	10	
Additional Academic Supports		0%	2	0.00
Additional IL Skills Provision		33%	5	1.65
Active Agency Accreditation		0%	4	0.00
Staff Clinical Licensure		0%	5	0.00
Incentives Total	7.95			6.65

### Child Protective Services Investigations and Dispositions

Total Reports:	0
Number Screened In:	0
Number Screened Out:	0
Number Substantiated:	0
Number Unsubstantiated:	0
Number Active CPS Investigations:	0





# Performance-Based Placement Measures RBWO Provider GA+SCORECARD - ILP/TLP

## Report Quarter: Q2 FY2025

2111 Windcliff Dr, Marietta, GA 30067	,	Quarterly Sco	ores (Grades)	Current Quarter Score (Grade)
Phone: 404-327-5820		Q1: 99.18 (A+)	Q2: 101.18 (A+)	101.18%
Vendor ID# 63445		Q3: 100.68 (A+)	Q4: (N/A)	(A+)
Program Census Information:		# Children in Care During Quarter: 4	# Placements During Quarter: 4	# Children in Care On Last Day: 3
	Avg Performance All ILP/TLPs (%)	Provider Performance (%)*	Possible Points (Weight)	Provider Points Earned
OPM Monitoring Reviews				
Annual Comprehensive Reviews	85%	94%	40	37.68
Safety Reviews	93%	80%	10	8.00
Monitoring Sub-Total			50	45.68
ILP/TLP Safety Outcomes	· · · · · · · · · · · · · · · · · · ·			
Incidence of Maltreatment	0.00%	Not Eligible		
Staff Training/Foundations	95%	100%	6.5	6.50
Staff Safety Checks	88%	100%	6.5	6.50
Safety Sub-Total			13	13.00
ILP/TLP Permanency Outcomes	· · · · · · · · · · · · · · · · · · ·			
Placement Stability	94%	100%	4	4.00
Permanency Sub-Total			4	4.00
ILP/TLP Well-Being Outcomes				1
EPSDT Medical Visits	77%	100%	3.3	3.25
EPSDT Dental Visits	60%	100%	3.3	3.25
Academic Supports	58%	Not Eligible		
Provider ECEM Visits	66%	100%	6.5	6.50
Placements with Siblings	No Data	0%	Not Scored	Not Scorec
Placements within Legal County	20%	Not Eligible	Not Scored	Not Scorec
Well-Being Sub-Total			13	13.00
ILP/TLP Specialty Outcomes				<u>I</u>
Academic/Career Development	54%	100%	5	5.00
Ind Living Skills Provision	48%	80%	5	4.00
Financial Independence	30%	30%	5	1.50
WTLP/Life Coach	56%	100%	5	5.00
Specialty Sub-Total			20	15.50

Monitoring & Outcomes: Possible Points = 100

Points Earned = 91.18



Report Quarter: Q2 FY2025

Score Before Incentives Credit	91.18%
Incentives Awarded	10.00 pts
PBP Verification	N/A pts
Total Score	101.18%

# Provider/Program Name: United Methodist Children Home of the North GA Conference - DBA Wellroot Family Services - ILP (4428) - ILP

Program Census Information:		# Children in Care During Quarter: 4	# Placements During Quarter: 4	# Children in Care On Last Day: 3
ILP/TLP Incentive Credits	Avg Performance All ILP/TLPs (Points)	Provider Performance (%)*	Possible Points (Weight)	Provider Points Earned
No DOC Involvement		100%	5	5.00
Community Connections		0%	4	0.00
Positive Permanency Connections		33%	5	1.65
HS Grad/GED/Prof or Trade Certificate/College		N/A	10/5/5/1	3.00
Part-Time Employment with Medical Benefits		0%	10	0.00
Living Arrangements at Discharge		0%	10	0.00
Additional Academic Supports		Not Eligible	2	
Additional IL Skills Provision		0%	5	0.00
Active Agency Accreditation		50%	4	2.00
Staff Clinical Licensure		0%	5	0.00
Incentives Total	7.95			11.65
*Performance calculation descriptions can be found in the FY 2019 RBWO PBP Measurements and Standards Guide.				

### Child Protective Services Investigations and Dispositions

Total Reports:	0
Number Screened In:	0
Number Screened Out:	0
Number Substantiated:	0
Number Unsubstantiated:	0
Number Active CPS Investigations:	0







# Performance-Based Placement Measures RBWO Provider GA+SCORECARD - ILP/TLP

## Report Quarter: Q2 FY2025

750 Eastlake Drive, Decatur, GA 30030 Phone: 404-327-5820		Quarterly Scores (Grades)		Current Quarter Score (Grade)
		Q1: 100.70 (A+)	Q2: 94.30 (A)	94.30%
Vendor ID# 35627		Q3: 95.70 (A)	Q4: (N/A)	(A)
Program Census Information:		# Children in Care During Quarter: 13	# Placements During Quarter: 13	# Children in Care On Last Day: 9
	Avg Performance All ILP/TLPs (%)	Provider Performance (%)*	Possible Points (Weight)	Provider Points Earned
OPM Monitoring Reviews				
Annual Comprehensive Reviews	85%	97%	40	38.72
Safety Reviews	93%	78%	10	7.83
Monitoring Sub-Total			50	46.55
ILP/TLP Safety Outcomes				
Incidence of Maltreatment	0.00%	No Substantiated Reports	3	3.00
Staff Training/Foundations	95%	100%	5	5.00
Staff Safety Checks	88%	95%	5	4.75
Safety Sub-Total			13	12.75
ILP/TLP Permanency Outcomes				
Placement Stability	94%	85%	4	3.40
Permanency Sub-Total			4	3.40
ILP/TLP Well-Being Outcomes				
EPSDT Medical Visits	77%	78%	2	1.56
EPSDT Dental Visits	60%	33%	2	0.66
Academic Supports	58%	50%	5	2.50
Provider ECEM Visits	66%	77%	4	3.08
Placements with Siblings	No Data	0%	Not Scored	Not Scored
Placements within Legal County	20%	0%	Not Scored	Not Scored
Well-Being Sub-Total			13	7.80
ILP/TLP Specialty Outcomes				
Academic/Career Development	54%	95%	5	4.75
Ind Living Skills Provision	48%	62%	5	3.10
Financial Independence	30%	38%	5	1.90
WTLP/Life Coach	56%	81%	5	4.05
Specialty Sub-Total			20	13.8



Report Quarter: Q2 FY2025

Score Before Incentives Credit	84.30%
Incentives Awarded	10.00 pts
PBP Verification	N/A pts
Total Score	94.30%

# Provider/Program Name: United Methodist Children Home of the North GA Conference - DBA Wellroot Family Services - TLP (849) - TLP

Program Census Information:		# Children in Care During Quarter: 13	# Placements During Quarter: 13	# Children in Care On Last Day: 9
ILP/TLP Incentive Credits	Avg Performance All ILP/TLPs (Points)	Provider Performance (%)*	Possible Points (Weight)	Provider Points Earned
No DOC Involvement		95%	5	4.75
Community Connections		0%	4	0.00
Positive Permanency Connections		43%	5	2.15
HS Grad/GED/Prof or Trade Certificate/College		N/A	10/5/5/1	6.00
Part-Time Employment with Medical Benefits		25%	10	2.50
Living Arrangements at Discharge		0%	10	0.00
Additional Academic Supports		0%	2	0.00
Additional IL Skills Provision		10%	5	0.50
Active Agency Accreditation		50%	4	2.00
Staff Clinical Licensure		0%	5	0.00
Incentives Total	7.95			17.90
*Performance calculation descriptions can be found in the FY 2019 RBWO PBP Measurements and Standards Guide.				

### Child Protective Services Investigations and Dispositions

Total Reports:	0
Number Screened In:	0
Number Screened Out:	0
Number Substantiated:	0
Number Unsubstantiated:	0
Number Active CPS Investigations:	0







Performance-Based Placement Measures RBWO Provider GA+SCORECARD - ILP/TLP

# Report Quarter: Q2 FY2025

2609 Charlestown Dr, College Park, GA 30337 Phone: 470-236-9377		Quarterly Scores (Grades)		Current Quarter Score (Grade)
		Q1: 78.51 (C+)	Q2: 84.71 (B)	84.71%
Vendor ID# 153020		Q3: 89.23 (B+)	Q4: (N/A)	(B)
Program Census Information:	i	# Children in Care During Quarter: 11	# Placements During Quarter: 11	# Children in Care On Last Day: 11
	Avg Performance All ILP/TLPs (%)	Provider Performance (%)*	Possible Points (Weight)	Provider Points Earned
OPM Monitoring Reviews				
Annual Comprehensive Reviews	85%	88%	40	35.28
Safety Reviews	93%	97%	10	9.67
Monitoring Sub-Total			50	44.95
ILP/TLP Safety Outcomes	II			
Incidence of Maltreatment	0.00%	Not Eligible		
Staff Training/Foundations	95%	100%	6.5	6.50
Staff Safety Checks	88%	100%	6.5	6.50
Safety Sub-Total			13	13.00
ILP/TLP Permanency Outcomes	<u> </u>			
Placement Stability	94%	100%	4	4.00
Permanency Sub-Total			4	4.00
ILP/TLP Well-Being Outcomes	<u> </u>			
EPSDT Medical Visits	77%	82%	2	1.64
EPSDT Dental Visits	60%	45%	2	0.90
Academic Supports	58%	27%	5	1.35
Provider ECEM Visits	66%	73%	4	2.92
Placements with Siblings	No Data	0%	Not Scored	Not Scorec
Placements within Legal County	20%	67%	Not Scored	Not Scorec
Well-Being Sub-Total			13	6.81
ILP/TLP Specialty Outcomes				
Academic/Career Development	54%	17%	5	0.85
Ind Living Skills Provision	48%	70%	5	3.50
Financial Independence	48%	13%	5	0.65
WTLP/Life Coach	56%	68%	5	3.40
Specialty Sub-Total			20	8.40

Monitoring & Outcomes: Possible Points = 100

Points Earned = 77.16



Report Quarter: Q2 FY2025

Score Before Incentives Credit	77.16%
Incentives Awarded	07.55 pts
PBP Verification	N/A pts
Total Score	84.71%

# Provider/Program Name: Youth Empowerment Success Services - College Park (5259) - ILP

Program Census Information:		# Children in Care During Quarter: 11	# Placements During Quarter: 11	# Children in Care On Last Day: 11
ILP/TLP Incentive Credits	Avg Performance All ILP/TLPs (Points)	Provider Performance (%)*	Possible Points (Weight)	Provider Points Earned
No DOC Involvement		34%	5	1.70
Community Connections		0%	4	0.00
Positive Permanency Connections		64%	5	3.20
HS Grad/GED/Prof or Trade Certificate/College		N/A	10/5/5/1	2.00
Part-Time Employment with Medical Benefits		Not Eligible	10	
Living Arrangements at Discharge		Not Eligible	10	
Additional Academic Supports		0%	2	0.00
Additional IL Skills Provision		13%	5	0.65
Active Agency Accreditation		0%	4	0.00
Staff Clinical Licensure		0%	5	0.00
Incentives Total	7.95			7.55
*Performance calculation descriptions can be found in the FY 2019 RBWO PBP Measurements and Standards Guide.				

### **Child Protective Services Investigations and Dispositions**

Total Reports:	0
Number Screened In:	0
Number Screened Out:	0
Number Substantiated:	0
Number Unsubstantiated:	0
Number Active CPS Investigations:	0







# Performance-Based Placement Measures RBWO Provider GA+SCORECARD - ILP/TLP

## Report Quarter: Q2 FY2025

1420 S. Hairston Rd, Stone Mountain, GA 30088 Phone: 470-236-9377		Quarterly Scores (Grades)		Current Quarter Score (Grade)	
		Q1: 80.58 (B-)	Q2: 77.87 (C+)	77.87%	
Vendor ID# 153019		Q3: 92.98 (A-)	Q4: (N/A)	(C+)	
Program Census Information:	i	# Children in Care During Quarter: 9	# Placements During Quarter: 9	# Children in Care On Last Day: 9	
	Avg Performance All ILP/TLPs (%)	Provider Performance (%)*	Possible Points (Weight)	Provider Points Earned	
OPM Monitoring Reviews					
Annual Comprehensive Reviews	85%	85%	40	33.87	
Safety Reviews	93%	97%	10	9.67	
Monitoring Sub-Total			50	43.54	
ILP/TLP Safety Outcomes	II				
Incidence of Maltreatment	0.00%	Not Eligible			
Staff Training/Foundations	95%	100%	6.5	6.50	
Staff Safety Checks	88%	100%	6.5	6.50	
Safety Sub-Total			13	13.00	
ILP/TLP Permanency Outcomes	<u> </u>				
Placement Stability	94%	100%	4	4.00	
Permanency Sub-Total			4	4.00	
ILP/TLP Well-Being Outcomes	<u> </u>				
EPSDT Medical Visits	77%	56%	3.3	1.82	
EPSDT Dental Visits	60%	44%	3.3	1.43	
Academic Supports	58%	Not Eligible		<u> </u>	
Provider ECEM Visits	66%	52%	6.5	3.38	
Placements with Siblings	No Data	Not Eligible	Not Scored	Not Scored	
Placements within Legal County	20%	Not Eligible	Not Scored	Not Scored	
Well-Being Sub-Total			13	6.63	
ILP/TLP Specialty Outcomes					
Academic/Career Development	54%	22%	5	1.10	
Ind Living Skills Provision	48%	44%	5	2.20	
Financial Independence	48% 30%	0%	5	0.00	
WTLP/Life Coach	56%	48%	5	2.40	
Specialty Sub-Total			20	5.70	

Monitoring & Outcomes: Possible Points = 100

Points Earned = 72.87



Report Quarter: Q2 FY2025

Score Before Incentives Credit	72.87%
Incentives Awarded	05.00 pts
PBP Verification	N/A pts
Total Score	77.87%

# Provider/Program Name: Youth Empowerment Success Services - Dekalb Site 1 (5258) - ILP

Program Census Information:		# Children in Care During Quarter: 9	# Placements During Quarter: 9	# Children in Care On Last Day: 9
ILP/TLP Incentive Credits	Avg Performance All ILP/TLPs (Points)	Provider Performance (%)*	Possible Points (Weight)	Provider Points Earned
No DOC Involvement		0%	5	0.00
Community Connections		0%	4	0.00
Positive Permanency Connections		100%	5	5.00
HS Grad/GED/Prof or Trade Certificate/College		N/A	10/5/5/1	
Part-Time Employment with Medical Benefits		Not Eligible	10	
Living Arrangements at Discharge		Not Eligible	10	
Additional Academic Supports		Not Eligible	2	
Additional IL Skills Provision		0%	5	0.00
Active Agency Accreditation		0%	4	0.00
Staff Clinical Licensure		0%	5	0.00
Incentives Total	7.95			5.00
*Performance calculation descriptions can be found in the FY 2019 RBWO PBP Measurements and Standards Guide.				

### **Child Protective Services Investigations and Dispositions**

Total Reports:	0
Number Screened In:	0
Number Screened Out:	0
Number Substantiated:	0
Number Unsubstantiated:	0
Number Active CPS Investigations:	0







# Performance-Based Placement Measures RBWO Provider GA+SCORECARD - ILP/TLP

# Report Quarter: Q2 FY2025

100 Chase Lake Dr., Jonesboro, GA 30236 Phone: 470-236-9377		Quarterly Scores (Grades)		Current Quarter Score (Grade)
		Q1: 100.00 (A+)	Q2: 100.00 (A+)	100.00%
Vendor ID# 162440		Q3: (N/A)	Q4: (N/A)	(A+)
Program Census Information:	i	# Children in Care During Quarter: 0	# Placements During Quarter: 0	# Children in Care On Last Day: 0
	Avg Performance All ILP/TLPs (%)	Provider Performance (%)*	Possible Points (Weight)	Provider Points Earned
OPM Monitoring Reviews				
Annual Comprehensive Reviews	85%	Not Yet Conducted		
Safety Reviews	93%	100%	10	10.00
Monitoring Sub-Total			10	10.00
ILP/TLP Safety Outcomes	II			
Incidence of Maltreatment	0.00%	Not Eligible		
Staff Training/Foundations	95%	100%	6.5	6.50
Staff Safety Checks	88%	100%	6.5	6.50
Safety Sub-Total			13	13.00
ILP/TLP Permanency Outcomes	II	I		
Placement Stability	94%	Not Eligible		
Permanency Sub-Total			N/A	
ILP/TLP Well-Being Outcomes	<u> </u>	I		
EPSDT Medical Visits	77%	Not Eligible		
EPSDT Dental Visits	60%	Not Eligible		
Academic Supports	58%	Not Eligible		
Provider ECEM Visits	66%	Not Eligible		-
Placements with Siblings	No Data	Not Eligible	Not Scored	Not Scorec
Placements within Legal County	20%	Not Eligible	Not Scored	Not Scorec
Well-Being Sub-Total			N/A	
ILP/TLP Specialty Outcomes				
Academic/Career Development	54%	Not Eligible		
Ind Living Skills Provision		Not Eligible		
Financial Independence	48% 30%	Not Eligible		
WTLP/Life Coach	56%	Not Eligible		
Specialty Sub-Total			N/A	

Monitoring & Outcomes: Possible Points = 23

Points Earned = 23.00



Report Quarter: Q2 FY2025

Score Before Incentives Credit	100.00%
Incentives Awarded	00.00 pts
PBP Verification	N/A pts
Total Score	100.00%

# Provider/Program Name: Youth Empowerment Success Services - Jonesboro Site 2 (5391) - ILP

Program Census Information:		# Children in Care During Quarter: 0	# Placements During Quarter: 0	# Children in Care On Last Day: 0
ILP/TLP Incentive Credits	Avg Performance All ILP/TLPs (Points)	Provider Performance (%)*	Possible Points (Weight)	Provider Points Earned
No DOC Involvement		Not Eligible	5	
Community Connections		Not Eligible	4	
Positive Permanency Connections		Not Eligible	5	
HS Grad/GED/Prof or Trade Certificate/College		N/A	10/5/5/1	
Part-Time Employment with Medical Benefits		Not Eligible	10	
Living Arrangements at Discharge		Not Eligible	10	
Additional Academic Supports		Not Eligible	2	
Additional IL Skills Provision		Not Eligible	5	
Active Agency Accreditation		0%	4	0.00
Staff Clinical Licensure		0%	5	0.00
Incentives Total	7.95			0.00
*Performance calculation descriptions can be found in the FY 2019 RBWO PBP Measurements and Standards Guide.				

### **Child Protective Services Investigations and Dispositions**

Total Reports:	0
Number Screened In:	0
Number Screened Out:	0
Number Substantiated:	0
Number Unsubstantiated:	0
Number Active CPS Investigations:	0







Report Quarter: Q2 FY2025

7700 Veterans Parkway, Columbus, GA 31907 Phone: 706-940-0370		Quarterly Scores (Grades)		Current Quarter Score (Grade)	
		Q1: 78.30 (C+)	Q2: 86.47 (B)	86.47%	
Vendor ID# 144023		Q3: 86.47 (B)	Q4: (N/A)	(B)	
Program Census Information:		# Children in Care During Quarter: 0	# Placements During Quarter: 0	# Children in Care On Last Day: 0	
	Avg Performance All ILP/TLPs (%)	Provider Performance (%)*	Possible Points (Weight)	Provider Points Earned	
OPM Monitoring Reviews				·	
Annual Comprehensive Reviews	85%	82%	40	32.83	
Safety Reviews	93%	Not Yet Conducted			
Monitoring Sub-Total			40	32.83	
ILP/TLP Safety Outcomes					
Incidence of Maltreatment	0.00%	Not Eligible			
Staff Training/Foundations	95%	100%	6.5	6.50	
Staff Safety Checks	88%	100%	6.5	6.50	
Safety Sub-Total			13	13.00	
ILP/TLP Permanency Outcomes	· · · · · · · · · · · · · · · · · · ·				
Placement Stability	94%	Not Eligible			
Permanency Sub-Total			N/A		
ILP/TLP Well-Being Outcomes				1	
EPSDT Medical Visits	77%	Not Eligible			
EPSDT Dental Visits	60%	Not Eligible			
Academic Supports	58%	Not Eligible			
Provider ECEM Visits	66%	Not Eligible			
Placements with Siblings	No Data	Not Eligible	Not Scored	Not Scored	
Placements within Legal County	20%	Not Eligible	Not Scored	Not Scored	
Well-Being Sub-Total			N/A		
ILP/TLP Specialty Outcomes				1	
Academic/Career Development	54%	Not Eligible			
Ind Living Skills Provision	48%	Not Eligible			
Financial Independence	30%	Not Eligible			
WTLP/Life Coach	56%	Not Eligible			
Specialty Sub-Total			N/A		

Monitoring & Outcomes: Possible Points = 53



Report Quarter: Q2 FY2025

Score Before Incentives Credit	86.47%
Incentives Awarded	00.00 pts
PBP Verification	N/A pts
Total Score	86.47%

Program Census Information:		# Children in Care During Quarter: 0	# Placements During Quarter: 0	# Children in Care On Last Day: 0
ILP/TLP Incentive Credits	Avg Performance All ILP/TLPs (Points)	Provider Performance (%)*	Possible Points (Weight)	Provider Points Earned
No DOC Involvement		Not Eligible	5	
Community Connections		Not Eligible	4	
Positive Permanency Connections		Not Eligible	5	
HS Grad/GED/Prof or Trade Certificate/College		N/A	10/5/5/1	
Part-Time Employment with Medical Benefits		Not Eligible	10	
Living Arrangements at Discharge		Not Eligible	10	
Additional Academic Supports		Not Eligible	2	
Additional IL Skills Provision		Not Eligible	5	
Active Agency Accreditation		0%	4	0.0
Staff Clinical Licensure		0%	5	0.0
Incentives Total	7.95			0.0

### Child Protective Services Investigations and Dispositions

Total Reports:	0
Number Screened In:	0
Number Screened Out:	0
Number Substantiated:	0
Number Unsubstantiated:	0
Number Active CPS Investigations:	0

