



Report Quarter: Q3 FY2025

127 Gulley Trail, Toccoa, GA 30577 Phone: 706-297-7541 Vendor ID# 159953		Quarterly Scores (Grades)		Current Quarter Score (Grade)	
		Q1: 60.29 (D-)	Q2: 70.89 (C-)	70.09%	
		Q3: 70.09 (C-)	Q4: (N/A)	(C-)	
Program Census Information:		# Children in Care During Quarter: 21	# Placements During Quarter: 21	# Children in Care On Last Day: 20	
	Avg Performance All ILP/TLPs (%)	Provider Performance (%)*	Possible Points (Weight)	Provider Points Earned	
OPM Monitoring Reviews				•	
Annual Comprehensive Reviews	84%	79%	40	31.44	
Safety Reviews	93%	73%	10	7.33	
Monitoring Sub-Total			50	38.77	
ILP/TLP Safety Outcomes	II			1	
Incidence of Maltreatment	0.00%	No Substantiated Reports	3	3.00	
Staff Training/Foundations	92%	91%	5	4.55	
Staff Safety Checks	87%	55%	5	2.75	
Safety Sub-Total			13	10.30	
ILP/TLP Permanency Outcomes					
Placement Stability	94%	100%	4	4.00	
Permanency Sub-Total			4	4.00	
ILP/TLP Well-Being Outcomes					
EPSDT Medical Visits	77%	100%	2	2.00	
EPSDT Dental Visits	64%	71%	2	1.42	
Academic Supports	66%	0%	5	0.00	
Provider ECEM Visits	73%	90%	4	3.60	
Placements with Siblings	No Data	0%	Not Scored	Not Scored	
Placements within Legal County	21%	0%	Not Scored	Not Scored	
Well-Being Sub-Total			13	7.02	
ILP/TLP Specialty Outcomes					
Academic/Career Development	52%	0%	5	0.00	
Ind Living Skills Provision	55%	0%	5	0.00	
Financial Independence	27%	0%	5	0.00	
WTLP/Life Coach	66%	0%	5	0.00	
Specialty Sub-Total			20	0.00	

Monitoring & Outcomes: Possible Points = 100

Points Earned = 60.09



Report Quarter: Q3 FY2025

Score Before Incentives Credit	60.09%
Incentives Awarded	10.00 pts
PBP Verification	N/A pts
Total Score	70.09%

Provider/Program Name: Atlanta Children's Foundation dba THE Village - (53	5344) - TLP	
--	-------------	--

Program Census Information:		# Children in Care During Quarter: 21	# Placements During Quarter: 21	# Children in Care On Last Day: 20
ILP/TLP Incentive Credits	Avg Performance All ILP/TLPs (Points)	Provider Performance (%)*	Possible Points (Weight)	Provider Points Earned
No DOC Involvement		0%	5	0.00
Community Connections		0%	4	0.00
Positive Permanency Connections		29%	5	1.45
HS Grad/GED/Prof or Trade Certificate/College		N/A	10/5/5/1	
Part-Time Employment with Medical Benefits		0%	10	0.00
Living Arrangements at Discharge		100%	10	10.00
Additional Academic Supports		0%	2	0.00
Additional IL Skills Provision		0%	5	0.00
Active Agency Accreditation		0%	4	0.00
Staff Clinical Licensure		20%	5	1.00
Incentives Tota	9.20			12.45

renormance iescriptions (

### Child Protective Services Investigations and Dispositions

Total Reports:	0
Number Screened In:	0
Number Screened Out:	0
Number Substantiated:	0
Number Unsubstantiated:	0
Number Active CPS Investigations:	0







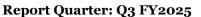
Report Quarter: Q3 FY2025

1830 Water Place, Smyrna, GA 30080 Phone: 706-409-1896 Vendor ID# 161827		Quarterly Scores (Grades)		Current Quarter Score (Grade)
		Q1: 94.96 (A)	Q2: 89.83 (B+)	90.54% (A-)
		Q3: 90.54 (A-)	Q4: (N/A)	
Program Census Information:		# Children in Care During Quarter: 9	# Placements During Quarter: 9	# Children in Care On Last Day: 8
	Avg Performance All ILP/TLPs (%)	Provider Performance (%)*	Possible Points (Weight)	Provider Points Earned
OPM Monitoring Reviews				•
Annual Comprehensive Reviews	84%	97%	40	38.99
Safety Reviews	93%	95%	10	9.50
Monitoring Sub-Total			50	48.49
ILP/TLP Safety Outcomes				
Incidence of Maltreatment	0.00%	Not Eligible		
Staff Training/Foundations	92%	100%	6.5	6.50
Staff Safety Checks	87%	100%	6.5	6.50
Safety Sub-Total			13	13.00
ILP/TLP Permanency Outcomes				1
Placement Stability	94%	100%	4	4.00
Permanency Sub-Total			4	4.00
ILP/TLP Well-Being Outcomes				1
EPSDT Medical Visits	77%	71%	2	1.42
EPSDT Dental Visits	64%	14%	2	0.28
Academic Supports	66%	0%	5	0.00
Provider ECEM Visits	73%	65%	4	2.60
Placements with Siblings	No Data	0%	Not Scored	Not Scored
Placements within Legal County	21%	0%	Not Scored	Not Scored
Well-Being Sub-Total			13	4.30
ILP/TLP Specialty Outcomes				
Academic/Career Development	52%	40%	5	2.00
Ind Living Skills Provision	55%	100%	5	5.00
Financial Independence	27%	10%	5	0.50
WTLP/Life Coach	66%		5	3.25
Specialty Sub-Total			20	10.75

Monitoring & Outcomes: Possible Points = 100

Points Earned = 80.54





Score Before Incentives Credit	80.54%
Incentives Awarded	10.00 pts
PBP Verification	N/A pts
Total Score	90.54%

Program Census Information:		# Children in Care During Quarter: 9	# Placements During Quarter: 9	# Children in Care On Last Day: 8
ILP/TLP Incentive Credits	Avg Performance All ILP/TLPs (Points)	Provider Performance (%)*	Possible Points (Weight)	Provider Points Earned
No DOC Involvement		65%	5	3.25
Community Connections		0%	4	0.00
Positive Permanency Connections		0%	5	0.00
HS Grad/GED/Prof or Trade Certificate/College		N/A	10/5/5/1	
Part-Time Employment with Medical Benefits		100%	10	10.00
Living Arrangements at Discharge		100%	10	10.00
Additional Academic Supports		0%	2	0.00
Additional IL Skills Provision		0%	5	0.00
Active Agency Accreditation		0%	4	0.00
Staff Clinical Licensure		0%	5	0.00
Incentives Total	9.20			23.25

### Child Protective Services Investigations and Dispositions

Total Reports:	0
Number Screened In:	0
Number Screened Out:	0
Number Substantiated:	0
Number Unsubstantiated:	0
Number Active CPS Investigations:	0





**Report Quarter: Q3 FY2025** 

119 B 12th St, Cumming, GA 30041 Phone: 7708871220 Vendor ID# 180704		Quarterly Scores (Grades)		Current Quarter Score (Grade)
		Q1: 50.83 (F)	Q2: 69.02 (D+)	84.42%
		Q3: 84.42 (B)	Q4: (N/A)	(B)
Program Census Information:		# Children in Care During Quarter: 0	# Placements During Quarter: 0	# Children in Care On Last Day: 0
	Avg Performance All ILP/TLPs (%)	Provider Performance (%)*	Possible Points (Weight)	Provider Points Earned
OPM Monitoring Reviews				
Annual Comprehensive Reviews	84%	77%	40	30.93
Safety Reviews	93%	93%	10	9.25
Monitoring Sub-Total			50	40.18
ILP/TLP Safety Outcomes		I		
Incidence of Maltreatment	0.00%	Not Eligible		
Staff Training/Foundations	92%	100%	6.5	6.50
Staff Safety Checks	87%	100%	6.5	6.50
Safety Sub-Total			13	13.00
ILP/TLP Permanency Outcomes		I		
Placement Stability	94%	Not Eligible		
Permanency Sub-Total			N/A	
ILP/TLP Well-Being Outcomes				1
EPSDT Medical Visits	77%	Not Eligible		
EPSDT Dental Visits	64%	Not Eligible		
Academic Supports	66%	Not Eligible		
Provider ECEM Visits	73%	Not Eligible		
Placements with Siblings	No Data	Not Eligible	Not Scored	Not Scored
Placements within Legal County	21%	Not Eligible	Not Scored	Not Scored
Well-Being Sub-Total			N/A	
ILP/TLP Specialty Outcomes				
Academic/Career Development	52%	Not Eligible		I
Ind Living Skills Provision	55%	Not Eligible		
Financial Independence	27%	Not Eligible		
WTLP/Life Coach	66%	Not Eligible		
Specialty Sub-Total		Ű	N/A	

Monitoring & Outcomes: Possible Points = 63

Points Earned = 53.18



Report Quarter: Q3 FY2025

Score Before Incentives Credit	84.42%
Incentives Awarded	00.00 pts
PBP Verification	N/A pts
Total Score	84.42%

Program Census Information:		# Children in Care During Quarter: 0	# Placements During Quarter: 0	# Children in Care On Last Day: 0
ILP/TLP Incentive Credits	Avg Performance All ILP/TLPs (Points)	Provider Performance (%)*	Possible Points (Weight)	Provider Points Earned
No DOC Involvement		Not Eligible	5	
Community Connections		Not Eligible	4	
Positive Permanency Connections		Not Eligible	5	
HS Grad/GED/Prof or Trade Certificate/College		N/A	10/5/5/1	
Part-Time Employment with Medical Benefits		Not Eligible	10	
Living Arrangements at Discharge		Not Eligible	10	
Additional Academic Supports		Not Eligible	2	
Additional IL Skills Provision		Not Eligible	5	
Active Agency Accreditation		0%	4	0.00
Staff Clinical Licensure		0%	5	0.00
Incentives Total	9.20			0.00

### Child Protective Services Investigations and Dispositions

Number Screened In:0Number Screened Out:0Number Substantiated:0Number Unsubstantiated:0Number Active CPS Investigations:0	Total Reports:	0
Number Substantiated:   0     Number Unsubstantiated:   0	Number Screened In:	0
Number Unsubstantiated: 0	Number Screened Out:	0
	Number Substantiated:	0
Number Active CPS Investigations: 0	Number Unsubstantiated:	0
	Number Active CPS Investigations:	0





Report Quarter: Q3 FY2025

201 Oakland St., Cumming, GA 30040	)	Quarterly Scores (Grades)     Q1: (N/A)   Q2: (N/A)		Quarterly Scores (Grades)		Current Quarter Score (Grade)
Phone: 770-887-1220				50.00%		
Vendor ID# 184751		Q3: 50.00 (F)	Q4: (N/A)	(F)		
Program Census Information:		# Children in Care During Quarter: 0	# Placements During Quarter: 0	# Children in Care On Last Day: 0		
	Avg Performance All ILP/TLPs (%)	Provider Performance (%)*	Possible Points (Weight)	Provider Points Earned		
OPM Monitoring Reviews						
Annual Comprehensive Reviews	84%	Not Yet Conducted				
Safety Reviews	93%	Not Yet Conducted				
Monitoring Sub-Total				0.00		
ILP/TLP Safety Outcomes						
Incidence of Maltreatment	0.00%	Not Eligible				
Staff Training/Foundations	92%	0%	6.5	0.00		
Staff Safety Checks	87%	100%	6.5	6.50		
Safety Sub-Total			13	6.50		
ILP/TLP Permanency Outcomes						
Placement Stability	94%	Not Eligible				
Permanency Sub-Total			N/A			
ILP/TLP Well-Being Outcomes						
EPSDT Medical Visits	77%	Not Eligible				
EPSDT Dental Visits	64%	Not Eligible				
Academic Supports	66%	Not Eligible				
Provider ECEM Visits	73%	Not Eligible				
Placements with Siblings	No Data	Not Eligible	Not Scored	Not Scored		
Placements within Legal County	21%	Not Eligible	Not Scored	Not Scored		
Well-Being Sub-Total			N/A			
ILP/TLP Specialty Outcomes						
Academic/Career Development	52%	Not Eligible				
Ind Living Skills Provision						
Financial Independence	55% 27%					
WTLP/Life Coach	66%	<u> </u>				
Specialty Sub-Total			N/A			

Monitoring & Outcomes: Possible Points = 13

Points Earned = 06.50



Report Quarter: Q3 FY2025

Score Before Incentives Credit	50.00%
Incentives Awarded	00.00 pts
PBP Verification	N/A pts
Total Score	50.00%

Program Census Information:		# Children in Care During Quarter: 0	# Placements During Quarter: 0	# Children in Care On Last Day: 0
LP/TLP Incentive Credits	Avg Performance All ILP/TLPs (Points)	Provider Performance (%)*	Possible Points (Weight)	Provider Points Earned
No DOC Involvement		Not Eligible	5	
Community Connections		Not Eligible	4	
Positive Permanency Connections		Not Eligible	5	
HS Grad/GED/Prof or Trade Certificate/College		N/A	10/5/5/1	
Part-Time Employment with Medical Benefits		Not Eligible	10	
Living Arrangements at Discharge		Not Eligible	10	
Additional Academic Supports		Not Eligible	2	
Additional IL Skills Provision		Not Eligible	5	
Active Agency Accreditation		0%	4	0.00
Staff Clinical Licensure		0%	5	0.00
Incentives Total	9.20			0.00

### Child Protective Services Investigations and Dispositions

Total Reports:	0
Number Screened In:	0
Number Screened Out:	0
Number Substantiated:	0
Number Unsubstantiated:	0
Number Active CPS Investigations:	0







Report Quarter: Q3 FY2025

1867 Myrtle Drive SW, Atlanta, GA 30	Atlanta, GA 30311 Quarterly Scores (Grades)		Current Quarter Score (Grade)	
Phone: 404-691-5187		Q1: 81.38 (B-) Q2: 81.38 (B-)		69.12%
Vendor ID# 109513		Q3: 69.12 (D+)	Q4: (N/A)	(D+)
Program Census Information:		# Children in Care During Quarter: 0	# Placements During Quarter: 0	# Children in Care On Last Day: 0
	Avg Performance All ILP/TLPs (%)	Provider Performance (%)*	Possible Points (Weight)	Provider Points Earned
OPM Monitoring Reviews				
Annual Comprehensive Reviews	84%	75%	40	30.13
Safety Reviews	93%	Not Yet Conducted		
Monitoring Sub-Total			40	30.13
ILP/TLP Safety Outcomes				
Incidence of Maltreatment	0.00%	Not Eligible		
Staff Training/Foundations	92%	50%	6.5	3.25
Staff Safety Checks	87%	50%	6.5	3.25
Safety Sub-Total			13	6.50
ILP/TLP Permanency Outcomes				
Placement Stability	94%	Not Eligible		
Permanency Sub-Total			N/A	
ILP/TLP Well-Being Outcomes				1
EPSDT Medical Visits	77%	Not Eligible		
EPSDT Dental Visits	64%	Not Eligible		
Academic Supports	66%	Not Eligible		
Provider ECEM Visits	73%	Not Eligible		
Placements with Siblings	No Data	Not Eligible	Not Scored	Not Scored
Placements within Legal County	21%	Not Eligible	Not Scored	Not Scored
Well-Being Sub-Total			N/A	
ILP/TLP Specialty Outcomes				
Academic/Career Development	52%	Not Eligible		
Ind Living Skills Provision	55%	Not Eligible		
Financial Independence	27%	Not Eligible		
WTLP/Life Coach	66%			
Specialty Sub-Total		<u> </u>	N/A	

Monitoring & Outcomes: Possible Points = 53

Points Earned = 36.63



Report Quarter: Q3 FY2025

Score Before Incentives Credit	69.12%
Incentives Awarded	00.00 pts
PBP Verification	N/A pts
Total Score	69.12%

Program Census Information:		# Children in Care During Quarter: 0	# Placements During Quarter: 0	# Children in Care On Last Day: 0
ILP/TLP Incentive Credits	Avg Performance All ILP/TLPs (Points)	Provider Performance (%)*	Possible Points (Weight)	Provider Points Earned
No DOC Involvement		Not Eligible	5	
Community Connections		Not Eligible	4	
Positive Permanency Connections		Not Eligible	5	
HS Grad/GED/Prof or Trade Certificate/College		N/A	10/5/5/1	
Part-Time Employment with Medical Benefits		Not Eligible	10	
Living Arrangements at Discharge		Not Eligible	10	
Additional Academic Supports		Not Eligible	2	
Additional IL Skills Provision		Not Eligible	5	
Active Agency Accreditation		0%	4	0.00
Staff Clinical Licensure		0%	5	0.00
Incentives Total	9.20			0.00

### Child Protective Services Investigations and Dispositions

Total Reports:	0
Number Screened In:	0
Number Screened Out:	0
Number Substantiated:	0
Number Unsubstantiated:	0
Number Active CPS Investigations:	0





DHS, DFCS, Office of Provider Management



## Performance-Based Placement Measures RBWO Provider GA+SCORECARD - ILP/TLP

### Report Quarter: Q3 FY2025

21 Windy Hill Rd., Marietta, GA 30060 Quarterly Scores (Grades)		Current Quarter Score (Grade)		
Phone: 770-485-1625		Q1: 88.83 (B+) Q2: 83.66 (B-) Q3: 76.31 (C) Q4: (N/A)		76.31% (C)
Vendor ID# 138975				
Program Census Information:	i	# Children in Care During Quarter: 2	# Placements During Quarter: 2	# Children in Care On Last Day: 2
	Avg Performance All ILP/TLPs (%)	Provider Performance (%)*	Possible Points (Weight)	Provider Points Earned
OPM Monitoring Reviews				
Annual Comprehensive Reviews	84%	Not Yet Conducted		
Safety Reviews	93%	100%	10	10.00
Monitoring Sub-Total			10	10.00
ILP/TLP Safety Outcomes	<u> </u>			
Incidence of Maltreatment	0.00%	Not Eligible		
Staff Training/Foundations	92%	100%	6.5	6.50
Staff Safety Checks	87%	100%	6.5	6.50
Safety Sub-Total			13	13.00
ILP/TLP Permanency Outcomes	<u> </u>			
Placement Stability	94%	100%	4	4.00
Permanency Sub-Total			4	4.00
ILP/TLP Well-Being Outcomes	<u> </u>			
EPSDT Medical Visits	77%	50%	3.3	1.63
EPSDT Dental Visits	64%	50%	3.3	1.63
Academic Supports	66%	Not Eligible		
Provider ECEM Visits	73%	83%	6.5	5.40
Placements with Siblings	No Data	0%	Not Scored	Not Scored
Placements within Legal County	21%	Not Eligible	Not Scored	Not Scored
Well-Being Sub-Total			13	8.65
ILP/TLP Specialty Outcomes				
Academic/Career Development	52%	0%	5	0.00
Ind Living Skills Provision	55%	100%	5	5.00
Financial Independence	27%	0%	5	0.00
WTLP/Life Coach	66%	83%	5	4.15
Specialty Sub-Total			20	9.15

Monitoring & Outcomes: Possible Points = 60

Points Earned = 44.80



Report Quarter: Q3 FY2025

Score Before Incentives Credit	74.66%
Incentives Awarded	01.65 pts
PBP Verification	N/A pts
Total Score	76.31%

# Provider/Program Name: Center for Children and Young Adults, The - Connections ILP (5220) - ILP

Program Census Information:		# Children in Care During Quarter: 2	# Placements During Quarter: 2	# Children in Care On Last Day: 2
ILP/TLP Incentive Credits	Avg Performance All ILP/TLPs (Points)	Provider Performance (%)*	Possible Points (Weight)	Provider Points Earned
No DOC Involvement		33%	5	1.65
Community Connections		0%	4	0.00
Positive Permanency Connections		0%	5	0.00
HS Grad/GED/Prof or Trade Certificate/College		N/A	10/5/5/1	
Part-Time Employment with Medical Benefits		Not Eligible	10	
Living Arrangements at Discharge		Not Eligible	10	
Additional Academic Supports		Not Eligible	2	
Additional IL Skills Provision		0%	5	0.00
Active Agency Accreditation		0%	4	0.00
Staff Clinical Licensure		0%	5	0.00
Incentives Total	9.20			1.65
*Performance calculation descriptions can be found in the FY 2019 RBWO PBP Measurements and Standards Guide.				

#### **Child Protective Services Investigations and Dispositions**

Total Reports:	0
Number Screened In:	0
Number Screened Out:	0
Number Substantiated:	0
Number Unsubstantiated:	0
Number Active CPS Investigations:	0



DHS, DFCS, Office of Provider Management



## Performance-Based Placement Measures RBWO Provider GA+SCORECARD - ILP/TLP

### Report Quarter: Q3 FY2025

2221 Austell Rd., Marietta, GA 30008		Quarterly Sco	ores (Grades)	Current Quarter Score (Grade)
Phone: 770-485-1625		Q1: 88.05 (B+)	Q2: 87.35 (B+)	85.41%
Vendor ID# 35263		Q3: 85.41 (B)	Q4: (N/A)	(B)
Program Census Information:		# Children in Care During Quarter: 26		
	Avg Performance All ILP/TLPs (%)	Provider Performance (%)*	Possible Points (Weight)	Provider Points Earned
OPM Monitoring Reviews				
Annual Comprehensive Reviews	84%	84%	40	33.56
Safety Reviews	93%	100%	10	10.00
Monitoring Sub-Tota	I		50	43.56
ILP/TLP Safety Outcomes				
Incidence of Maltreatment	0.00%	No Substantiated Reports	3	3.00
Staff Training/Foundations	92%	100%	5	5.00
Staff Safety Checks	87%	100%	5	5.00
Safety Sub-Tota	I		13	13.00
ILP/TLP Permanency Outcomes				
Placement Stability	94%	92%	4	3.68
Permanency Sub-Tota	I		4	3.68
ILP/TLP Well-Being Outcomes				
EPSDT Medical Visits	77%	65%	2	1.30
EPSDT Dental Visits	64%	65%	2	1.30
Academic Supports	66%	85%	5	4.25
Provider ECEM Visits	73%	82%	4	3.28
Placements with Siblings	No Data	Not Eligible	Not Scored	Not Scored
Placements within Legal County	21%	17%	Not Scored	Not Scored
Well-Being Sub-Tota	I		13	10.13
ILP/TLP Specialty Outcomes				
Academic/Career Development	52%	26%	5	1.30
Ind Living Skills Provision	55%	44%	5	2.20
Financial Independence	27%	30%	5	1.50
	1		5	1



Report Quarter: Q3 FY2025

Score Before Incentives Credit	79.57%
Incentives Awarded	05.84 pts
PBP Verification	N/A pts
Total Score	85.41%

# Provider/Program Name: Center for Children and Young Adults, The - Life Works (580) - TLP

Program Census Information:		# Children in Care During Quarter: 26	# Placements During Quarter: 26	# Children in Care On Last Day: 19
ILP/TLP Incentive Credits	Avg Performance All ILP/TLPs (Points)	Provider Performance (%)*	Possible Points (Weight)	Provider Points Earned
No DOC Involvement		100%	5	5.00
Community Connections		0%	4	0.00
Positive Permanency Connections		0%	5	0.00
HS Grad/GED/Prof or Trade Certificate/College		N/A	10/5/5/1	
Part-Time Employment with Medical Benefits		0%	10	0.00
Living Arrangements at Discharge		0%	10	0.00
Additional Academic Supports		42%	2	0.84
Additional IL Skills Provision		0%	5	0.00
Active Agency Accreditation		0%	4	0.00
Staff Clinical Licensure		0%	5	0.00
Incentives Total	9.20			5.84
*Performance calculation descriptions can be	e found in the FY 20 <sup>°</sup>	19 RBWO PBP Measureme	ents and Standards Guide.	

#### **Child Protective Services Investigations and Dispositions**

Total Reports:	0
Number Screened In:	0
Number Screened Out:	0
Number Substantiated:	0
Number Unsubstantiated:	0
Number Active CPS Investigations:	0





DHS, DFCS, Office of Provider Management



## Performance-Based Placement Measures RBWO Provider GA+SCORECARD - ILP/TLP

### Report Quarter: Q3 FY2025

2221 Austell Rd., Marietta, GA 30008		Quarterly Sco	ores (Grades)	Current Quarter Score (Grade)
Phone: 770-485-1635		Q1: 90.90 (A-)	Q2: 92.62 (A-)	86.96%
Vendor ID# 35264		Q3: 86.96 (B)	Q4: (N/A)	(B)
Program Census Information:		# Children in Care During Quarter: 21	# Placements During Quarter: 21	# Children in Care On Last Day: 16
	Avg Performance All ILP/TLPs (%)	Provider Performance (%)*	Possible Points (Weight)	Provider Points Earned
OPM Monitoring Reviews				
Annual Comprehensive Reviews	84%	79%	40	31.71
Safety Reviews	93%	100%	10	10.00
Monitoring Sub-Tota	I		50	41.71
ILP/TLP Safety Outcomes				
Incidence of Maltreatment	0.00%	No Substantiated Reports	3	3.00
Staff Training/Foundations	92%	100%	5	5.00
Staff Safety Checks	87%	100%	5	5.00
Safety Sub-Tota	I		13	13.00
ILP/TLP Permanency Outcomes	·			-
Placement Stability	94%	86%	4	3.44
Permanency Sub-Tota	I		4	3.44
ILP/TLP Well-Being Outcomes				
EPSDT Medical Visits	77%	100%	2	2.00
EPSDT Dental Visits	64%	100%	2	2.00
Academic Supports	66%	67%	5	3.35
Provider ECEM Visits	73%	89%	4	3.56
Placements with Siblings	No Data	0%	Not Scored	Not Scorec
Placements within Legal County	21%	50%	Not Scored	Not Scorec
Well-Being Sub-Tota	I		13	10.91
ILP/TLP Specialty Outcomes				
Academic/Career Development	52%	0%	5	0.00
Ind Living Skills Provision	55%	51%	5	2.55
Financial Independence	27%	16%	5	0.80
WTLP/Life Coach	66%	91%	5	4.55

Monitoring & Outcomes: Possible Points = 100

Points Earned = 76.96



Report Quarter: Q3 FY2025

Score Before Incentives Credit	76.96%
Incentives Awarded	10.00 pts
PBP Verification	N/A pts
Total Score	86.96%

# Provider/Program Name: Center for Children and Young Adults, The - Rise Up Academy (578) - TLP

Program Census Information:		# Children in Care During Quarter: 21	# Placements During Quarter: 21	# Children in Care On Last Day: 16
ILP/TLP Incentive Credits	Avg Performance All ILP/TLPs (Points)	Provider Performance (%)*	Possible Points (Weight)	Provider Points Earned
No DOC Involvement		80%	5	4.00
Community Connections		55%	4	2.20
Positive Permanency Connections		10%	5	0.50
HS Grad/GED/Prof or Trade Certificate/College		N/A	10/5/5/1	5.00
Part-Time Employment with Medical Benefits		0%	10	0.00
Living Arrangements at Discharge		0%	10	0.00
Additional Academic Supports		58%	2	1.16
Additional IL Skills Provision		0%	5	0.00
Active Agency Accreditation		0%	4	0.00
Staff Clinical Licensure		0%	5	0.00
Incentives Total	9.20			12.86
*Performance calculation descriptions can be found in the FY 2019 RBWO PBP Measurements and Standards Guide.				

#### **Child Protective Services Investigations and Dispositions**

Total Reports:	2
Number Screened In:	0
Number Screened Out:	2
Number Substantiated:	0
Number Unsubstantiated:	0
Number Active CPS Investigations:	0







Report Quarter: Q3 FY2025

2045 Graham Circle, Atlanta, GA 30316		Quarterly Scores (Grades)		Current Quarter Score (Grade)
Phone: 4707079096		Q1: 52.93 (F)	Q2: 57.88 (F)	51.28%
Vendor ID# 35283		Q3: 51.28 (F)	Q4: (N/A)	(F)
Program Census Information:		# Children in Care During Quarter: 1	# Placements During Quarter: 1	# Children in Care On Last Day: 1
	Avg Performance All ILP/TLPs (%)	Provider Performance (%)*	Possible Points (Weight)	Provider Points Earned
OPM Monitoring Reviews				
Annual Comprehensive Reviews	84%	69%	40	27.41
Safety Reviews	93%	88%	10	8.75
Monitoring Sub-Total			50	36.16
ILP/TLP Safety Outcomes				
Incidence of Maltreatment	0.00%	Not Eligible		
Staff Training/Foundations	92%	63%	6.5	4.10
Staff Safety Checks	87%	75%	6.5	4.88
Safety Sub-Total			13	8.97
ILP/TLP Permanency Outcomes				
Placement Stability	94%	100%	4	4.00
Permanency Sub-Total			4	4.00
ILP/TLP Well-Being Outcomes				
EPSDT Medical Visits	77%	0%	3.3	0.00
EPSDT Dental Visits	64%	0%	3.3	0.00
Academic Supports	66%	Not Eligible		
Provider ECEM Visits	73%	33%	6.5	2.15
Placements with Siblings	No Data	Not Eligible	Not Scored	Not Scored
Placements within Legal County	21%	Not Eligible	Not Scored	Not Scored
Well-Being Sub-Total			13	2.15
ILP/TLP Specialty Outcomes				
Academic/Career Development	52%	0%	5	0.00
Ind Living Skills Provision	55%	0%	5	0.00
Financial Independence	27%		5	0.00
WTLP/Life Coach	66%		5	0.00
Specialty Sub-Total		570	20	0.00

Monitoring & Outcomes: Possible Points = 100

Points Earned = 51.28





Score Before Incentives Credit	51.28%
Incentives Awarded	00.00 pts
PBP Verification	N/A pts
Total Score	51.28%

Program Census Information:		# Children in Care During Quarter: 1	# Placements During Quarter: 1	# Children in Care On Last Day: 1
ILP/TLP Incentive Credits	Avg Performance All ILP/TLPs (Points)	Provider Performance (%)*	Possible Points (Weight)	Provider Points Earned
No DOC Involvement		0%	5	0.00
Community Connections		0%	4	0.00
Positive Permanency Connections		100%	5	5.00
HS Grad/GED/Prof or Trade Certificate/College		N/A	10/5/5/1	
Part-Time Employment with Medical Benefits		Not Eligible	10	
Living Arrangements at Discharge		Not Eligible	10	
Additional Academic Supports		Not Eligible	2	
Additional IL Skills Provision		0%	5	0.00
Active Agency Accreditation		0%	4	0.00
Staff Clinical Licensure		0%	5	0.00
Incentives Total	9.20			5.00

### Child Protective Services Investigations and Dispositions

Total Reports:	0
Number Screened In:	0
Number Screened Out:	0
Number Substantiated:	0
Number Unsubstantiated:	0
Number Active CPS Investigations:	0





Report Quarter: Q3 FY2025

2045 Graham Circle, Atlanta, GA 303 <sup>4</sup>	16	Quarterly Scores (Grades)		Current Quarter Score (Grade)
Phone: 4707079096		Q1: 60.46 (D-) Q2: 58.57 (F)		54.49%
Vendor ID# 35279		Q3: 54.49 (F)	Q4: (N/A)	(F)
Program Census Information:		# Children in Care During Quarter: 3	# Placements During Quarter: 3	# Children in Care On Last Day: 3
	Avg Performance All ILP/TLPs (%)	Provider Performance (%)*	Possible Points (Weight)	Provider Points Earned
OPM Monitoring Reviews				
Annual Comprehensive Reviews	84%	71%	40	28.32
Safety Reviews	93%	89%	10	8.88
Monitoring Sub-Total			50	37.20
ILP/TLP Safety Outcomes				
Incidence of Maltreatment	0.00%	Not Eligible		
Staff Training/Foundations	92%	67%	6.5	4.36
Staff Safety Checks	87%	78%	6.5	5.07
Safety Sub-Total			13	9.43
ILP/TLP Permanency Outcomes				
Placement Stability	94%	100%	4	4.00
Permanency Sub-Total			4	4.00
ILP/TLP Well-Being Outcomes				1
EPSDT Medical Visits	77%	100%	2	2.00
EPSDT Dental Visits	64%	0%	2	0.00
Academic Supports	66%	0%	5	0.00
Provider ECEM Visits	73%	33%	4	1.32
Placements with Siblings	No Data	0%	Not Scored	Not Scored
Placements within Legal County	21%	Not Eligible	Not Scored	Not Scored
Well-Being Sub-Total			13	3.32
ILP/TLP Specialty Outcomes				
Academic/Career Development	52%	11%	5	0.55
Ind Living Skills Provision	55%		5	0.00
Financial Independence	27%		5	0.00
WTLP/Life Coach	66%		5	0.00
Specialty Sub-Total		070	20	0.55

Monitoring & Outcomes: Possible Points = 100

Points Earned = 54.49





Score Before Incentives Credit	t 54.49%
Incentives Awarded	00.00 pts
PBP Verification	N/A pts
Total Score	54.49%

Program Census Information:		# Children in Care During Quarter: 3	# Placements During Quarter: 3	# Children in Care On Last Day: 3
ILP/TLP Incentive Credits	Avg Performance All ILP/TLPs (Points)	Provider Performance (%)*	Possible Points (Weight)	Provider Points Earned
No DOC Involvement		0%	5	0.00
Community Connections		0%	4	0.00
Positive Permanency Connections		0%	5	0.00
HS Grad/GED/Prof or Trade Certificate/College		N/A	10/5/5/1	
Part-Time Employment with Medical Benefits		Not Eligible	10	
Living Arrangements at Discharge		Not Eligible	10	
Additional Academic Supports		0%	2	0.00
Additional IL Skills Provision		0%	5	0.00
Active Agency Accreditation		0%	4	0.00
Staff Clinical Licensure		0%	5	0.00
Incentives Total	9.20			0.00

#### Child Protective Services Investigations and Dispositions

Total Reports:	0
Number Screened In:	0
Number Screened Out:	0
Number Substantiated:	0
Number Unsubstantiated:	0
Number Active CPS Investigations:	0







Report Quarter: Q3 FY2025

105 Lake Point Ln., Stone Mountain, GA 30088		Quarterly Sco	Quarterly Scores (Grades)	
Phone: 770-483-3535	e: 770-483-3535 Q1: 95.25 (A) Q2: 91.98 (A-)		(Grade) 92.05%	
Vendor ID# 144120		Q3: 92.05 (A-)	Q4: (N/A)	(A-)
Program Census Information:		# Children in Care During Quarter: 3	# Placements During Quarter: 3	# Children in Care On Last Day: 3
	Avg Performance All ILP/TLPs (%)	Provider Performance (%)*	Possible Points (Weight)	Provider Points Earned
OPM Monitoring Reviews				•
Annual Comprehensive Reviews	84%	89%	40	35.60
Safety Reviews	93%	97%	10	9.67
Monitoring Sub-Total			50	45.27
ILP/TLP Safety Outcomes				
Incidence of Maltreatment	0.00%	Not Eligible		
Staff Training/Foundations	92%	100%	6.5	6.50
Staff Safety Checks	87%	100%	6.5	6.50
Safety Sub-Total			13	13.00
ILP/TLP Permanency Outcomes				
Placement Stability	94%	100%	4	4.00
Permanency Sub-Total			4	4.00
ILP/TLP Well-Being Outcomes				
EPSDT Medical Visits	77%	100%	3.3	3.25
EPSDT Dental Visits	64%	67%	3.3	2.18
Academic Supports	66%	Not Eligible		
Provider ECEM Visits	73%	67%	6.5	4.36
Placements with Siblings	No Data	Not Eligible	Not Scored	Not Scored
Placements within Legal County	21%	Not Eligible	Not Scored	Not Scored
Well-Being Sub-Total			13	9.78
ILP/TLP Specialty Outcomes				
Academic/Career Development	52%	67%	5	3.35
Ind Living Skills Provision	55%		5	1.65
Financial Independence	27%		5	1.65
WTLP/Life Coach	66%		5	3.35
Specialty Sub-Total			20	10.00

Monitoring & Outcomes: Possible Points = 100

Points Earned = 82.05





## Report Quarter: Q3 FY2025

Score Before Incentives Credit	82.05%
Incentives Awarded	10.00 pts
PBP Verification	N/A pts
Total Score	92.05%

Program Census Information:		# Children in Care During Quarter: 3	# Placements During Quarter: 3	# Children in Care On Last Day: 3
ILP/TLP Incentive Credits	Avg Performance All ILP/TLPs (Points)	Provider Performance (%)*	Possible Points (Weight)	Provider Points Earned
No DOC Involvement		100%	5	5.00
Community Connections		100%	4	4.00
Positive Permanency Connections		0%	5	0.00
HS Grad/GED/Prof or Trade Certificate/College		N/A	10/5/5/1	
Part-Time Employment with Medical Benefits		Not Eligible	10	
Living Arrangements at Discharge		Not Eligible	10	
Additional Academic Supports		Not Eligible	2	
Additional IL Skills Provision		11%	5	0.55
Active Agency Accreditation		0%	4	0.00
Staff Clinical Licensure		10%	5	0.50
Incentives Total	9.20			10.05

### Child Protective Services Investigations and Dispositions

Total Reports:	0
Number Screened In:	0
Number Screened Out:	0
Number Substantiated:	0
Number Unsubstantiated:	0
Number Active CPS Investigations:	0



DHS, DFCS, Office of Provider Management



## Performance-Based Placement Measures RBWO Provider GA+SCORECARD - ILP/TLP

### Report Quarter: Q3 FY2025

2394 Morrison Rd., Conyers, GA 30094		Quarterly Scores (Grades)		Current Quarter Score (Grade)
Phone: 770-483-3535			92.48%	
Vendor ID# 53063			(A-)	
Program Census Information:		# Children in Care During Quarter: 11	# Placements During Quarter: 11	# Children in Care On Last Day: 8
	Avg Performance All ILP/TLPs (%)	Provider Performance (%)*	Possible Points (Weight)	Provider Points Earned
OPM Monitoring Reviews				
Annual Comprehensive Reviews	84%	73%	40	29.28
Safety Reviews	93%	98%	10	9.75
Monitoring Sub-Tota	I		50	39.03
ILP/TLP Safety Outcomes				
Incidence of Maltreatment	0.00%	No Substantiated Reports	3	3.00
Staff Training/Foundations	92%	100%	5	5.00
Staff Safety Checks	87%	100%	5	5.00
Safety Sub-Tota	I		13	13.00
ILP/TLP Permanency Outcomes				
Placement Stability	94%	91%	4	3.64
Permanency Sub-Tota	I		4	3.64
ILP/TLP Well-Being Outcomes				
EPSDT Medical Visits	77%	100%	2	2.00
EPSDT Dental Visits	64%	100%	2	2.00
Academic Supports	66%	100%	5	5.00
Provider ECEM Visits	73%	74%	4	2.96
Placements with Siblings	No Data	0%	Not Scored	Not Scored
Placements within Legal County	21%	0%	Not Scored	Not Scored
Well-Being Sub-Tota	I		13	11.96
ILP/TLP Specialty Outcomes				
Academic/Career Development	52%	100%	5	5.00
Ind Living Skills Provision	55%	64%	5	3.20
Financial Independence	27%	50%	5	2.50
WTLP/Life Coach	66%	83%	5	4.15

Monitoring & Outcomes: Possible Points = 100

Points Earned = 82.48



Report Quarter: Q3 FY2025

Score Before Incentives Credit	82.48%
Incentives Awarded	10.00 pts
PBP Verification	0.00 pts
Total Score	92.48%

# Provider/Program Name: Elks Aidmore Children's Center - Transitional Living Program (629) - TLP

Program Census Information:		# Children in Care During Quarter: 11	# Placements During Quarter: 11	# Children in Care On Last Day: 8
ILP/TLP Incentive Credits	Avg Performance All ILP/TLPs (Points)	Provider Performance (%)*	Possible Points (Weight)	Provider Points Earned
No DOC Involvement		100%	5	5.00
Community Connections		100%	4	4.00
Positive Permanency Connections		0%	5	0.00
HS Grad/GED/Prof or Trade Certificate/College		N/A	10/5/5/1	
Part-Time Employment with Medical Benefits		0%	10	0.00
Living Arrangements at Discharge		0%	10	0.00
Additional Academic Supports		100%	2	2.00
Additional IL Skills Provision		5%	5	0.25
Active Agency Accreditation		0%	4	0.00
Staff Clinical Licensure		10%	5	0.50
Incentives Total	9.20			11.75
*Performance calculation descriptions can be found in the FY 2019 RBWO PBP Measurements and Standards Guide.				

#### **Child Protective Services Investigations and Dispositions**

Total Reports:	0
Number Screened In:	0
Number Screened Out:	0
Number Substantiated:	0
Number Unsubstantiated:	0
Number Active CPS Investigations:	0







Report Quarter: Q3 FY2025

1000 Lake Ridge Pkwy, Riverdale, GA	Ridge Pkwy, Riverdale, GA 30296 Quarterly Scores (Grades)		Current Quarter Score (Grade)	
Phone: 770-580-0542		Q1: 43.48 (F)	Q2: 55.81 (F)	57.62%
Vendor ID# 166242		Q3: 57.62 (F)	Q4: (N/A)	(F)
Program Census Information:		# Children in Care During Quarter: 5	# Placements During Quarter: 5	# Children in Care On Last Day: 4
	Avg Performance All ILP/TLPs (%)	Provider Performance (%)*	Possible Points (Weight)	Provider Points Earned
OPM Monitoring Reviews				·
Annual Comprehensive Reviews	84%	45%	40	18.13
Safety Reviews	93%	80%	10	8.00
Monitoring Sub-Total			50	26.13
ILP/TLP Safety Outcomes				
Incidence of Maltreatment	0.00%	Not Eligible		
Staff Training/Foundations	92%	67%	6.5	4.36
Staff Safety Checks	87%	100%	6.5	6.50
Safety Sub-Total			13	10.86
ILP/TLP Permanency Outcomes				
Placement Stability	94%	80%	4	3.20
Permanency Sub-Total			4	3.20
ILP/TLP Well-Being Outcomes				
EPSDT Medical Visits	77%	80%	3.3	2.60
EPSDT Dental Visits	64%	40%	3.3	1.30
Academic Supports	66%	Not Eligible		
Provider ECEM Visits	73%	79%	6.5	5.14
Placements with Siblings	No Data	Not Eligible	Not Scored	Not Scored
Placements within Legal County	21%	Not Eligible	Not Scored	Not Scored
Well-Being Sub-Total			13	9.04
ILP/TLP Specialty Outcomes				1
Academic/Career Development	52%	62%	5	3.10
Ind Living Skills Provision	55%	0%	5	0.00
Financial Independence	27%		5	1.05
WTLP/Life Coach	66%	85%	5	4.25
Specialty Sub-Total			20	8.40

Monitoring & Outcomes: Possible Points = 100

Points Earned = 57.62





# Report Quarter: Q3 FY2025

Score Before Incentives Credit	57.62%
Incentives Awarded	00.00 pts
PBP Verification	N/A pts
Total Score	57.62%

Provider/Program Name: Exquisite Care - ILP #518 (5403) - ILP					
Program Census Information:		# Placements During Quarter: 5	# Children in Care On Last Day: 4		
Avg Performance All ILP/TLPs (Points)	Provider Performance (%)*	Possible Points (Weight)	Provider Points Earned		
	100%	5	5.00		
	100%	4	4.00		
	75%	5	3.75		
	N/A	10/5/5/1			
	100%	10	10.00		
	0%	10	0.00		
	Not Eligible	2			
	0%	5	0.00		
	0%	4	0.00		
	0%	5	0.00		
al 9.20			22.75		
	Avg Performance All ILP/TLPs (Points)	Avg Performance All ILP/TLPs (Points)     Provider Performance (%)*       I     100%       I     0%       I     100%       I     100%       I     100%	# Children in Care During Quarter: 5     # Placements During Quarter: 5       Avg Performance All ILP/TLPs (Points)     Provider Performance (%)*     Possible Points (Weight)       100%     5       100%     5       100%     5       100%     4       100%     5       100%     10       100%     10       100%     10       100%     10       100%     10       100%     10       100%     10       100%     10       100%     10       100%     5       100%     5       100%     5       100%     5       100%     5       100%     5       100%     5       100%     4       100%     5		

### Child Protective Services Investigations and Dispositions

Total Reports:	0
Number Screened In:	0
Number Screened Out:	0
Number Substantiated:	0
Number Unsubstantiated:	0
Number Active CPS Investigations:	0





Report Quarter: Q3 FY2025

		ores (Grades)	Current Quarter Score (Grade)	
		Q1: 100.50 (A+)	Q2: 100.50 (A+)	100.50%
		Q3: 100.50 (A+)	Q4: (N/A)	(A+)
Program Census Information:		# Children in Care During Quarter: 0	# Placements During Quarter: 0	# Children in Care On Last Day: 0
	Avg Performance All ILP/TLPs (%)	Provider Performance (%)*	Possible Points (Weight)	Provider Points Earned
OPM Monitoring Reviews				•
Annual Comprehensive Reviews	84%	Not Yet Conducted		
Safety Reviews	93%	Not Yet Conducted		
Monitoring Sub-Total				0.00
ILP/TLP Safety Outcomes				1
Incidence of Maltreatment	0.00%	Not Eligible		
Staff Training/Foundations	92%	100%	6.5	6.50
Staff Safety Checks	87%	100%	6.5	6.50
Safety Sub-Total			13	13.00
ILP/TLP Permanency Outcomes				1
Placement Stability	94%	Not Eligible		
Permanency Sub-Total			N/A	
ILP/TLP Well-Being Outcomes				1
EPSDT Medical Visits	77%	Not Eligible		
EPSDT Dental Visits	64%	Not Eligible		
Academic Supports	66%	Not Eligible		
Provider ECEM Visits	73%	Not Eligible		
Placements with Siblings	No Data	Not Eligible	Not Scored	Not Scored
Placements within Legal County	21%	Not Eligible	Not Scored	Not Scored
Well-Being Sub-Total		-	N/A	
ILP/TLP Specialty Outcomes				
Academic/Career Development	52%	Not Eligible		
Ind Living Skills Provision		Not Eligible		
Financial Independence	55% 27%	Not Eligible		
WTLP/Life Coach	66%	Not Eligible		
Specialty Sub-Total			N/A	

Monitoring & Outcomes: Possible Points = 13

Points Earned = 13.00



Report Quarter: Q3 FY2025

Score Before Incentives Credit	100.00%
Incentives Awarded	00.50 pts
PBP Verification	N/A pts
Total Score	100.50%

Program Census Information:		# Children in Care During Quarter: 0	# Placements During Quarter: 0	# Children in Care On Last Day: 0
ILP/TLP Incentive Credits	Avg Performance All ILP/TLPs (Points)	Provider Performance (%)*	Possible Points (Weight)	Provider Points Earned
No DOC Involvement		Not Eligible	5	
Community Connections		Not Eligible	4	
Positive Permanency Connections		Not Eligible	5	
HS Grad/GED/Prof or Trade Certificate/College		N/A	10/5/5/1	
Part-Time Employment with Medical Benefits		Not Eligible	10	
Living Arrangements at Discharge		Not Eligible	10	
Additional Academic Supports		Not Eligible	2	
Additional IL Skills Provision		Not Eligible	5	
Active Agency Accreditation		0%	4	0.00
Staff Clinical Licensure		10%	5	0.50
Incentives Total	9.20			0.50

### Child Protective Services Investigations and Dispositions

Total Reports:	0
Number Screened In:	0
Number Screened Out:	0
Number Substantiated:	0
Number Unsubstantiated:	0
Number Active CPS Investigations:	0







Report Quarter: Q3 FY2025

69 Tanger Outlet Blvd., Pooler, GA 31	anger Outlet Blvd., Pooler, GA 31322 Quarterly Scores (Grades)		Current Quarter Score (Grade)	
Phone: 571-419-0439 Vendor ID# 165264		Q1: 82.54 (B-)	Q2: 78.45 (C+)	82.49%
		Q3: 82.49 (B-)	Q4: (N/A)	(B-)
Program Census Information:		# Children in Care During Quarter: 5	# Placements During Quarter: 5	# Children in Care On Last Day: 4
	Avg Performance All ILP/TLPs (%)	Provider Performance (%)*	Possible Points (Weight)	Provider Points Earned
OPM Monitoring Reviews				
Annual Comprehensive Reviews	84%	74%	40	29.63
Safety Reviews	93%	95%	10	9.50
Monitoring Sub-Total			50	39.13
ILP/TLP Safety Outcomes				
Incidence of Maltreatment	0.00%	Not Eligible		
Staff Training/Foundations	92%	100%	6.5	6.50
Staff Safety Checks	87%	50%	6.5	3.25
Safety Sub-Total			13	9.75
ILP/TLP Permanency Outcomes				
Placement Stability	94%	100%	4	4.00
Permanency Sub-Total			4	4.00
ILP/TLP Well-Being Outcomes				1
EPSDT Medical Visits	77%	80%	2	1.60
EPSDT Dental Visits	64%	80%	2	1.60
Academic Supports	66%	0%	5	0.00
Provider ECEM Visits	73%	54%	4	2.16
Placements with Siblings	No Data	Not Eligible	Not Scored	Not Scored
Placements within Legal County	21%	Not Eligible	Not Scored	Not Scored
Well-Being Sub-Total			13	5.36
ILP/TLP Specialty Outcomes				
Academic/Career Development	52%	100%	5	5.00
Ind Living Skills Provision	55%	77%	5	3.85
Financial Independence	27%	46%	5	2.30
WTLP/Life Coach	66%	62%	5	3.10
Specialty Sub-Total			20	14.25

Monitoring & Outcomes: Possible Points = 100

Points Earned = 72.49





### Report Quarter: Q3 FY2025

Score Before Incentives Cr	edit 72.49%
Incentives Awar	ded 10.00 pts
PBP Verificat	tion N/A pts
Total Sc	ore 82.49%

Program Census Information:		# Children in Care During Quarter: 5	# Placements During Quarter: 5	# Children in Care On Last Day: 4
ILP/TLP Incentive Credits	Avg Performance All ILP/TLPs (Points)	Provider Performance (%)*	Possible Points (Weight)	Provider Points Earned
No DOC Involvement		62%	5	3.10
Community Connections		0%	4	0.00
Positive Permanency Connections		25%	5	1.25
HS Grad/GED/Prof or Trade Certificate/College		N/A	10/5/5/1	
Part-Time Employment with Medical Benefits		100%	10	10.00
Living Arrangements at Discharge		100%	10	10.00
Additional Academic Supports		0%	2	0.00
Additional IL Skills Provision		31%	5	1.55
Active Agency Accreditation		0%	4	0.00
Staff Clinical Licensure		0%	5	0.00
Incentives Total	9.20			25.90

### Child Protective Services Investigations and Dispositions

Total Reports:	0
Number Screened In:	0
Number Screened Out:	0
Number Substantiated:	0
Number Unsubstantiated:	0
Number Active CPS Investigations:	0



DHS, DFCS, Office of Provider Management



## Performance-Based Placement Measures RBWO Provider GA+SCORECARD - ILP/TLP

### Report Quarter: Q3 FY2025

200 West Main St., Canton, GA 30114		Quarterly Sco	ores (Grades)	Current Quarter Score (Grade)	
Phone: 770-796-4618		Q1: 105.21 (A+)	Q2: 104.45 (A+)	101.46%	
Vendor ID# 111810		Q3: 101.46 (A+)	Q4: (N/A)	(A+)	
Program Census Information:	i	# Children in Care During Quarter: 13	# Placements During Quarter: 13	# Children in Care On Last Day: 10	
	Avg Performance All ILP/TLPs (%)	Provider Performance (%)*	Possible Points (Weight)	Provider Points Earned	
OPM Monitoring Reviews					
Annual Comprehensive Reviews	84%	100%	40	40.00	
Safety Reviews	93%	100%	10	10.00	
Monitoring Sub-Total			50	50.00	
ILP/TLP Safety Outcomes	II				
Incidence of Maltreatment	0.00%	Not Eligible			
Staff Training/Foundations	92%	100%	6.5	6.50	
Staff Safety Checks	87%	100%	6.5	6.50	
Safety Sub-Total			13	13.00	
ILP/TLP Permanency Outcomes	II				
Placement Stability	94%	100%	4	4.00	
Permanency Sub-Total			4	4.00	
ILP/TLP Well-Being Outcomes	<u> </u>			1	
EPSDT Medical Visits	77%	56%	2	1.12	
EPSDT Dental Visits	64%	67%	2	1.34	
Academic Supports	66%	67%	5	3.35	
Provider ECEM Visits	73%	100%	4	4.00	
Placements with Siblings	No Data	0%	Not Scored	Not Scored	
Placements within Legal County	21%	0%	Not Scored	Not Scored	
Well-Being Sub-Total			13	9.81	
ILP/TLP Specialty Outcomes					
Academic/Career Development	52%	64%	5	3.20	
Ind Living Skills Provision	55%	100%	5	5.00	
Financial Independence	27%	29%	5	1.45	
WTLP/Life Coach	66%	100%	5	5.00	
Specialty Sub-Total			20	14.65	

Monitoring & Outcomes: Possible Points = 100

Points Earned = 91.46



The second secon

### DHS, DFCS, Office of Provider Management Performance-Based Placement Measures RBWO Provider GA+SCORECARD - ILP/TLP

Report Quarter: Q3 FY2025

91.46%	Score Before Incentives Credit
10.00 pts	Incentives Awarded
N/A pts	PBP Verification
101.46%	Total Score

# Provider/Program Name: Goshen Valley Foundation - North Georgia New Beginnings ILP (5130) - ILP

Program Census Information:		# Children in Care During Quarter: 13	# Placements During Quarter: 13	# Children in Care On Last Day: 10
ILP/TLP Incentive Credits	Avg Performance All ILP/TLPs (Points)	Provider Performance (%)*	Possible Points (Weight)	Provider Points Earned
No DOC Involvement		68%	5	3.40
Community Connections		100%	4	4.00
Positive Permanency Connections		70%	5	3.50
HS Grad/GED/Prof or Trade Certificate/College		N/A	10/5/5/1	
Part-Time Employment with Medical Benefits		100%	10	10.00
Living Arrangements at Discharge		33%	10	3.30
Additional Academic Supports		67%	2	1.34
Additional IL Skills Provision		100%	5	5.00
Active Agency Accreditation		0%	4	0.00
Staff Clinical Licensure		0%	5	0.00
Incentives Total	9.20			30.54
*Performance calculation descriptions can b	e found in the FY 20	19 RBWO PBP Measureme	ents and Standards Guide.	

### Child Protective Services Investigations and Dispositions

Total Reports:	0
Number Screened In:	0
Number Screened Out:	0
Number Substantiated:	0
Number Unsubstantiated:	0
Number Active CPS Investigations:	0



DHS, DFCS, Office of Provider Management



## Performance-Based Placement Measures RBWO Provider GA+SCORECARD - ILP/TLP

### Report Quarter: Q3 FY2025

Provider/Program Name: Hi Solutions Foundations (534		g Solutions Four	ndation, Inc Hi	gher Learning
5119 Armour Road, Columbus, GA 3	1904	Quarterly Scores (Grades)		Current Quarter Score (Grade)
Phone: 706-221-0887		Q1: 95.67 (A)	Q2: 99.61 (A+)	98.17%
Vendor ID# 158685		Q3: 98.17 (A+)	Q4: (N/A)	(A+)
Program Census Information:		# Children in Care During Quarter: 9	# Placements During Quarter: 9	# Children in Care On Last Day: 8
	Avg Performance All ILP/TLPs (%)	Provider Performance (%)*	Possible Points (Weight)	Provider Points Earned
OPM Monitoring Reviews				
Annual Comprehensive Reviews	84%	94%	40	37.57
Safety Reviews	93%	85%	10	8.50
Monitoring Sub-Total			50	46.07
ILP/TLP Safety Outcomes				
Incidence of Maltreatment	0.00%	Not Eligible		
Staff Training/Foundations	92%	100%	6.5	6.50
Staff Safety Checks	87%	100%	6.5	6.50
Safety Sub-Total			13	13.00
ILP/TLP Permanency Outcomes				
Placement Stability	94%	100%	4	4.00
Permanency Sub-Total			4	4.00
ILP/TLP Well-Being Outcomes				
EPSDT Medical Visits	77%	100%	3.3	3.25
EPSDT Dental Visits	64%	63%	3.3	2.05
Academic Supports	66%	Not Eligible		
Provider ECEM Visits	73%	100%	6.5	6.50
Placements with Siblings	No Data	0%	Not Scored	Not Scored
Placements within Legal County	21%	50%	Not Scored	Not Scored
Well-Being Sub-Total			13	11.80
ILP/TLP Specialty Outcomes				<u> </u>
Academic/Career Development	52%	52%	5	2.60
Ind Living Skills Provision	55%	100%	5	5.00
Financial Independence	27%	14%	5	0.70
WTLP/Life Coach	66%	100%	5	5.00
Specialty Sub-Total			20	13.30
*Performance calculation descriptions can b	e found in the FY 201	19 RBWO PBP Measureme	ents and Standards Guide	

Monitoring & Outcomes: Possible Points = 100

Points Earned = 88.17



Report Quarter: Q3 FY2025

Score Before Incentives Credit	88.17%
Incentives Awarded	10.00 pts
PBP Verification	N/A pts
Total Score	98.17%

# Provider/Program Name: Higher Learning Solutions Foundation, Inc. - Higher Learning Solutions Foundations (5343) - ILP

Program Census Information:		# Children in Care During Quarter: 9	# Placements During Quarter: 9	# Children in Care On Last Day: 8
ILP/TLP Incentive Credits	Avg Performance All ILP/TLPs (Points)	Provider Performance (%)*	Possible Points (Weight)	Provider Points Earned
No DOC Involvement		100%	5	5.00
Community Connections		0%	4	0.00
Positive Permanency Connections		86%	5	4.30
HS Grad/GED/Prof or Trade Certificate/College		N/A	10/5/5/1	
Part-Time Employment with Medical Benefits		0%	10	0.00
Living Arrangements at Discharge		100%	10	10.00
Additional Academic Supports		Not Eligible	2	
Additional IL Skills Provision		0%	5	0.00
Active Agency Accreditation		0%	4	0.00
Staff Clinical Licensure		0%	5	0.00
Incentives Total	9.20			19.30
*Performance calculation descriptions can be found in the FY 2019 RBWO PBP Measurements and Standards Guide.				

#### Child Protective Services Investigations and Dispositions

Total Reports:	0
Number Screened In:	0
Number Screened Out:	0
Number Substantiated:	0
Number Unsubstantiated:	0
Number Active CPS Investigations:	0







Report Quarter: Q3 FY2025

460 S. Barnett Shoals Rd., Athens, GA 30605		Quarterly Scores (Grades)		Current Quarter Score (Grade)
Phone: 706-899-0098		Q1: 96.76 (A)	Q2: 98.04 (A+)	98.46%
Vendor ID# 174797		Q3: 98.46 (A+)	Q4: (N/A)	(A+)
Program Census Information:		# Children in Care During Quarter: 1	# Placements During Quarter: 1	# Children in Care On Last Day: 1
	Avg Performance All ILP/TLPs (%)	Provider Performance (%)*	Possible Points (Weight)	Provider Points Earned
OPM Monitoring Reviews				
Annual Comprehensive Reviews	84%	97%	40	38.96
Safety Reviews	93%	95%	10	9.50
Monitoring Sub-Total			50	48.46
ILP/TLP Safety Outcomes				
Incidence of Maltreatment	0.00%	Not Eligible		
Staff Training/Foundations	92%	100%	6.5	6.50
Staff Safety Checks	87%	100%	6.5	6.50
Safety Sub-Total			13	13.00
ILP/TLP Permanency Outcomes				
Placement Stability	94%	100%	4	4.00
Permanency Sub-Total			4	4.00
ILP/TLP Well-Being Outcomes				
EPSDT Medical Visits	77%	100%	2	2.00
EPSDT Dental Visits	64%	100%	2	2.00
Academic Supports	66%	0%	5	0.00
Provider ECEM Visits	73%	100%	4	4.00
Placements with Siblings	No Data	Not Eligible	Not Scored	Not Scored
Placements within Legal County	21%	0%	Not Scored	Not Scored
Well-Being Sub-Total			13	8.00
ILP/TLP Specialty Outcomes				
Academic/Career Development	52%	100%	5	5.00
Ind Living Skills Provision	55%	100%	5	5.00
Financial Independence	27%	100%	5	5.00
WTLP/Life Coach	66%	0%	5	0.00
Specialty Sub-Total			20	15.00

Monitoring & Outcomes: Possible Points = 100

Points Earned = 88.46



Report Quarter: Q3 FY2025

Score Before Incentives Credit	88.46%
Incentives Awarded	10.00 pts
PBP Verification	N/A pts
Total Score	98.46%

Program Census Information:		# Children in Care During Quarter: 1	# Placements During Quarter: 1	# Children in Care On Last Day: 1
ILP/TLP Incentive Credits	Avg Performance All ILP/TLPs (Points)	Provider Performance (%)*	Possible Points (Weight)	Provider Points Earned
No DOC Involvement		100%	5	5.00
Community Connections		100%	4	4.00
Positive Permanency Connections		Not Eligible	5	
HS Grad/GED/Prof or Trade Certificate/College		N/A	10/5/5/1	
Part-Time Employment with Medical Benefits		Not Eligible	10	
Living Arrangements at Discharge		Not Eligible	10	
Additional Academic Supports		0%	2	0.00
Additional IL Skills Provision		50%	5	2.50
Active Agency Accreditation		0%	4	0.00
Staff Clinical Licensure		0%	5	0.00
Incentives Total	9.20			11.50

#### Child Protective Services Investigations and Dispositions

0
0
0
0
0
0







Report Quarter: Q3 FY2025

4701 Flat Shoals Rd, Union City, GA 30291 Phone: 4044211915		Quarterly Scores (Grades)		Current Quarter Score (Grade)
		Q1: 96.95 (A)	Q2: 80.82 (B-)	91.15%
Vendor ID# 181173		Q3: 91.15 (A-)	Q4: (N/A)	(A-)
Program Census Information:		# Children in Care During Quarter: 5	# Placements During Quarter: 5	# Children in Care On Last Day: 4
	Avg Performance All ILP/TLPs (%)	Provider Performance (%)*	Possible Points (Weight)	Provider Points Earned
OPM Monitoring Reviews				1
Annual Comprehensive Reviews	84%	77%	40	30.88
Safety Reviews	93%	93%	10	9.25
Monitoring Sub-Total			50	40.13
ILP/TLP Safety Outcomes				
Incidence of Maltreatment	0.00%	Not Eligible		
Staff Training/Foundations	92%	100%	6.5	6.50
Staff Safety Checks	87%	100%	6.5	6.50
Safety Sub-Total			13	13.00
ILP/TLP Permanency Outcomes				
Placement Stability	94%	100%	4	4.00
Permanency Sub-Total			4	4.00
ILP/TLP Well-Being Outcomes				
EPSDT Medical Visits	77%	75%	2	1.50
EPSDT Dental Visits	64%	100%	2	2.00
Academic Supports	66%	0%	5	0.00
Provider ECEM Visits	73%	33%	4	1.32
Placements with Siblings	No Data	0%	Not Scored	Not Scored
Placements within Legal County	21%	Not Eligible	Not Scored	Not Scored
Well-Being Sub-Total		-	13	4.82
ILP/TLP Specialty Outcomes				
Academic/Career Development	52%	100%	5	5.00
Ind Living Skills Provision		92%	5	4.60
Financial Independence	55% 27%	100%	5	5.00
WTLP/Life Coach	66%	92%	5	4.60
Specialty Sub-Total		92%	20	19.20

Monitoring & Outcomes: Possible Points = 100

Points Earned = 81.15



Report Quarter: Q3 FY2025

Score Before Incentives Credit	81.15%
Incentives Awarded	10.00 pts
PBP Verification	N/A pts
Total Score	91.15%

Program Census Information:		# Children in Care During Quarter: 5	# Placements During Quarter: 5	# Children in Care On Last Day: 4
ILP/TLP Incentive Credits	Avg Performance All ILP/TLPs (Points)	Provider Performance (%)*	Possible Points (Weight)	Provider Points Earned
No DOC Involvement		100%	5	5.00
Community Connections		100%	4	4.00
Positive Permanency Connections		75%	5	3.75
HS Grad/GED/Prof or Trade Certificate/College		N/A	10/5/5/1	
Part-Time Employment with Medical Benefits		0%	10	0.00
Living Arrangements at Discharge		100%	10	10.00
Additional Academic Supports		0%	2	0.00
Additional IL Skills Provision		0%	5	0.00
Active Agency Accreditation		0%	4	0.00
Staff Clinical Licensure		0%	5	0.00
Incentives Total	9.20			22.75

#### Child Protective Services Investigations and Dispositions

Total Reports:	0
Number Screened In:	0
Number Screened Out:	0
Number Substantiated:	0
Number Unsubstantiated:	0
Number Active CPS Investigations:	0





DHS, DFCS, Office of Provider Management



Performance-Based Placement Measures RBWO Provider GA+SCORECARD - ILP/TLP

Report Quarter: Q3 FY2025

257 E Broad St., Newnan, GA 30263		Quarterly Scores (Grades)		Current Quarter Score (Grade)	
Phone: 678-423-4193		Q1: N/A	Q2: N/A	N/A%	
Vendor ID# 115537		Q3: N/A	Q4: N/A	1.17.170	
Program Census Information:		# Children in Care During Quarter: 0	# Placements During Quarter: 0	# Children in Care On Last Day: 0	
	Avg Performance All ILP/TLPs (%)	Provider Performance (%)*	Possible Points (Weight)	Provider Points Earned	
OPM Monitoring Reviews					
Annual Comprehensive Reviews	84%	80%	40	32.13	
Safety Reviews	93%	Not Yet Conducted			
Monitoring Sub-Total			40	32.13	
ILP/TLP Safety Outcomes					
Incidence of Maltreatment	0.00%	Not Eligible			
Staff Training/Foundations	92%	Not Eligible			
Staff Safety Checks	87%	Not Eligible			
Safety Sub-Total			13	0.00	
ILP/TLP Permanency Outcomes				1	
Placement Stability	94%	Not Eligible			
Permanency Sub-Total			N/A		
ILP/TLP Well-Being Outcomes				1	
EPSDT Medical Visits	77%	Not Eligible			
EPSDT Dental Visits	64%	Not Eligible			
Academic Supports	66%	Not Eligible			
Provider ECEM Visits	73%	Not Eligible			
Placements with Siblings	No Data	Not Eligible	Not Scored	Not Scored	
Placements within Legal County	21%	Not Eligible	Not Scored	Not Scored	
Well-Being Sub-Total			N/A		
ILP/TLP Specialty Outcomes					
Academic/Career Development	52%			I	
Ind Living Skills Provision		Not Eligible			
Financial Independence	55% 27%	Not Eligible			
WTLP/Life Coach	66%	Not Eligible			
Specialty Sub-Total	00%	Not Eligible	N/A		

Monitoring & Outcomes: Possible Points = 53





Score Before Incentives	Credit #Error
Incentives Aw	varded 00.00 pts
PBP Verifi	cation N/A pts
Total S	Score N/A%

### Provider/Program Name: LDL & C Enterprise (formerly Beth-Ester Ministries) -Restoration House ILP (5170) - ILP

Program Census Information:		# Children in Care During Quarter: 0	# Placements During Quarter: 0	# Children in Care On Last Day: 0
ILP/TLP Incentive Credits	Avg Performance All ILP/TLPs (Points)	Provider Performance (%)*	Possible Points (Weight)	Provider Points Earned
No DOC Involvement		Not Eligible	5	
Community Connections		Not Eligible	4	
Positive Permanency Connections		Not Eligible	5	
HS Grad/GED/Prof or Trade Certificate/College		N/A	10/5/5/1	
Part-Time Employment with Medical Benefits		Not Eligible	10	
Living Arrangements at Discharge		Not Eligible	10	
Additional Academic Supports		Not Eligible	2	
Additional IL Skills Provision		Not Eligible	5	
Active Agency Accreditation		0%	4	0.00
Staff Clinical Licensure		0%	5	0.00
Incentives Total	9.20			0.00
*Performance calculation descriptions can be found in the FY 2019 RBWO PBP Measurements and Standards Guide.				

#### Child Protective Services Investigations and Dispositions

Number Screened In:0Number Screened Out:0Number Substantiated:0Number Unsubstantiated:0Number Active CPS Investigations:0	Total Reports:	0
Number Substantiated:   0     Number Unsubstantiated:   0	Number Screened In:	0
Number Unsubstantiated: 0	Number Screened Out:	0
	Number Substantiated:	0
Number Active CPS Investigations:       0	Number Unsubstantiated:	0
	Number Active CPS Investigations:	0







Report Quarter: Q3 FY2025

7606 Treehills Parkway , Stone Mountain, GA 30088 Phone: 678-849-0505		Quarterly Scores (Grades)		Current Quarter Score (Grade)	
		Q1: 92.97 (A-)	Q2: 79.98 (C+)	72.94%	
Vendor ID# 153259		Q3: 72.94 (C-)	Q4: (N/A)	(C-)	
Program Census Information:		# Children in Care During Quarter: 6	# Placements During Quarter: 6	# Children in Care On Last Day: 6	
	Avg Performance All ILP/TLPs (%)	Provider Performance (%)*	Possible Points (Weight)	Provider Points Earned	
OPM Monitoring Reviews				·	
Annual Comprehensive Reviews	84%	80%	40	31.87	
Safety Reviews	93%	100%	10	10.00	
Monitoring Sub-Total			50	41.87	
ILP/TLP Safety Outcomes					
Incidence of Maltreatment	0.00%	Not Eligible			
Staff Training/Foundations	92%	100%	6.5	6.50	
Staff Safety Checks	87%	100%	6.5	6.50	
Safety Sub-Total			13	13.00	
ILP/TLP Permanency Outcomes					
Placement Stability	94%	100%	4	4.00	
Permanency Sub-Total			4	4.00	
ILP/TLP Well-Being Outcomes				1	
EPSDT Medical Visits	77%	33%	2	0.66	
EPSDT Dental Visits	64%	33%	2	0.66	
Academic Supports	66%	0%	5	0.00	
Provider ECEM Visits	73%	50%	4	2.00	
Placements with Siblings	No Data	100%	Not Scored	Not Scored	
Placements within Legal County	21%	Not Eligible	Not Scored	Not Scored	
Well-Being Sub-Total			13	3.32	
ILP/TLP Specialty Outcomes					
Academic/Career Development	52%	61%	5	3.05	
Ind Living Skills Provision	55%	61%	5	3.05	
Financial Independence	27%	0%	5	0.00	
WTLP/Life Coach	66%	67%	5	3.35	
Specialty Sub-Total			20	9.45	

Monitoring & Outcomes: Possible Points = 100

Points Earned = 71.64



Report Quarter: Q3 FY2025

Score Before Incentives Credit	71.64%
Incentives Awarded	01.30 pts
PBP Verification	N/A pts
Total Score	72.94%

# Provider/Program Name: Level Up Community Service Program, LLC - (5277) - ILP

Program Census Information:		# Children in Care During Quarter: 6	# Placements During Quarter: 6	# Children in Care On Last Day: 6
ILP/TLP Incentive Credits	Avg Performance All ILP/TLPs (Points)	Provider Performance (%)*	Possible Points (Weight)	Provider Points Earned
No DOC Involvement		0%	5	0.00
Community Connections		0%	4	0.00
Positive Permanency Connections		0%	5	0.00
HS Grad/GED/Prof or Trade Certificate/College		N/A	10/5/5/1	
Part-Time Employment with Medical Benefits		Not Eligible	10	
Living Arrangements at Discharge		Not Eligible	10	
Additional Academic Supports		0%	2	0.00
Additional IL Skills Provision		6%	5	0.30
Active Agency Accreditation		0%	4	0.00
Staff Clinical Licensure		20%	5	1.00
Incentives Total	9.20			1.30

#### Child Protective Services Investigations and Dispositions

Total Reports:	0
Number Screened In:	0
Number Screened Out:	0
Number Substantiated:	0
Number Unsubstantiated:	0
Number Active CPS Investigations:	0







Report Quarter: Q3 FY2025

7250 Arbor Vista Dr., Douglasville, GA 30134 Phone: 678-360-5206		Quarterly Scores (Grades)		Current Quarter Score (Grade)	
		Q1: 102.97 (A+)	Q2: 97.18 (A+)	107.22%	
Vendor ID# 166510		Q3: 107.22 (A+)	Q4: (N/A)	(A+)	
Program Census Information:		# Children in Care During Quarter: 7	# Placements During Quarter: 7	# Children in Care On Last Day: 5	
	Avg Performance All ILP/TLPs (%)	Provider Performance (%)*	Possible Points (Weight)	Provider Points Earned	
OPM Monitoring Reviews				·	
Annual Comprehensive Reviews	84%	98%	40	39.33	
Safety Reviews	93%	100%	10	10.00	
Monitoring Sub-Total			50	49.33	
ILP/TLP Safety Outcomes	I				
Incidence of Maltreatment	0.00%	Not Eligible			
Staff Training/Foundations	92%	100%	6.5	6.50	
Staff Safety Checks	87%	100%	6.5	6.50	
Safety Sub-Total			13	13.00	
ILP/TLP Permanency Outcomes					
Placement Stability	94%	86%	4	3.44	
Permanency Sub-Total			4	3.44	
ILP/TLP Well-Being Outcomes					
EPSDT Medical Visits	77%	100%	3.3	3.25	
EPSDT Dental Visits	64%	100%	3.3	3.25	
Academic Supports	66%	Not Eligible			
Provider ECEM Visits	73%	100%	6.5	6.50	
Placements with Siblings	No Data	0%	Not Scored	Not Scored	
Placements within Legal County	21%	0%	Not Scored	Not Scored	
Well-Being Sub-Total			13	13.00	
ILP/TLP Specialty Outcomes					
Academic/Career Development	52%	69%	5	3.45	
Ind Living Skills Provision	55%	100%	5	5.00	
Financial Independence	27%	100%	5	5.00	
WTLP/Life Coach	66%	100%	5	5.00	
Specialty Sub-Total			20	18.45	

Monitoring & Outcomes: Possible Points = 100

Points Earned = 97.22





Score Before Incentives Credit	97.22%
Incentives Awarded	10.00 pts
PBP Verification	N/A pts
Total Score	107.22%

Program Census Information:		# Children in Care During Quarter: 7	# Placements During Quarter: 7	# Children in Care On Last Day: 5
ILP/TLP Incentive Credits	Avg Performance All ILP/TLPs (Points)	Provider Performance (%)*	Possible Points (Weight)	Provider Points Earned
No DOC Involvement		92%	5	4.60
Community Connections		0%	4	0.00
Positive Permanency Connections		50%	5	2.50
HS Grad/GED/Prof or Trade Certificate/College		N/A	10/5/5/1	
Part-Time Employment with Medical Benefits		0%	10	0.00
Living Arrangements at Discharge		0%	10	0.00
Additional Academic Supports		Not Eligible	2	
Additional IL Skills Provision		93%	5	4.65
Active Agency Accreditation		0%	4	0.00
Staff Clinical Licensure		0%	5	0.00
Incentives Total	9.20			11.75

#### Child Protective Services Investigations and Dispositions

Total Reports:	0
Number Screened In:	0
Number Screened Out:	0
Number Substantiated:	0
Number Unsubstantiated:	0
Number Active CPS Investigations:	0





Report Quarter: Q3 FY2025

50 Carrington Point, Douglasville, GA 30135 Phone: 678-360-5206		Quarterly Scores (Grades)		Current Quarter Score (Grade)
		Q1: 100.00 (A+)	Q2: 75.00 (C)	100.00%
Vendor ID# 169426		Q3: 100.00 (A+)	Q4: (N/A)	(A+)
Program Census Information:		# Children in Care During Quarter: 0	# Placements During Quarter: 0	# Children in Care On Last Day: 0
	Avg Performance All ILP/TLPs (%)	Provider Performance (%)*	Possible Points (Weight)	Provider Points Earned
OPM Monitoring Reviews				
Annual Comprehensive Reviews	84%	Not Yet Conducted		
Safety Reviews	93%	Not Yet Conducted		
Monitoring Sub-Total				0.00
ILP/TLP Safety Outcomes				
Incidence of Maltreatment	0.00%	Not Eligible		
Staff Training/Foundations	92%	100%	6.5	6.50
Staff Safety Checks	87%	100%	6.5	6.50
Safety Sub-Total			13	13.00
ILP/TLP Permanency Outcomes				
Placement Stability	94%	Not Eligible		
Permanency Sub-Total			N/A	
ILP/TLP Well-Being Outcomes				
EPSDT Medical Visits	77%	Not Eligible		
EPSDT Dental Visits	64%	Not Eligible		
Academic Supports	66%	Not Eligible		
Provider ECEM Visits	73%	Not Eligible		
Placements with Siblings	No Data	Not Eligible	Not Scored	Not Scored
Placements within Legal County	21%	Not Eligible	Not Scored	Not Scored
Well-Being Sub-Total		-	N/A	
ILP/TLP Specialty Outcomes				
Academic/Career Development	52%	Not Eligible		
Ind Living Skills Provision	55%	Not Eligible		
Financial Independence	27%			
WTLP/Life Coach	66%	5		
Specialty Sub-Total			N/A	

Monitoring & Outcomes: Possible Points = 13

Points Earned = 13.00



Report Quarter: Q3 FY2025

Score Before Incentives Credit	100.00%
Incentives Awarded	00.00 pts
PBP Verification	N/A pts
Total Score	100.00%

Provider/Program Name: Life Discovery Services - Carrington (5458) - ILP				
Program Census Information:		# Children in Care During Quarter: 0	# Placements During Quarter: 0	# Children in Care On Last Day: 0
ILP/TLP Incentive Credits	Avg Performance All ILP/TLPs (Points)	Provider Performance (%)*	Possible Points (Weight)	Provider Points Earned
No DOC Involvement		Not Eligible	5	
Community Connections		Not Eligible	4	
Positive Permanency Connections		Not Eligible	5	
HS Grad/GED/Prof or Trade Certificate/College		N/A	10/5/5/1	
Part-Time Employment with Medical Benefits		Not Eligible	10	
Living Arrangements at Discharge		Not Eligible	10	
Additional Academic Supports		Not Eligible	2	
Additional IL Skills Provision		Not Eligible	5	
Active Agency Accreditation		0%	4	0.00
Staff Clinical Licensure		0%	5	0.00
Incentives Total	9.20			0.00

#### Child Protective Services Investigations and Dispositions

Total Reports:	0
Number Screened In:	0
Number Screened Out:	0
Number Substantiated:	0
Number Unsubstantiated:	0
Number Active CPS Investigations:	0







Report Quarter: Q3 FY2025

730 Franklin Gateway, Marietta, GA 30067 Phone: 678-531-1512		Quarterly Scores (Grades)		Current Quarter Score (Grade)	
		Q1: 62.40 (D-)	Q2: 63.80 (D-)	63.11%	
Vendor ID# 167894		Q3: 63.11 (D-)	Q4: (N/A)	(D-)	
Program Census Information:		# Children in Care During Quarter: 9	# Placements During Quarter: 9	# Children in Care On Last Day: 7	
	Avg Performance All ILP/TLPs (%)	Provider Performance (%)*	Possible Points (Weight)	Provider Points Earned	
OPM Monitoring Reviews				·	
Annual Comprehensive Reviews	84%	82%	40	32.77	
Safety Reviews	93%	95%	10	9.50	
Monitoring Sub-Total			50	42.27	
ILP/TLP Safety Outcomes					
Incidence of Maltreatment	0.00%	Not Eligible			
Staff Training/Foundations	92%	50%	6.5	3.25	
Staff Safety Checks	87%	0%	6.5	0.00	
Safety Sub-Total			13	3.25	
ILP/TLP Permanency Outcomes					
Placement Stability	94%	89%	4	3.56	
Permanency Sub-Total			4	3.56	
ILP/TLP Well-Being Outcomes					
EPSDT Medical Visits	77%	88%	2	1.76	
EPSDT Dental Visits	64%	63%	2	1.26	
Academic Supports	66%	0%	5	0.00	
Provider ECEM Visits	73%	4%	4	0.16	
Placements with Siblings	No Data	Not Eligible	Not Scored	Not Scored	
Placements within Legal County	21%	Not Eligible	Not Scored	Not Scored	
Well-Being Sub-Total			13	3.18	
ILP/TLP Specialty Outcomes					
Academic/Career Development	52%	13%	5	0.65	
Ind Living Skills Provision	55%	0%	5	0.00	
Financial Independence	27%	4%	5	0.20	
WTLP/Life Coach	66%	0%	5	0.00	
Specialty Sub-Total			20	0.85	

Monitoring & Outcomes: Possible Points = 100

Points Earned = 53.11





# Report Quarter: Q3 FY2025

Score Before Incentives C	Credit 53.11%
Incentives Awa	arded 10.00 pts
PBP Verifica	ation N/A pts
Total So	core 63.11%

# Provider/Program Name: Life Skills Community Center - Bela Grand (5426) - ILP

Program Census Information:		# Children in Care During Quarter: 9	# Placements During Quarter: 9	# Children in Care On Last Day: 7
ILP/TLP Incentive Credits	Avg Performance All ILP/TLPs (Points)	Provider Performance (%)*	Possible Points (Weight)	Provider Points Earned
No DOC Involvement		91%	5	4.55
Community Connections		0%	4	0.00
Positive Permanency Connections		89%	5	4.45
HS Grad/GED/Prof or Trade Certificate/College		N/A	10/5/5/1	
Part-Time Employment with Medical Benefits		50%	10	5.00
Living Arrangements at Discharge		0%	10	0.00
Additional Academic Supports		0%	2	0.00
Additional IL Skills Provision		0%	5	0.00
Active Agency Accreditation		0%	4	0.00
Staff Clinical Licensure		0%	5	0.00
Incentives Total	9.20			14.00

#### Child Protective Services Investigations and Dispositions

Total Reports:	0
Number Screened In:	0
Number Screened Out:	0
Number Substantiated:	0
Number Unsubstantiated:	0
Number Active CPS Investigations:	0





Report Quarter: Q3 FY2025

991 Wylie Rd., Marietta, GA 30067 Phone: 404-908-0908		Quarterly Scores (Grades)		Current Quarter Score (Grade)
		Q1: 49.65 (F)	Q2: 39.05 (F)	46.29%
Vendor ID# 132893		Q3: 46.29 (F)	Q4: (N/A)	(F)
Program Census Information:		# Children in Care During Quarter: 2	# Placements During Quarter: 2	# Children in Care On Last Day: 2
	Avg Performance All ILP/TLPs (%)	Provider Performance (%)*	Possible Points (Weight)	Provider Points Earned
OPM Monitoring Reviews				·
Annual Comprehensive Reviews	84%	59%	40	23.65
Safety Reviews	93%	97%	10	9.67
Monitoring Sub-Total			50	33.32
ILP/TLP Safety Outcomes				1
Incidence of Maltreatment	0.00%	Not Eligible		
Staff Training/Foundations	92%	50%	6.5	3.25
Staff Safety Checks	87%	50%	6.5	3.25
Safety Sub-Total			13	6.50
ILP/TLP Permanency Outcomes				
Placement Stability	94%	100%	4	4.00
Permanency Sub-Total			4	4.00
ILP/TLP Well-Being Outcomes				1
EPSDT Medical Visits	77%	50%	3.3	1.63
EPSDT Dental Visits	64%	0%	3.3	0.00
Academic Supports	66%	Not Eligible		
Provider ECEM Visits	73%	0%	6.5	0.00
Placements with Siblings	No Data	Not Eligible	Not Scored	Not Scored
Placements within Legal County	21%	Not Eligible	Not Scored	Not Scored
Well-Being Sub-Total			13	1.63
ILP/TLP Specialty Outcomes				
Academic/Career Development	52%	17%	5	0.85
Ind Living Skills Provision	55%		5	0.00
Financial Independence	55% 27%		5	0.00
WTLP/Life Coach	66%		5	0.00
Specialty Sub-Total		078	20	0.85

Monitoring & Outcomes: Possible Points = 100

Points Earned = 46.29





Score Before Incentives Cr	edit 46.29%
Incentives Awar	ded 00.00 pts
PBP Verifica	tion N/A pts
Total Sc	ore 46.29%

## Provider/Program Name: Life Skills Community Center - Element 41 (5204) - ILP

Program Census Information:		# Children in Care During Quarter: 2	# Placements During Quarter: 2	# Children in Care On Last Day: 2
ILP/TLP Incentive Credits	Avg Performance All ILP/TLPs (Points)	Provider Performance (%)*	Possible Points (Weight)	Provider Points Earned
No DOC Involvement		100%	5	5.00
Community Connections		0%	4	0.00
Positive Permanency Connections		100%	5	5.00
HS Grad/GED/Prof or Trade Certificate/College		N/A	10/5/5/1	
Part-Time Employment with Medical Benefits		Not Eligible	10	
Living Arrangements at Discharge		Not Eligible	10	
Additional Academic Supports		Not Eligible	2	
Additional IL Skills Provision		0%	5	0.00
Active Agency Accreditation		0%	4	0.00
Staff Clinical Licensure		0%	5	0.00
Incentives Total	9.20			10.00

# Child Protective Services Investigations and Dispositions

0
0
0
0
0
0





Report Quarter: Q3 FY2025

2031 6th Avenue, Columbus, GA 31904 Phone: (706) 984-8636		Quarterly Scores (Grades)		Current Quarter Score (Grade)
		Q1: 93.71 (A-)	Q2: 93.71 (A-)	93.71%
Vendor ID# 144099		Q3: 93.71 (A-)	Q4: (N/A)	(A-)
Program Census Information:		# Children in Care During Quarter: 0	# Placements During Quarter: 0	# Children in Care On Last Day: 0
	Avg Performance All ILP/TLPs (%)	Provider Performance (%)*	Possible Points (Weight)	Provider Points Earned
OPM Monitoring Reviews				
Annual Comprehensive Reviews	84%	92%	40	36.67
Safety Reviews	93%	Not Yet Conducted		
Monitoring Sub-Total			40	36.67
ILP/TLP Safety Outcomes				1
Incidence of Maltreatment	0.00%	Not Eligible		
Staff Training/Foundations	92%	100%	6.5	6.50
Staff Safety Checks	87%	100%	6.5	6.50
Safety Sub-Total			13	13.00
ILP/TLP Permanency Outcomes				1
Placement Stability	94%	Not Eligible		
Permanency Sub-Total			N/A	
ILP/TLP Well-Being Outcomes				1
EPSDT Medical Visits	77%	Not Eligible		
EPSDT Dental Visits	64%	Not Eligible		
Academic Supports	66%	Not Eligible		
Provider ECEM Visits	73%	Not Eligible		
Placements with Siblings	No Data	Not Eligible	Not Scored	Not Scored
Placements within Legal County	21%	Not Eligible	Not Scored	Not Scored
Well-Being Sub-Total		J. J	N/A	
ILP/TLP Specialty Outcomes				
Academic/Career Development	52%	Not Eligible		T
Ind Living Skills Provision		Not Eligible		
Financial Independence	55% 27%	Not Eligible		
WTLP/Life Coach	66%	Not Eligible		
Specialty Sub-Total		Not Eligible	N/A	

Monitoring & Outcomes: Possible Points = 53

Points Earned = 49.67





Score Before Incentives Credit	93.71%
Incentives Awarded	00.00 pts
PBP Verification	N/A pts
Total Score	93.71%

Program Census Information:		# Children in Care During Quarter: 0	# Placements During Quarter: 0	# Children in Care On Last Day: 0
ILP/TLP Incentive Credits	Avg Performance All ILP/TLPs (Points)	Provider Performance (%)*	Possible Points (Weight)	Provider Points Earned
No DOC Involvement		Not Eligible	5	
Community Connections		Not Eligible	4	
Positive Permanency Connections		Not Eligible	5	
HS Grad/GED/Prof or Trade Certificate/College		N/A	10/5/5/1	
Part-Time Employment with Medical Benefits		Not Eligible	10	
Living Arrangements at Discharge		Not Eligible	10	
Additional Academic Supports		Not Eligible	2	
Additional IL Skills Provision		Not Eligible	5	
Active Agency Accreditation		0%	4	0.00
Staff Clinical Licensure		0%	5	0.00
Incentives Total	9.20			0.00

#### Child Protective Services Investigations and Dispositions

Total Reports:	0
Number Screened In:	0
Number Screened Out:	0
Number Substantiated:	0
Number Unsubstantiated:	0
Number Active CPS Investigations:	0





DHS, DFCS, Office of Provider Management



# Performance-Based Placement Measures RBWO Provider GA+SCORECARD - ILP/TLP

## Report Quarter: Q3 FY2025

740 Fletcher St., Cedartown, GA 30125 Phone: 770-748-1500		Quarterly Scores (Grades)		Current Quarter Score (Grade)
		Q1: 102.02 (A+)	Q2: 101.98 (A+)	102.45%
Vendor ID# 144420		Q3: 102.45 (A+)	Q4: (N/A)	(A+)
Program Census Information:		# Children in Care During Quarter: 16	# Placements During Quarter: 16	# Children in Care On Last Day: 14
	Avg Performance All ILP/TLPs (%)	Provider Performance (%)*	Possible Points (Weight)	Provider Points Earned
OPM Monitoring Reviews				
Annual Comprehensive Reviews	84%	96%	40	38.23
Safety Reviews	93%	100%	10	10.00
Monitoring Sub-Total			50	48.23
ILP/TLP Safety Outcomes				
Incidence of Maltreatment	0.00%	No Substantiated Reports	3	3.00
Staff Training/Foundations	92%	100%	5	5.00
Staff Safety Checks	87%	100%	5	5.00
Safety Sub-Total			13	13.00
ILP/TLP Permanency Outcomes				
Placement Stability	94%	100%	4	4.00
Permanency Sub-Total			4	4.00
ILP/TLP Well-Being Outcomes				
EPSDT Medical Visits	77%	100%	2	2.00
EPSDT Dental Visits	64%	71%	2	1.42
Academic Supports	66%	87%	5	4.35
Provider ECEM Visits	73%	100%	4	4.00
Placements with Siblings	No Data	Not Eligible	Not Scored	Not Scored
Placements within Legal County	21%	0%	Not Scored	Not Scored
Well-Being Sub-Total			13	11.77
ILP/TLP Specialty Outcomes				
Academic/Career Development	52%	84%	5	4.20
Ind Living Skills Provision	55%	100%	5	5.00
Financial Independence	27%	25%	5	1.25
WTLP/Life Coach	66%	100%	5	5.00

Monitoring & Outcomes: Possible Points = 100

Points Earned = 92.45



DHS, DFCS, Office of Provider Management Performance-Based Placement Measures



# RBWO Provider GA+SCORECARD - ILP/TLP

Report Quarter: Q3 FY2025

92.45%	Score Before Incentives Credit
10.00 pts	Incentives Awarded
0.00 pts	PBP Verification
102.45%	Total Score

# Provider/Program Name: Murphy-Harpst Children's Centers - TLP (Fletcher St. 2) (5230) - TLP

Program Census Information:		# Children in Care During Quarter: 16	# Placements During Quarter: 16	# Children in Care On Last Day: 14
ILP/TLP Incentive Credits	Avg Performance All ILP/TLPs (Points)	Provider Performance (%)*	Possible Points (Weight)	Provider Points Earned
No DOC Involvement		100%	5	5.00
Community Connections		100%	4	4.00
Positive Permanency Connections		0%	5	0.00
HS Grad/GED/Prof or Trade Certificate/College		N/A	10/5/5/1	
Part-Time Employment with Medical Benefits		0%	10	0.00
Living Arrangements at Discharge		0%	10	0.00
Additional Academic Supports		87%	2	1.74
Additional IL Skills Provision		95%	5	4.75
Active Agency Accreditation		50%	4	2.00
Staff Clinical Licensure		0%	5	0.00
Incentives Total	9.20			17.49
*Performance calculation descriptions can be found in the FY 2019 RBWO PBP Measurements and Standards Guide.				

#### Child Protective Services Investigations and Dispositions

Total Reports:	1
Number Screened In:	1
Number Screened Out:	0
Number Substantiated:	0
Number Unsubstantiated:	1
Number Active CPS Investigations:	0





**Report Quarter: Q3 FY2025** 

2516 Dawson Road, Albany, GA 31707 Phone: 229-299-5095		Quarterly Scores (Grades)		Current Quarter Score (Grade)	
		Q1: 91.15 (A-)	Q2: 82.97 (B-)	96.08%	
Vendor ID# 181369		Q3: 96.08 (A)	Q4: (N/A)	(A)	
Program Census Information:		# Children in Care During Quarter: 3	# Placements During Quarter: 3	# Children in Care On Last Day: 3	
	Avg Performance All ILP/TLPs (%)	Provider Performance (%)*	Possible Points (Weight)	Provider Points Earned	
OPM Monitoring Reviews					
Annual Comprehensive Reviews	84%	94%	40	37.60	
Safety Reviews	93%	100%	10	10.00	
Monitoring Sub-Total			50	47.60	
ILP/TLP Safety Outcomes					
Incidence of Maltreatment	0.00%	Not Eligible			
Staff Training/Foundations	92%	100%	6.5	6.50	
Staff Safety Checks	87%	67%	6.5	4.36	
Safety Sub-Total			13	10.86	
ILP/TLP Permanency Outcomes					
Placement Stability	94%	100%	4	4.00	
Permanency Sub-Total			4	4.00	
ILP/TLP Well-Being Outcomes					
EPSDT Medical Visits	77%	100%	3.3	3.25	
EPSDT Dental Visits	64%	33%	3.3	1.07	
Academic Supports	66%	Not Eligible			
Provider ECEM Visits	73%	100%	6.5	6.50	
Placements with Siblings	No Data	0%	Not Scored	Not Scored	
Placements within Legal County	21%	Not Eligible	Not Scored	Not Scored	
Well-Being Sub-Total			13	10.82	
ILP/TLP Specialty Outcomes					
Academic/Career Development	52%	67%	5	3.35	
Ind Living Skills Provision	55%	89%	5	4.45	
Financial Independence	27%	0%	5	0.00	
WTLP/Life Coach	66%	100%	5	5.00	
Specialty Sub-Total			20	12.80	

Monitoring & Outcomes: Possible Points = 100

Points Earned = 86.08



Report Quarter: Q3 FY2025

Score Before Incentives Credit	86.08%
Incentives Awarded	10.00 pts
PBP Verification	N/A pts
Total Score	96.08%

				-
Program Census Information:		# Children in Care During Quarter: 3	# Placements During Quarter: 3	# Children in Care On Last Day: 3
ILP/TLP Incentive Credits	Avg Performance All ILP/TLPs (Points)	Provider Performance (%)*	Possible Points (Weight)	Provider Points Earned
No DOC Involvement		67%	5	3.35
Community Connections		100%	4	4.00
Positive Permanency Connections		100%	5	5.00
HS Grad/GED/Prof or Trade Certificate/College		N/A	10/5/5/1	
Part-Time Employment with Medical Benefits		Not Eligible	10	
Living Arrangements at Discharge		Not Eligible	10	
Additional Academic Supports		Not Eligible	2	
Additional IL Skills Provision		11%	5	0.55
Active Agency Accreditation		0%	4	0.00
Staff Clinical Licensure		0%	5	0.00
Incentives Total	9.20			12.90

#### Child Protective Services Investigations and Dispositions

Total Reports:	0
Number Screened In:	0
Number Screened Out:	0
Number Substantiated:	0
Number Unsubstantiated:	0
Number Active CPS Investigations:	0





Report Quarter: Q3 FY2025

2262 Mt. Zion Rd, Jonesboro, GA 30236 Phone: 678-610-1933		Quarterly Scores (Grades)		Current Quarter Score (Grade)	
		Q1: 61.50 (D-)	Q2: 66.85 (D)	68.58%	
Vendor ID# 181367		Q3: 68.58 (D+)	Q4: (N/A)	(D+)	
Program Census Information:		# Children in Care During Quarter: 20	# Placements During Quarter: 20	# Children in Care On Last Day: 17	
	Avg Performance All ILP/TLPs (%)	Provider Performance (%)*	Possible Points (Weight)	Provider Points Earned	
OPM Monitoring Reviews					
Annual Comprehensive Reviews	84%	82%	40	32.93	
Safety Reviews	93%	50%	10	5.00	
Monitoring Sub-Total			50	37.93	
ILP/TLP Safety Outcomes	· · · · · · · · · · · · · · · · · · ·				
Incidence of Maltreatment	0.00%	Not Eligible			
Staff Training/Foundations	92%	50%	6.5	3.25	
Staff Safety Checks	87%	100%	6.5	6.50	
Safety Sub-Total			13	9.75	
ILP/TLP Permanency Outcomes					
Placement Stability	94%	100%	4	4.00	
Permanency Sub-Total			4	4.00	
ILP/TLP Well-Being Outcomes	·				
EPSDT Medical Visits	77%	11%	3.3	0.36	
EPSDT Dental Visits	64%	11%	3.3	0.36	
Academic Supports	66%	Not Eligible			
Provider ECEM Visits	73%	22%	6.5	1.43	
Placements with Siblings	No Data	0%	Not Scored	Not Scored	
Placements within Legal County	21%	Not Eligible	Not Scored	Not Scored	
Well-Being Sub-Total			13	2.15	
ILP/TLP Specialty Outcomes					
Academic/Career Development	52%	79%	5	3.95	
Ind Living Skills Provision	55%	2%	5	0.10	
Financial Independence	27%	7%	5	0.35	
WTLP/Life Coach	66%	9%	5	0.45	
Specialty Sub-Total			20	4.85	

Monitoring & Outcomes: Possible Points = 100

Points Earned = 58.68



Report Quarter: Q3 FY2025

Score Before Incentives Credit	58.68%
Incentives Awarded	09.90 pts
PBP Verification	N/A pts
Total Score	68.58%

Program Census Information:		# Children in Care During Quarter: 20	# Placements During Quarter: 20	# Children in Care On Last Day: 17
ILP/TLP Incentive Credits	Avg Performance All ILP/TLPs (Points)	Provider Performance (%)*	Possible Points (Weight)	Provider Points Earned
No DOC Involvement		100%	5	5.00
Community Connections		0%	4	0.00
Positive Permanency Connections		58%	5	2.90
HS Grad/GED/Prof or Trade Certificate/College		N/A	10/5/5/1	
Part-Time Employment with Medical Benefits		0%	10	0.00
Living Arrangements at Discharge		0%	10	0.00
Additional Academic Supports		Not Eligible	2	
Additional IL Skills Provision		0%	5	0.00
Active Agency Accreditation		50%	4	2.00
Staff Clinical Licensure		0%	5	0.00
Incentives Total	9.20			9.90

#### Child Protective Services Investigations and Dispositions

Total Reports:	0
Number Screened In:	0
Number Screened Out:	0
Number Substantiated:	0
Number Unsubstantiated:	0
Number Active CPS Investigations:	0





Report Quarter: Q3 FY2025

3200 Riverside Drive, Macon, GA 31210		Quarterly Scores (Grades)		Current Quarter Score (Grade)
Phone: 478-254-2902 Vendor ID# 181370		Q1: 79.07 (C+)	Q2: 74.62 (C)	79.98%
		Q3: 79.98 (C+)	Q4: (N/A)	(C+)
Program Census Information:		# Children in Care During Quarter: 6	# Placements During Quarter: 6	# Children in Care On Last Day: 6
	Avg Performance All ILP/TLPs (%)	Provider Performance (%)*	Possible Points (Weight)	Provider Points Earned
OPM Monitoring Reviews				·
Annual Comprehensive Reviews	84%	62%	40	24.93
Safety Reviews	93%	95%	10	9.50
Monitoring Sub-Total			50	34.43
ILP/TLP Safety Outcomes				1
Incidence of Maltreatment	0.00%	Not Eligible		
Staff Training/Foundations	92%	100%	6.5	6.50
Staff Safety Checks	87%	50%	6.5	3.25
Safety Sub-Total			13	9.75
ILP/TLP Permanency Outcomes			1	
Placement Stability	94%	100%	4	4.00
Permanency Sub-Total			4	4.00
ILP/TLP Well-Being Outcomes				1
EPSDT Medical Visits	77%	100%	3.3	3.25
EPSDT Dental Visits	64%	100%	3.3	3.25
Academic Supports	66%	Not Eligible		
Provider ECEM Visits	73%	100%	6.5	6.50
Placements with Siblings	No Data	Not Eligible	Not Scored	Not Scored
Placements within Legal County	21%	100%	Not Scored	Not Scored
Well-Being Sub-Total			13	13.00
ILP/TLP Specialty Outcomes				
Academic/Career Development	52%	88%	5	4.40
Ind Living Skills Provision		94%	5	4.70
Financial Independence	55% 27%	94%	5	4.70
WTLP/Life Coach	66%	100%	5	5.00
Specialty Sub-Total		100%	20	18.80

Monitoring & Outcomes: Possible Points = 100

Points Earned = 79.98



Report Quarter: Q3 FY2025

Score Before Incentives Credit	79.98%
Incentives Awarded	00.00 pts
PBP Verification	N/A pts
Total Score	79.98%

Program Census Information:		# Children in Care During Quarter: 6	# Placements During Quarter: 6	# Children in Care On Last Day: 6
ILP/TLP Incentive Credits	Avg Performance All ILP/TLPs (Points)	Provider Performance (%)*	Possible Points (Weight)	Provider Points Earned
No DOC Involvement		100%	5	5.00
Community Connections		83%	4	3.32
Positive Permanency Connections		100%	5	5.00
HS Grad/GED/Prof or Trade Certificate/College		N/A	10/5/5/1	
Part-Time Employment with Medical Benefits		Not Eligible	10	
Living Arrangements at Discharge		Not Eligible	10	
Additional Academic Supports		Not Eligible	2	
Additional IL Skills Provision		18%	5	0.90
Active Agency Accreditation		50%	4	2.00
Staff Clinical Licensure		0%	5	0.00
Incentives Total	9.20			16.22

#### Child Protective Services Investigations and Dispositions

Total Reports:	0
Number Screened In:	0
Number Screened Out:	0
Number Substantiated:	0
Number Unsubstantiated:	0
Number Active CPS Investigations:	0





Report Quarter: Q3 FY2025

531 Blackburn Drive, Martinez, GA 30907 Phone: 706-210-3435 Vendor ID# 181368		Quarterly Scores (Grades)		Current Quarter Score (Grade)
		Q1: 98.43 (A+)	Q2: 94.87 (A)	92.25%
		Q3: 92.25 (A-)	Q4: (N/A)	(A-)
Program Census Information:		# Children in Care During Quarter: 8	# Placements During Quarter: 8	# Children in Care On Last Day: 8
	Avg Performance All ILP/TLPs (%)	Provider Performance (%)*	Possible Points (Weight)	Provider Points Earned
OPM Monitoring Reviews				
Annual Comprehensive Reviews	84%	98%	40	39.31
Safety Reviews	93%	97%	10	9.67
Monitoring Sub-Total			50	48.98
ILP/TLP Safety Outcomes				
Incidence of Maltreatment	0.00%	Not Eligible		
Staff Training/Foundations	92%	67%	6.5	4.36
Staff Safety Checks	87%	100%	6.5	6.50
Safety Sub-Total			13	10.86
ILP/TLP Permanency Outcomes				
Placement Stability	94%	100%	4	4.00
Permanency Sub-Total			4	4.00
ILP/TLP Well-Being Outcomes				1
EPSDT Medical Visits	77%	88%	3.3	2.86
EPSDT Dental Visits	64%	100%	3.3	3.25
Academic Supports	66%	Not Eligible		
Provider ECEM Visits	73%	67%	6.5	4.36
Placements with Siblings	No Data	0%	Not Scored	Not Scored
Placements within Legal County	21%	Not Eligible	Not Scored	Not Scored
Well-Being Sub-Total			13	10.47
ILP/TLP Specialty Outcomes				<u> </u>
Academic/Career Development	52%	13%	5	0.65
Ind Living Skills Provision			5	2.30
Financial Independence	55% 27%		5	3.55
WTLP/Life Coach	66%		5	2.70
Specialty Sub-Total		3470	20	9.20

Monitoring & Outcomes: Possible Points = 100

Points Earned = 83.50





Score Before Incentives Credit	83.50%
Incentives Awarded	08.75 pts
PBP Verification	N/A pts
Total Score	92.25%

Program Census Information:		# Children in Care During Quarter: 8	# Placements During Quarter: 8	# Children in Care On Last Day: 8
ILP/TLP Incentive Credits	Avg Performance All ILP/TLPs (Points)	Provider Performance (%)*	Possible Points (Weight)	Provider Points Earned
No DOC Involvement		75%	5	3.75
Community Connections		0%	4	0.00
Positive Permanency Connections		100%	5	5.00
HS Grad/GED/Prof or Trade Certificate/College		N/A	10/5/5/1	
Part-Time Employment with Medical Benefits		Not Eligible	10	
Living Arrangements at Discharge		Not Eligible	10	
Additional Academic Supports		Not Eligible	2	
Additional IL Skills Provision		0%	5	0.00
Active Agency Accreditation		0%	4	0.00
Staff Clinical Licensure		0%	5	0.00
Incentives Total	9.20			8.75

#### Child Protective Services Investigations and Dispositions

Total Reports:	0
Number Screened In:	0
Number Screened Out:	0
Number Substantiated:	0
Number Unsubstantiated:	0
Number Active CPS Investigations:	0





Report Quarter: Q3 FY2025

101 Heritage Dr., Canton, GA 30114 Phone: 770-479-9555 Vendor ID# 144051		Quarterly Scores (Grades)		Current Quarter Score (Grade)
		Q1: 102.00 (A+)	Q2: 102.00 (A+)	102.00%
		Q3: 102.00 (A+)	Q4: (N/A)	(A+)
Program Census Information:		# Children in Care During Quarter: 0	# Placements During Quarter: 0	# Children in Care On Last Day: 0
	Avg Performance All ILP/TLPs (%)	Provider Performance (%)*	Possible Points (Weight)	Provider Points Earned
OPM Monitoring Reviews				·
Annual Comprehensive Reviews	84%	100%	40	40.00
Safety Reviews	93%	Not Yet Conducted		
Monitoring Sub-Total			40	40.00
ILP/TLP Safety Outcomes				
Incidence of Maltreatment	0.00%	Not Eligible		
Staff Training/Foundations	92%	100%	6.5	6.50
Staff Safety Checks	87%	100%	6.5	6.50
Safety Sub-Total			13	13.00
ILP/TLP Permanency Outcomes				
Placement Stability	94%	Not Eligible		
Permanency Sub-Total			N/A	
ILP/TLP Well-Being Outcomes		I		1
EPSDT Medical Visits	77%	Not Eligible		
EPSDT Dental Visits	64%	Not Eligible		
Academic Supports	66%	Not Eligible		
Provider ECEM Visits	73%	Not Eligible		
Placements with Siblings	No Data	Not Eligible	Not Scored	Not Scored
Placements within Legal County	21%	Not Eligible	Not Scored	Not Scored
Well-Being Sub-Total			N/A	
ILP/TLP Specialty Outcomes				1
Academic/Career Development	52%	Not Eligible		
Ind Living Skills Provision	55%	Not Eligible		
Financial Independence	27%	Not Eligible		
WTLP/Life Coach	66%	Not Eligible		
Specialty Sub-Total		<b>U</b> • •	N/A	

Monitoring & Outcomes: Possible Points = 53

Points Earned = 53.00



Report Quarter: Q3 FY2025

Score Before Incentives Credit	100.00%
Incentives Awarded	02.00 pts
PBP Verification	N/A pts
Total Score	102.00%

Program Census Information:		# Children in Care During Quarter: 0	# Placements During Quarter: 0	# Children in Care On Last Day: 0
ILP/TLP Incentive Credits	Avg Performance All ILP/TLPs (Points)	Provider Performance (%)*	Possible Points (Weight)	Provider Points Earned
No DOC Involvement		Not Eligible	5	
Community Connections		Not Eligible	4	
Positive Permanency Connections		Not Eligible	5	
HS Grad/GED/Prof or Trade Certificate/College		N/A	10/5/5/1	
Part-Time Employment with Medical Benefits		Not Eligible	10	
Living Arrangements at Discharge		Not Eligible	10	
Additional Academic Supports		Not Eligible	2	
Additional IL Skills Provision		Not Eligible	5	
Active Agency Accreditation		50%	4	2.00
Staff Clinical Licensure		0%	5	0.00
Incentives Total	9.20			2.00

#### Child Protective Services Investigations and Dispositions

Total Reports:	0
Number Screened In:	0
Number Screened Out:	0
Number Substantiated:	0
Number Unsubstantiated:	0
Number Active CPS Investigations:	0







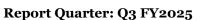
Report Quarter: Q3 FY2025

2260 Sam Nelson Road, Canton, GA 30114 Phone: 770-479-9555 Vendor ID# 108343		Quarterly Scores (Grades)		Current Quarter Score (Grade)
		Q1: 100.10 (A+) Q3: 103.04 (A+)	Q2: 102.87 (A+)	103.04% (A+)
			Q4: (N/A)	
Program Census Information:		# Children in Care During Quarter: 7	# Placements During Quarter: 7	# Children in Care On Last Day: 4
	Avg Performance All ILP/TLPs (%)	Provider Performance (%)*	Possible Points (Weight)	Provider Points Earned
OPM Monitoring Reviews				
Annual Comprehensive Reviews	84%	97%	40	38.75
Safety Reviews	93%	100%	10	10.00
Monitoring Sub-Total			50	48.75
ILP/TLP Safety Outcomes	· · · · · · · · · · · · · · · · · · ·			
Incidence of Maltreatment	0.00%	No Substantiated Reports	3	3.00
Staff Training/Foundations	92%	100%	5	5.00
Staff Safety Checks	87%	100%	5	5.00
Safety Sub-Total			13	13.00
ILP/TLP Permanency Outcomes				
Placement Stability	94%	86%	4	3.44
Permanency Sub-Total			4	3.44
ILP/TLP Well-Being Outcomes				
EPSDT Medical Visits	77%	100%	2	2.00
EPSDT Dental Visits	64%	100%	2	2.00
Academic Supports	66%	100%	5	5.00
Provider ECEM Visits	73%	75%	4	3.00
Placements with Siblings	No Data	75%	Not Scored	Not Scorec
Placements within Legal County	21%	0%	Not Scored	Not Scorec
Well-Being Sub-Total			13	12.00
ILP/TLP Specialty Outcomes				
Academic/Career Development	52%	100%	5	5.00
Ind Living Skills Provision	55%	75%	5	3.75
Financial Independence	27%	67%	5	3.35
WTLP/Life Coach	66%	75%	5	3.75
Specialty Sub-Total			20	15.85

Monitoring & Outcomes: Possible Points = 100

Points Earned = 93.04





Score Before Incentives Credit	93.04%
Incentives Awarded	10.00 pts
PBP Verification	0.00 pts
Total Score	103.04%

Program Census Information:		# Children in Care During Quarter: 7	# Placements During Quarter: 7	# Children in Care On Last Day: 4
ILP/TLP Incentive Credits	Avg Performance All ILP/TLPs (Points)	Provider Performance (%)*	Possible Points (Weight)	Provider Points Earned
No DOC Involvement		64%	5	3.20
Community Connections		100%	4	4.00
Positive Permanency Connections		100%	5	5.00
HS Grad/GED/Prof or Trade Certificate/College		N/A	10/5/5/1	
Part-Time Employment with Medical Benefits		0%	10	0.00
Living Arrangements at Discharge		0%	10	0.00
Additional Academic Supports		100%	2	2.00
Additional IL Skills Provision		75%	5	3.75
Active Agency Accreditation		100%	4	4.00
Staff Clinical Licensure		0%	5	0.00
Incentives Total	9.20			21.95

#### Child Protective Services Investigations and Dispositions

Total Reports:	0
Number Screened In:	0
Number Screened Out:	0
Number Substantiated:	0
Number Unsubstantiated:	0
Number Active CPS Investigations:	0







145 Stephens Street, Dahlonega, GA 30533 Phone: 770-364-9319		Quarterly Scores (Grades)		Current Quarter Score (Grade)	
		Q1: 100.00 (A+)	Q2: 100.00 (A+)	100.00%	
Vendor ID# 164165		Q3: 100.00 (A+)	Q4: (N/A)	(A+) # Children in Care On Last Day: 0	
Program Census Information:		# Children in Care During Quarter: 0	# Placements During Quarter: 0		
	Avg Performance All ILP/TLPs (%)	Provider Performance (%)*	Possible Points (Weight)	Provider Points Earned	
OPM Monitoring Reviews		· · · · · · · · · · · · · · · · · · ·			
Annual Comprehensive Reviews	84%	Not Yet Conducted			
Safety Reviews	93%	Not Yet Conducted			
Monitoring Sub-Total				0.00	
ILP/TLP Safety Outcomes	<u> </u>			1	
Incidence of Maltreatment	0.00%	Not Eligible			
Staff Training/Foundations	92%	100%	6.5	6.50	
Staff Safety Checks	87%	100%	6.5	6.50	
Safety Sub-Total			13	13.00	
ILP/TLP Permanency Outcomes	<u> </u>			1	
Placement Stability	94%	Not Eligible			
Permanency Sub-Total			N/A		
ILP/TLP Well-Being Outcomes					
EPSDT Medical Visits	77%	Not Eligible			
EPSDT Dental Visits	64%	Not Eligible			
Academic Supports	66%	Not Eligible			
Provider ECEM Visits	73%	Not Eligible			
Placements with Siblings	No Data	Not Eligible	Not Scored	Not Scored	
Placements within Legal County	21%	Not Eligible	Not Scored	Not Scored	
Well-Being Sub-Total			N/A		
ILP/TLP Specialty Outcomes					
				1	
Academic/Career Development	52%	Not Eligible			
Ind Living Skills Provision	55%	Not Eligible			
Financial Independence	27%	Not Eligible			
WTLP/Life Coach	66%	Not Eligible		1	

Monitoring & Outcomes: Possible Points = 13

Points Earned = 13.00



Report Quarter: Q3 FY2025

Score Before Incentives Credit	100.00%
Incentives Awarded	00.00 pts
PBP Verification	N/A pts
Total Score	100.00%

# Provider/Program Name: Northern Star Transitional Independent Living - (5407) - ILP

Program Census Information:		# Children in Care During Quarter: 0	# Placements During Quarter: 0	# Children in Care On Last Day: 0
ILP/TLP Incentive Credits	Avg Performance All ILP/TLPs (Points)	Provider Performance (%)*	Possible Points (Weight)	Provider Points Earned
No DOC Involvement		Not Eligible	5	
Community Connections		Not Eligible	4	
Positive Permanency Connections		Not Eligible	5	
HS Grad/GED/Prof or Trade Certificate/College		N/A	10/5/5/1	
Part-Time Employment with Medical Benefits		Not Eligible	10	
Living Arrangements at Discharge		Not Eligible	10	
Additional Academic Supports		Not Eligible	2	
Additional IL Skills Provision		Not Eligible	5	
Active Agency Accreditation		0%	4	0.00
Staff Clinical Licensure		0%	5	0.00
Incentives Total	9.20			0.00

.

#### Child Protective Services Investigations and Dispositions

Total Reports:	0
Number Screened In:	0
Number Screened Out:	0
Number Substantiated:	0
Number Unsubstantiated:	0
Number Active CPS Investigations:	0





DHS, DFCS, Office of Provider Management



# Performance-Based Placement Measures RBWO Provider GA+SCORECARD - ILP/TLP

# Report Quarter: Q3 FY2025

2076 Dawsonville Hwy, Dahlonega, GA 30533 Phone: 770-364-9319		Quarterly Scores (Grades)		Current Quarter Score (Grade)	
		Q1: 108.75 (A+)	Q2: 107.90 (A+)	108.75%	
Vendor ID# 164164		Q3: 108.75 (A+)	Q4: (N/A)	(A+)	
Program Census Information:		# Children in Care During Quarter: 2	# Placements During Quarter: 2	# Children in Care On Last Day: 2	
	Avg Performance All ILP/TLPs (%)	Provider Performance (%)*	Possible Points (Weight)	Provider Points Earned	
OPM Monitoring Reviews				·	
Annual Comprehensive Reviews	84%	97%	40	38.75	
Safety Reviews	93%	100%	10	10.00	
Monitoring Sub-Total			50	48.75	
ILP/TLP Safety Outcomes					
Incidence of Maltreatment	0.00%	Not Eligible			
Staff Training/Foundations	92%	100%	6.5	6.50	
Staff Safety Checks	87%	100%	6.5	6.50	
Safety Sub-Total			13	13.00	
ILP/TLP Permanency Outcomes		I		1	
Placement Stability	94%	100%	4	4.00	
Permanency Sub-Total			4	4.00	
ILP/TLP Well-Being Outcomes		I		1	
EPSDT Medical Visits	77%	100%	3.3	3.25	
EPSDT Dental Visits	64%	100%	3.3	3.25	
Academic Supports	66%	Not Eligible			
Provider ECEM Visits	73%	100%	6.5	6.50	
Placements with Siblings	No Data	Not Eligible	Not Scored	Not Scored	
Placements within Legal County	21%	Not Eligible	Not Scored	Not Scored	
Well-Being Sub-Total			13	13.00	
ILP/TLP Specialty Outcomes				1	
Academic/Career Development	52%	100%	5	5.00	
Ind Living Skills Provision	55%	100%	5	5.00	
Financial Independence	27%	100%	5	5.00	
WTLP/Life Coach	66%	100%	5	5.00	
Specialty Sub-Total			20	20.00	

Monitoring & Outcomes: Possible Points = 100

Points Earned = 98.75



Report Quarter: Q3 FY2025

Score Before Incentives Credit	98.75%
Incentives Awarded	10.00 pts
PBP Verification	0.00 pts
Total Score	108.75%

### Provider/Program Name: Northern Star Transitional Independent Living - Dawsonville Hwy (5406) - ILP

Program Census Information:		# Children in Care During Quarter: 2	# Placements During Quarter: 2	# Children in Care On Last Day: 2
ILP/TLP Incentive Credits	Avg Performance All ILP/TLPs (Points)	Provider Performance (%)*	Possible Points (Weight)	Provider Points Earned
No DOC Involvement		100%	5	5.00
Community Connections		50%	4	2.00
Positive Permanency Connections		100%	5	5.00
HS Grad/GED/Prof or Trade Certificate/College		N/A	10/5/5/1	
Part-Time Employment with Medical Benefits		Not Eligible	10	
Living Arrangements at Discharge		Not Eligible	10	
Additional Academic Supports		Not Eligible	2	
Additional IL Skills Provision		17%	5	0.85
Active Agency Accreditation		0%	4	0.00
Staff Clinical Licensure		0%	5	0.00
Incentives Total	9.20			12.85
*Performance calculation descriptions can be found in the FY 2019 RBWO PBP Measurements and Standards Guide.				

#### **Child Protective Services Investigations and Dispositions**

Total Reports:	0
Number Screened In:	0
Number Screened Out:	0
Number Substantiated:	0
Number Unsubstantiated:	0
Number Active CPS Investigations:	0







Report Quarter: Q3 FY2025

5 Leon Street, Rome, GA 30165		Quarterly Scores (Grades)		Current Quarter Score (Grade) 99.83%
Phone: 706-232-6662		Q1: 109.88 (A+)	Q2: 99.83 (A+)	
Vendor ID# 170902		Q3: 99.83 (A+)	Q4: (N/A)	(A+)
Program Census Information:		# Children in Care During Quarter: 0	# Placements During Quarter: 0	# Children in Care On Last Day: 0
	Avg Performance All ILP/TLPs (%)	Provider Performance (%)*	Possible Points (Weight)	Provider Points Earned
OPM Monitoring Reviews				
Annual Comprehensive Reviews	84%	100%	40	39.89
Safety Reviews	93%	100%	10	10.00
Monitoring Sub-Total			50	49.89
ILP/TLP Safety Outcomes				1
Incidence of Maltreatment	0.00%	Not Eligible		
Staff Training/Foundations	92%	100%	6.5	6.50
Staff Safety Checks	87%	100%	6.5	6.50
Safety Sub-Total			13	13.00
ILP/TLP Permanency Outcomes				
Placement Stability	94%	Not Eligible		
Permanency Sub-Total			N/A	
ILP/TLP Well-Being Outcomes				1
EPSDT Medical Visits	77%	Not Eligible		
EPSDT Dental Visits	64%	Not Eligible		
Academic Supports	66%	Not Eligible		
Provider ECEM Visits	73%	Not Eligible		
Placements with Siblings	No Data	Not Eligible	Not Scored	Not Scored
Placements within Legal County	21%	Not Eligible	Not Scored	Not Scored
Well-Being Sub-Total		J. J	N/A	
ILP/TLP Specialty Outcomes				
Academic/Career Development	52%	Not Eligible		I
Ind Living Skills Provision		Not Eligible		
Financial Independence	55% 27%	Not Eligible		
WTLP/Life Coach	66%	Not Eligible		
Specialty Sub-Total			N/A	

Monitoring & Outcomes: Possible Points = 63

Points Earned = 62.89



Report Quarter: Q3 FY2025

Score Before Incentives Credit	99.83%
Incentives Awarded	00.00 pts
PBP Verification	N/A pts
Total Score	99.83%

Program Census Information:		# Children in Care During Quarter: 0	# Placements During Quarter: 0	# Children in Care On Last Day: 0
ILP/TLP Incentive Credits	Avg Performance All ILP/TLPs (Points)	Provider Performance (%)*	Possible Points (Weight)	Provider Points Earned
No DOC Involvement		Not Eligible	5	
Community Connections		Not Eligible	4	
Positive Permanency Connections		Not Eligible	5	
HS Grad/GED/Prof or Trade Certificate/College		N/A	10/5/5/1	
Part-Time Employment with Medical Benefits		Not Eligible	10	
Living Arrangements at Discharge		Not Eligible	10	
Additional Academic Supports		Not Eligible	2	
Additional IL Skills Provision		Not Eligible	5	
Active Agency Accreditation		0%	4	0.00
Staff Clinical Licensure		0%	5	0.00
Incentives Total	9.20			0.00

#### Child Protective Services Investigations and Dispositions

Total Reports:	0
Number Screened In:	0
Number Screened Out:	0
Number Substantiated:	0
Number Unsubstantiated:	0
Number Active CPS Investigations:	0







Report Quarter: Q3 FY2025

1205 Ethel Avenue, Rome, GA 30165 Phone: 706-232-6662 Vendor ID# 176223		Quarterly Scores (Grades)		Current Quarter Score (Grade)
		Q1: 85.33 (B)	Q2: 85.17 (B)	100.00%
		Q3: 100.00 (A+)	Q4: (N/A)	(A+)
Program Census Information:		# Children in Care During Quarter: 0	# Placements During Quarter: 0	# Children in Care On Last Day: 0
	Avg Performance All ILP/TLPs (%)	Provider Performance (%)*	Possible Points (Weight)	Provider Points Earned
OPM Monitoring Reviews				
Annual Comprehensive Reviews	84%	Not Yet Conducted		
Safety Reviews	93%	100%	10	10.00
Monitoring Sub-Total			10	10.00
ILP/TLP Safety Outcomes				
Incidence of Maltreatment	0.00%	Not Eligible		
Staff Training/Foundations	92%	100%	6.5	6.50
Staff Safety Checks	87%	100%	6.5	6.50
Safety Sub-Total			13	13.00
ILP/TLP Permanency Outcomes	·			
Placement Stability	94%	Not Eligible		
Permanency Sub-Total			N/A	
ILP/TLP Well-Being Outcomes	·			
EPSDT Medical Visits	77%	Not Eligible		
EPSDT Dental Visits	64%	Not Eligible		
Academic Supports	66%	Not Eligible		
Provider ECEM Visits	73%	Not Eligible		
Placements with Siblings	No Data	Not Eligible	Not Scored	Not Scored
Placements within Legal County	21%	Not Eligible	Not Scored	Not Scorec
Well-Being Sub-Total			N/A	
ILP/TLP Specialty Outcomes				
Academic/Career Development	52%	Not Eligible		
Ind Living Skills Provision	55%	Not Eligible		
Financial Independence	27%	Not Eligible		
WTLP/Life Coach	66%	Not Eligible		
Specialty Sub-Total		-	N/A	

Monitoring & Outcomes: Possible Points = 23

Points Earned = 23.00



Report Quarter: Q3 FY2025

Score Before Incentives Credit	100.00%
Incentives Awarded	00.00 pts
PBP Verification	N/A pts
Total Score	100.00%

Program Census Information:		# Children in Care During Quarter: 0	# Placements During Quarter: 0	# Children in Care On Last Day: 0
LP/TLP Incentive Credits	Avg Performance All ILP/TLPs (Points)	Provider Performance (%)*	Possible Points (Weight)	Provider Points Earned
No DOC Involvement		Not Eligible	5	
Community Connections		Not Eligible	4	
Positive Permanency Connections		Not Eligible	5	
HS Grad/GED/Prof or Trade Certificate/College		N/A	10/5/5/1	
Part-Time Employment with Medical Benefits		Not Eligible	10	
_iving Arrangements at Discharge		Not Eligible	10	
Additional Academic Supports		Not Eligible	2	
Additional IL Skills Provision		Not Eligible	5	
Active Agency Accreditation		0%	4	0.00
Staff Clinical Licensure		0%	5	0.00
Incentives Total	9.20			0.00

### Child Protective Services Investigations and Dispositions

Number Screened In:0Number Screened Out:0Number Substantiated:0Number Unsubstantiated:0Number Active CPS Investigations:0	Total Reports:	0
Number Substantiated:   0     Number Unsubstantiated:   0	Number Screened In:	0
Number Unsubstantiated:   0	Number Screened Out:	0
	Number Substantiated:	0
Number Active CPS Investigations: 0	Number Unsubstantiated:	0
	Number Active CPS Investigations:	0





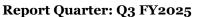
Report Quarter: Q3 FY2025

977 Smith St., Clarkston, GA 30021		Quarterly Scores (Grades)		Current Quarter Score (Grade) 77.34%
Phone: 404-292-6420		Q1: 73.40 (C-)	Q2: 77.04 (C+)	
Vendor ID# 143219		Q3: 77.34 (C+)	Q4: (N/A)	(C+)
Program Census Information:		# Children in Care During Quarter: 2	# Placements During Quarter: 2	# Children in Care On Last Day: 2
	Avg Performance All ILP/TLPs (%)	Provider Performance (%)*	Possible Points (Weight)	Provider Points Earned
OPM Monitoring Reviews				
Annual Comprehensive Reviews	84%	58%	40	23.17
Safety Reviews	93%	92%	10	9.17
Monitoring Sub-Total			50	32.34
ILP/TLP Safety Outcomes				1
Incidence of Maltreatment	0.00%	Not Eligible		
Staff Training/Foundations	92%	100%	6.5	6.50
Staff Safety Checks	87%	100%	6.5	6.50
Safety Sub-Total			13	13.00
ILP/TLP Permanency Outcomes				1
Placement Stability	94%	100%	4	4.00
Permanency Sub-Total			4	4.00
ILP/TLP Well-Being Outcomes				
EPSDT Medical Visits	77%	100%	3.3	3.25
EPSDT Dental Visits	64%	100%	3.3	3.25
Academic Supports	66%	Not Eligible		
Provider ECEM Visits	73%	100%	6.5	6.50
Placements with Siblings	No Data	Not Eligible	Not Scored	Not Scored
Placements within Legal County	21%	Not Eligible	Not Scored	Not Scored
Well-Being Sub-Total			13	13.00
ILP/TLP Specialty Outcomes				1
Academic/Career Development	52%	100%	5	5.00
Ind Living Skills Provision	55%	100%	5	5.00
Financial Independence	27%	100%	5	5.00
WTLP/Life Coach	66%	0%	5	0.00
Specialty Sub-Total		• / •	20	15.00

Monitoring & Outcomes: Possible Points = 100

Points Earned = 77.34





Score Before Incentives Credit	77.34%
Incentives Awarded	00.00 pts
PBP Verification	N/A pts
Total Score	77.34%

Program Census Information:		# Children in Care During Quarter: 2	# Placements During Quarter: 2	# Children in Care On Last Day: 2
ILP/TLP Incentive Credits	Avg Performance All ILP/TLPs (Points)	Provider Performance (%)*	Possible Points (Weight)	Provider Points Earned
No DOC Involvement		100%	5	5.00
Community Connections		100%	4	4.00
Positive Permanency Connections		100%	5	5.00
HS Grad/GED/Prof or Trade Certificate/College		N/A	10/5/5/1	
Part-Time Employment with Medical Benefits		Not Eligible	10	
Living Arrangements at Discharge		Not Eligible	10	
Additional Academic Supports		Not Eligible	2	
Additional IL Skills Provision		100%	5	5.00
Active Agency Accreditation		0%	4	0.00
Staff Clinical Licensure		0%	5	0.00
Incentives Total	9.20			19.00

### Child Protective Services Investigations and Dispositions

Total Reports:	0
Number Screened In:	0
Number Screened Out:	0
Number Substantiated:	0
Number Unsubstantiated:	0
Number Active CPS Investigations:	0





Report Quarter: Q3 FY2025

4050 E Ponce de Leon Avenue, Clarkston, GA 30021 Phone: 404 292-6420 Vendor ID# 71783		Quarterly Scores (Grades)		Current Quarter Score (Grade)	
		Q1: 72.63 (C-)	Q2: 72.23 (C-)	74.54%	
		Q3: 74.54 (C)	Q4: (N/A)	(C)	
Program Census Information:		# Children in Care During Quarter: 0	# Placements During Quarter: 0	# Children in Care On Last Day: 0	
	Avg Performance All ILP/TLPs (%)	Provider Performance (%)*	Possible Points (Weight)	Provider Points Earned	
OPM Monitoring Reviews				·	
Annual Comprehensive Reviews	84%	66%	40	26.51	
Safety Reviews	93%	Not Yet Conducted			
Monitoring Sub-Total			40	26.51	
ILP/TLP Safety Outcomes	1				
Incidence of Maltreatment	0.00%	Not Eligible			
Staff Training/Foundations	92%	100%	6.5	6.50	
Staff Safety Checks	87%	100%	6.5	6.50	
Safety Sub-Total			13	13.00	
ILP/TLP Permanency Outcomes					
Placement Stability	94%	Not Eligible			
Permanency Sub-Total			N/A		
ILP/TLP Well-Being Outcomes				1	
EPSDT Medical Visits	77%	Not Eligible			
EPSDT Dental Visits	64%	Not Eligible			
Academic Supports	66%	Not Eligible			
Provider ECEM Visits	73%	Not Eligible			
Placements with Siblings	No Data	Not Eligible	Not Scored	Not Scored	
Placements within Legal County	21%	Not Eligible	Not Scored	Not Scored	
Well-Being Sub-Total			N/A		
ILP/TLP Specialty Outcomes					
Academic/Career Development	52%	Not Eligible			
Ind Living Skills Provision	55%	Not Eligible			
Financial Independence	27%	Not Eligible			
WTLP/Life Coach	66%	Not Eligible			
Specialty Sub-Total			N/A		

Monitoring & Outcomes: Possible Points = 53

Points Earned = 39.51



Report Quarter: Q3 FY2025

Score Before Incentives Credit	74.54%
Incentives Awarded	00.00 pts
PBP Verification	N/A pts
Total Score	74.54%

Program Census Information:		# Children in Care During Quarter: 0	# Placements During Quarter: 0	# Children in Care On Last Day: 0
ILP/TLP Incentive Credits	Avg Performance All ILP/TLPs (Points)	Provider Performance (%)*	Possible Points (Weight)	Provider Points Earned
No DOC Involvement		Not Eligible	5	
Community Connections		Not Eligible	4	
Positive Permanency Connections		Not Eligible	5	
HS Grad/GED/Prof or Trade Certificate/College		N/A	10/5/5/1	
Part-Time Employment with Medical Benefits		Not Eligible	10	
Living Arrangements at Discharge		Not Eligible	10	
Additional Academic Supports		Not Eligible	2	
Additional IL Skills Provision		Not Eligible	5	
Active Agency Accreditation		0%	4	0.00
Staff Clinical Licensure		0%	5	0.00
Incentives Total	9.20			0.00

### Child Protective Services Investigations and Dispositions

Total Reports:	0
Number Screened In:	0
Number Screened Out:	0
Number Substantiated:	0
Number Unsubstantiated:	0
Number Active CPS Investigations:	0







Report Quarter: Q3 FY2025

6222 Thomaston Road, Macon, GA 31220 Phone: 478-359-6046		Quarterly Scores (Grades)		Current Quarter Score (Grade)
		Q1: 51.67 (F)	Q2: 61.25 (D-)	85.87%
Vendor ID# 170494		Q3: 85.87 (B)	Q4: (N/A)	(B)
Program Census Information:		# Children in Care During Quarter: 0	# Placements During Quarter: 0	# Children in Care On Last Day: 0
	Avg Performance All ILP/TLPs (%)	Provider Performance (%)*	Possible Points (Weight)	Provider Points Earned
OPM Monitoring Reviews				
Annual Comprehensive Reviews	84%	Not Yet Conducted		
Safety Reviews	93%	100%	10	10.00
Monitoring Sub-Total			10	10.00
ILP/TLP Safety Outcomes				
Incidence of Maltreatment	0.00%	Not Eligible		
Staff Training/Foundations	92%	100%	6.5	6.50
Staff Safety Checks	87%	50%	6.5	3.25
Safety Sub-Total			13	9.75
ILP/TLP Permanency Outcomes				1
Placement Stability	94%	Not Eligible		
Permanency Sub-Total			N/A	
ILP/TLP Well-Being Outcomes				1
EPSDT Medical Visits	77%	Not Eligible		
EPSDT Dental Visits	64%	Not Eligible		
Academic Supports	66%	Not Eligible		
Provider ECEM Visits	73%	Not Eligible		
Placements with Siblings	No Data	Not Eligible	Not Scored	Not Scorec
Placements within Legal County	21%	Not Eligible	Not Scored	Not Scorec
Well-Being Sub-Total		-	N/A	
ILP/TLP Specialty Outcomes				
Academic/Career Development	52%	Not Eligible		
Ind Living Skills Provision	55%	Not Eligible		
Financial Independence	27%	Not Eligible		
WTLP/Life Coach	66%	Not Eligible		
Specialty Sub-Total		<b>U</b> • •	N/A	

Monitoring & Outcomes: Possible Points = 23

Points Earned = 19.75



Report Quarter: Q3 FY2025

Score Before Incentives Credit	85.87%
Incentives Awarded	00.00 pts
PBP Verification	N/A pts
Total Score	85.87%

Program Census Information:		# Children in Care During Quarter: 0	# Placements During Quarter: 0	# Children in Care On Last Day: 0
ILP/TLP Incentive Credits	Avg Performance All ILP/TLPs (Points)	Provider Performance (%)*	Possible Points (Weight)	Provider Points Earned
No DOC Involvement		Not Eligible	5	
Community Connections		Not Eligible	4	
Positive Permanency Connections		Not Eligible	5	
HS Grad/GED/Prof or Trade Certificate/College		N/A	10/5/5/1	
Part-Time Employment with Medical Benefits		Not Eligible	10	
Living Arrangements at Discharge		Not Eligible	10	
Additional Academic Supports		Not Eligible	2	
Additional IL Skills Provision		Not Eligible	5	
Active Agency Accreditation		0%	4	0.00
Staff Clinical Licensure		0%	5	0.00
Incentives Total	9.20			0.00

### Child Protective Services Investigations and Dispositions

Total Reports:	0
Number Screened In:	0
Number Screened Out:	0
Number Substantiated:	0
Number Unsubstantiated:	0
Number Active CPS Investigations:	0







3350 Mount Gilead , Atlanta, GA 30311 Phone: 404-863-7444		Quarterly Scores (Grades)		Current Quarter Score (Grade)
		Q1: 100.00 (A+)	Q2: 100.00 (A+)	100.00%
Vendor ID# 95869		Q3: 100.00 (A+)	Q4: (N/A)	(A+) # Children in Care On Last Day: 0
Program Census Information:		# Children in Care During Quarter: 0	# Placements During Quarter: 0	
	Avg Performance All ILP/TLPs (%)	Provider Performance (%)*	Possible Points (Weight)	Provider Points Earned
OPM Monitoring Reviews				
Annual Comprehensive Reviews	84%	Not Yet Conducted		
Safety Reviews	93%	Not Yet Conducted		
Monitoring Sub-Total				0.00
ILP/TLP Safety Outcomes				1
Incidence of Maltreatment	0.00%	Not Eligible		
Staff Training/Foundations	92%	100%	6.5	6.50
Staff Safety Checks	87%	100%	6.5	6.50
Safety Sub-Total			13	13.00
ILP/TLP Permanency Outcomes				1
Placement Stability	94%	Not Eligible		
Permanency Sub-Total			N/A	
ILP/TLP Well-Being Outcomes				1
EPSDT Medical Visits	77%	Not Eligible		
EPSDT Dental Visits	64%	Not Eligible		
Academic Supports	66%	Not Eligible		
Provider ECEM Visits	73%	Not Eligible		
Placements with Siblings	No Data	Not Eligible	Not Scored	Not Scorec
Placements within Legal County	21%	Not Eligible	Not Scored	Not Scored
Well-Being Sub-Total		-	N/A	
ILP/TLP Specialty Outcomes				
Academic/Career Development	52%	Not Eligible		
Ind Living Skills Provision	55%	Not Eligible		
Financial Independence	27%	Not Eligible		
WTLP/Life Coach	66%	Not Eligible		
Specialty Sub-Total		. tot Eligibio	N/A	

\*Performance calculation descriptions can be found in the FY 2019 RBWO PBP Measurements and Standards Guide.

Monitoring & Outcomes: Possible Points = 13

Points Earned = 13.00



Report Quarter: Q3 FY2025

Score Before Incentives Credit	100.00%
Incentives Awarded	00.00 pts
PBP Verification	N/A pts
Total Score	100.00%

### Provider/Program Name: Rosaleana's Community Development Center Inc. - (5270) - ILP

Program Census Information:		# Children in Care During Quarter: 0	# Placements During Quarter: 0	# Children in Care On Last Day: 0
ILP/TLP Incentive Credits	Avg Performance All ILP/TLPs (Points)	Provider Performance (%)*	Possible Points (Weight)	Provider Points Earned
No DOC Involvement		Not Eligible	5	
Community Connections		Not Eligible	4	
Positive Permanency Connections		Not Eligible	5	
HS Grad/GED/Prof or Trade Certificate/College		N/A	10/5/5/1	
Part-Time Employment with Medical Benefits		Not Eligible	10	
Living Arrangements at Discharge		Not Eligible	10	
Additional Academic Supports		Not Eligible	2	
Additional IL Skills Provision		Not Eligible	5	
Active Agency Accreditation		0%	4	0.00
Staff Clinical Licensure		0%	5	0.00
Incentives Total	9.20			0.00

### Child Protective Services Investigations and Dispositions

Total Reports:	0
Number Screened In:	0
Number Screened Out:	0
Number Substantiated:	0
Number Unsubstantiated:	0
Number Active CPS Investigations:	0





2016 Atlanta Ave., Brunswick, GA 31520 Phone: 912-2758480		Quarterly Scores (Grades)		Current Quarter Score (Grade)
		Q1: 96.74 (A)	Q2: 93.06 (A-)	87.01%
Vendor ID# 163580		Q3: 87.01 (B+)	Q4: (N/A)	(B+)
Program Census Information:		# Children in Care During Quarter: 3	# Placements During Quarter: 3	# Children in Care On Last Day: 2
	Avg Performance All ILP/TLPs (%)	Provider Performance (%)*	Possible Points (Weight)	Provider Points Earned
OPM Monitoring Reviews				
Annual Comprehensive Reviews	84%	92%	40	36.74
Safety Reviews	93%	85%	10	8.50
Monitoring Sub-Tota			50	45.24
ILP/TLP Safety Outcomes				
Incidence of Maltreatment	0.00%	Not Eligible		
Staff Training/Foundations	92%	80%	6.5	5.20
Staff Safety Checks	87%	80%	6.5	5.20
Safety Sub-Tota			13	10.40
ILP/TLP Permanency Outcomes				1
Placement Stability	94%	67%	4	2.68
Permanency Sub-Tota			4	2.68
ILP/TLP Well-Being Outcomes				1
EPSDT Medical Visits	77%	50%	2	1.00
EPSDT Dental Visits	64%	50%	2	1.00
Academic Supports	66%	100%	5	5.00
Provider ECEM Visits	73%	67%	4	2.68
Placements with Siblings	No Data	Not Eligible	Not Scored	Not Scored
Placements within Legal County	21%	Not Eligible	Not Scored	Not Scorec
Well-Being Sub-Tota			13	9.68
ILP/TLP Specialty Outcomes				
Academic/Career Development	52%	100%	5	5.00
Ind Living Skills Provision	55%	67%	5	3.35
Financial Independence	27%	0%	5	0.00
WTLP/Life Coach	66%		5	3.35
Specialty Sub-Tota			20	11.70

\*Performance calculation descriptions can be found in the FY 2019 RBWO PBP Measurements and Standards Guide.

Monitoring & Outcomes: Possible Points = 100

Points Earned = 79.70



Report Quarter: Q3 FY2025

Score Before Incentives Credit	79.70%
Incentives Awarded	07.31 pts
PBP Verification	0.00 pts
Total Score	87.01%

### Provider/Program Name: Safe Harbor Children's Center, Inc. - Hamer House (5398) - TLP

Program Census Information:		# Children in Care During Quarter: 3	# Placements During Quarter: 3	# Children in Care On Last Day: 2
ILP/TLP Incentive Credits	Avg Performance All ILP/TLPs (Points)	Provider Performance (%)*	Possible Points (Weight)	Provider Points Earned
No DOC Involvement		100%	5	5.00
Community Connections		0%	4	0.00
Positive Permanency Connections		0%	5	0.00
HS Grad/GED/Prof or Trade Certificate/College		N/A	10/5/5/1	
Part-Time Employment with Medical Benefits		0%	10	0.00
Living Arrangements at Discharge		0%	10	0.00
Additional Academic Supports		33%	2	0.66
Additional IL Skills Provision		33%	5	1.65
Active Agency Accreditation		0%	4	0.00
Staff Clinical Licensure		0%	5	0.00
Incentives Total	9.20			7.31

### Child Protective Services Investigations and Dispositions

Total Reports:	0
Number Screened In:	0
Number Screened Out:	0
Number Substantiated:	0
Number Unsubstantiated:	0
Number Active CPS Investigations:	0







## Performance-Based Placement Measures RBWO Provider GA+SCORECARD - ILP/TLP

### Report Quarter: Q3 FY2025

2111 Windcliff Dr, Marietta, GA 30067 Phone: 404-327-5820		Quarterly Scores (Grades)		Current Quarter Score (Grade)	
		Q1: 99.18 (A+)	Q2: 101.18 (A+)	100.68%	
Vendor ID# 63445		Q3: 100.68 (A+)	Q4: (N/A)	(A+)	
Program Census Information:		# Children in Care During Quarter: 3	# Placements During Quarter: 3	# Children in Care On Last Day: 2	
	Avg Performance All ILP/TLPs (%)	Provider Performance (%)*	Possible Points (Weight)	Provider Points Earned	
OPM Monitoring Reviews					
Annual Comprehensive Reviews	84%	94%	40	37.68	
Safety Reviews	93%	80%	10	8.00	
Monitoring Sub-Total			50	45.68	
ILP/TLP Safety Outcomes					
Incidence of Maltreatment	0.00%	Not Eligible			
Staff Training/Foundations	92%	100%	6.5	6.50	
Staff Safety Checks	87%	100%	6.5	6.50	
Safety Sub-Total			13	13.00	
ILP/TLP Permanency Outcomes	· · · · · · · · · · · · · · · · · · ·				
Placement Stability	94%	100%	4	4.00	
Permanency Sub-Total			4	4.00	
ILP/TLP Well-Being Outcomes	· · · · · · · · · · · · · · · · · · ·				
EPSDT Medical Visits	77%	100%	3.3	3.25	
EPSDT Dental Visits	64%	100%	3.3	3.25	
Academic Supports	66%	Not Eligible			
Provider ECEM Visits	73%	100%	6.5	6.50	
Placements with Siblings	No Data	Not Eligible	Not Scored	Not Scored	
Placements within Legal County	21%	Not Eligible	Not Scored	Not Scored	
Well-Being Sub-Total			13	13.00	
ILP/TLP Specialty Outcomes				1	
Academic/Career Development	52%	100%	5	5.00	
Ind Living Skills Provision	55%	83%	5	4.15	
Financial Independence	27%	67%	5	3.35	
WTLP/Life Coach	66%	100%	5	5.00	
Specialty Sub-Total			20	17.50	

Monitoring & Outcomes: Possible Points = 100

Points Earned = 93.18



Report Quarter: Q3 FY2025

Score Before Incentives Credit	93.18%
Incentives Awarded	07.50 pts
PBP Verification	N/A pts
Total Score	100.68%

# Provider/Program Name: United Methodist Children Home of the North GA Conference - DBA Wellroot Family Services - ILP (4428) - ILP

Program Census Information:		# Children in Care During Quarter: 3	# Placements During Quarter: 3	# Children in Care On Last Day: 2
ILP/TLP Incentive Credits	Avg Performance All ILP/TLPs (Points)	Provider Performance (%)*	Possible Points (Weight)	Provider Points Earned
No DOC Involvement		100%	5	5.00
Community Connections		0%	4	0.00
Positive Permanency Connections		50%	5	2.50
HS Grad/GED/Prof or Trade Certificate/College		N/A	10/5/5/1	
Part-Time Employment with Medical Benefits		0%	10	0.00
Living Arrangements at Discharge		0%	10	0.00
Additional Academic Supports		Not Eligible	2	
Additional IL Skills Provision		0%	5	0.00
Active Agency Accreditation		0%	4	0.00
Staff Clinical Licensure		0%	5	0.00
Incentives Total	9.20			7.50
*Performance calculation descriptions can be found in the FY 2019 RBWO PBP Measurements and Standards Guide.				

### Child Protective Services Investigations and Dispositions

Total Reports:	0
Number Screened In:	0
Number Screened Out:	0
Number Substantiated:	0
Number Unsubstantiated:	0
Number Active CPS Investigations:	0







## Performance-Based Placement Measures RBWO Provider GA+SCORECARD - ILP/TLP

### Report Quarter: Q3 FY2025

750 Eastlake Drive, Decatur, GA 30030 Phone: 404-327-5820		Quarterly Scores (Grades)		Current Quarter Score (Grade)	
		Q1: 100.70 (A+)	Q2: 94.30 (A)	95.70%	
Vendor ID# 35627		Q3: 95.70 (A)	Q4: (N/A)	(A)	
Program Census Information:		# Children in Care During Quarter: 11	# Placements During Quarter: 11	# Children in Care On Last Day: 9	
	Avg Performance All ILP/TLPs (%)	Provider Performance (%)*	Possible Points (Weight)	Provider Points Earned	
OPM Monitoring Reviews					
Annual Comprehensive Reviews	84%	97%	40	38.72	
Safety Reviews	93%	84%	10	8.38	
Monitoring Sub-Total			50	47.10	
ILP/TLP Safety Outcomes					
Incidence of Maltreatment	0.00%	No Substantiated Reports	3	3.00	
Staff Training/Foundations	92%	100%	5	5.00	
Staff Safety Checks	87%	85%	5	4.25	
Safety Sub-Total			13	12.25	
ILP/TLP Permanency Outcomes					
Placement Stability	94%	82%	4	3.28	
Permanency Sub-Total			4	3.28	
ILP/TLP Well-Being Outcomes					
EPSDT Medical Visits	77%	82%	2	1.64	
EPSDT Dental Visits	64%	73%	2	1.46	
Academic Supports	66%	100%	5	5.00	
Provider ECEM Visits	73%	78%	4	3.12	
Placements with Siblings	No Data	0%	Not Scored	Not Scored	
Placements within Legal County	21%	50%	Not Scored	Not Scored	
Well-Being Sub-Total			13	11.22	
ILP/TLP Specialty Outcomes					
Academic/Career Development	52%	88%	5	4.40	
Ind Living Skills Provision	55%	42%	5	2.10	
Financial Independence	27%	33%	5	1.65	
WTLP/Life Coach	66%	74%	5	3.70	
Specialty Sub-Total			20	11.85	



Report Quarter: Q3 FY2025

Score Before Incentives Credit	85.70%
Incentives Awarded	10.00 pts
PBP Verification	N/A pts
Total Score	95.70%

# Provider/Program Name: United Methodist Children Home of the North GA Conference - DBA Wellroot Family Services - TLP (849) - TLP

Program Census Information:		# Children in Care During Quarter: 11	# Placements During Quarter: 11	# Children in Care On Last Day: 9
ILP/TLP Incentive Credits	Avg Performance All ILP/TLPs (Points)	Provider Performance (%)*	Possible Points (Weight)	Provider Points Earned
No DOC Involvement		92%	5	4.60
Community Connections		0%	4	0.00
Positive Permanency Connections		29%	5	1.45
HS Grad/GED/Prof or Trade Certificate/College		N/A	10/5/5/1	5.00
Part-Time Employment with Medical Benefits		50%	10	5.00
Living Arrangements at Discharge		0%	10	0.00
Additional Academic Supports		0%	2	0.00
Additional IL Skills Provision		12%	5	0.60
Active Agency Accreditation		0%	4	0.00
Staff Clinical Licensure		0%	5	0.00
Incentives Total	9.20			16.65
*Performance calculation descriptions can be found in the FY 2019 RBWO PBP Measurements and Standards Guide.				

### Child Protective Services Investigations and Dispositions

Total Reports:	0
Number Screened In:	0
Number Screened Out:	0
Number Substantiated:	0
Number Unsubstantiated:	0
Number Active CPS Investigations:	0







Performance-Based Placement Measures RBWO Provider GA+SCORECARD - ILP/TLP

## Report Quarter: Q3 FY2025

2609 Charlestown Dr, College Park, GA 30337 Phone: 470-236-9377		Quarterly Scores (Grades)		Current Quarter Score (Grade)
		Q1: 78.51 (C+)	Q2: 84.71 (B)	89.23%
Vendor ID# 153020		Q3: 89.23 (B+)	Q4: (N/A)	(B+)
Program Census Information:		# Children in Care During Quarter: 9	# Placements During Quarter: 9	# Children in Care On Last Day: 6
	Avg Performance All ILP/TLPs (%)	Provider Performance (%)*	Possible Points (Weight)	Provider Points Earned
OPM Monitoring Reviews				
Annual Comprehensive Reviews	84%	88%	40	35.28
Safety Reviews	93%	90%	10	9.00
Monitoring Sub-Total			50	44.28
ILP/TLP Safety Outcomes				1
Incidence of Maltreatment	0.00%	Not Eligible		
Staff Training/Foundations	92%	75%	6.5	4.88
Staff Safety Checks	87%	100%	6.5	6.50
Safety Sub-Total			13	11.38
ILP/TLP Permanency Outcomes				1
Placement Stability	94%	78%	4	3.12
Permanency Sub-Total			4	3.12
ILP/TLP Well-Being Outcomes				1
EPSDT Medical Visits	77%	50%	2	1.00
EPSDT Dental Visits	64%	13%	2	0.26
Academic Supports	66%	80%	5	4.00
Provider ECEM Visits	73%	96%	4	3.84
Placements with Siblings	No Data	0%	Not Scored	Not Scored
Placements within Legal County	21%	Not Eligible	Not Scored	Not Scored
Well-Being Sub-Total			13	9.10
ILP/TLP Specialty Outcomes				
Academic/Career Development	52%	45%	5	2.25
Ind Living Skills Provision		86%	5	4.30
Financial Independence	55% 27%	0%	5	0.00
WTLP/Life Coach	66%	96%	5	4.80
Specialty Sub-Total		5078	20	11.35

Monitoring & Outcomes: Possible Points = 100

Points Earned = 79.23



Report Quarter: Q3 FY2025

Score Before Incentives Credit	79.23%
Incentives Awarded	10.00 pts
PBP Verification	N/A pts
Total Score	89.23%

## Provider/Program Name: Youth Empowerment Success Services - College Park (5259) - ILP

Program Census Information:		# Children in Care During Quarter: 9	# Placements During Quarter: 9	# Children in Care On Last Day: 6
ILP/TLP Incentive Credits	Avg Performance All ILP/TLPs (Points)	Provider Performance (%)*	Possible Points (Weight)	Provider Points Earned
No DOC Involvement		64%	5	3.20
Community Connections		0%	4	0.00
Positive Permanency Connections		88%	5	4.40
HS Grad/GED/Prof or Trade Certificate/College		N/A	10/5/5/1	
Part-Time Employment with Medical Benefits		0%	10	0.00
Living Arrangements at Discharge		33%	10	3.30
Additional Academic Supports		0%	2	0.00
Additional IL Skills Provision		18%	5	0.90
Active Agency Accreditation		0%	4	0.00
Staff Clinical Licensure		0%	5	0.00
Incentives Total	9.20			11.80
*Performance calculation descriptions can be found in the FY 2019 RBWO PBP Measurements and Standards Guide.				

### **Child Protective Services Investigations and Dispositions**

Total Reports:	0
Number Screened In:	0
Number Screened Out:	0
Number Substantiated:	0
Number Unsubstantiated:	0
Number Active CPS Investigations:	0







Performance-Based Placement Measures RBWO Provider GA+SCORECARD - ILP/TLP

## Report Quarter: Q3 FY2025

1420 S. Hairston Rd, Stone Mountain, GA 30088		Quarterly Scores (Grades)		Current Quarter Score (Grade)
Phone: 470-236-9377		Q1: 80.58 (B-)	Q2: 77.87 (C+)	92.98%
Vendor ID# 153019		Q3: 92.98 (A-)	Q4: (N/A)	(A-)
Program Census Information:	i	# Children in Care During Quarter: 7	# Placements During Quarter: 7	# Children in Care On Last Day: 6
	Avg Performance All ILP/TLPs (%)	Provider Performance (%)*	Possible Points (Weight)	Provider Points Earned
OPM Monitoring Reviews				•
Annual Comprehensive Reviews	84%	85%	40	33.87
Safety Reviews	93%	95%	10	9.50
Monitoring Sub-Total			50	43.37
ILP/TLP Safety Outcomes	II			
Incidence of Maltreatment	0.00%	Not Eligible		
Staff Training/Foundations	92%	100%	6.5	6.50
Staff Safety Checks	87%	100%	6.5	6.50
Safety Sub-Total			13	13.00
ILP/TLP Permanency Outcomes	<u> </u>			
Placement Stability	94%	100%	4	4.00
Permanency Sub-Total			4	4.00
ILP/TLP Well-Being Outcomes	<u> </u>			1
EPSDT Medical Visits	77%	80%	3.3	2.60
EPSDT Dental Visits	64%	60%	3.3	1.95
Academic Supports	66%	Not Eligible		
Provider ECEM Visits	73%	94%	6.5	6.11
Placements with Siblings	No Data	Not Eligible	Not Scored	Not Scored
Placements within Legal County	21%	100%	Not Scored	Not Scored
Well-Being Sub-Total			13	10.66
ILP/TLP Specialty Outcomes	<u> </u>			1
Academic/Career Development	52%	33%	5	1.65
Ind Living Skills Provision	55%	100%	5	5.00
Financial Independence	27%	6%	5	0.30
WTLP/Life Coach	66%	100%	5	5.00
Specialty Sub-Total			20	11.95

Monitoring & Outcomes: Possible Points = 100

Points Earned = 82.98



Report Quarter: Q3 FY2025

Score Before Incentives Credit	82.98%
Incentives Awarded	10.00 pts
PBP Verification	N/A pts
Total Score	92.98%

## Provider/Program Name: Youth Empowerment Success Services - Dekalb Site 1 (5258) - ILP

Program Census Information:		# Children in Care During Quarter: 7	# Placements During Quarter: 7	# Children in Care On Last Day: 6
ILP/TLP Incentive Credits	Avg Performance All ILP/TLPs (Points)	Provider Performance (%)*	Possible Points (Weight)	Provider Points Earned
No DOC Involvement		67%	5	3.35
Community Connections		0%	4	0.00
Positive Permanency Connections		100%	5	5.00
HS Grad/GED/Prof or Trade Certificate/College		N/A	10/5/5/1	1.00
Part-Time Employment with Medical Benefits		0%	10	0.00
Living Arrangements at Discharge		100%	10	10.00
Additional Academic Supports		Not Eligible	2	
Additional IL Skills Provision		20%	5	1.00
Active Agency Accreditation		0%	4	0.00
Staff Clinical Licensure		0%	5	0.00
Incentives Total	9.20			20.35
*Performance calculation descriptions can be found in the FY 2019 RBWO PBP Measurements and Standards Guide.				

### **Child Protective Services Investigations and Dispositions**

Total Reports:	0
Number Screened In:	0
Number Screened Out:	0
Number Substantiated:	0
Number Unsubstantiated:	0
Number Active CPS Investigations:	0







Performance-Based Placement Measures RBWO Provider GA+SCORECARD - ILP/TLP

### Report Quarter: Q3 FY2025

100 Chase Lake Dr., Jonesboro, GA 30236 Phone: 470-236-9377		Quarterly Scores (Grades)		Current Quarter Score (Grade)
		Q1: N/A	Q2: N/A	N/A%
Vendor ID# 162440		Q3: N/A	Q4: N/A	
Program Census Information:		# Children in Care During Quarter: 0	# Placements During Quarter: 0	# Children in Care On Last Day: 0
	Avg Performance All ILP/TLPs (%)	Provider Performance (%)*	Possible Points (Weight)	Provider Points Earned
OPM Monitoring Reviews				
Annual Comprehensive Reviews	84%	Not Yet Conducted		
Safety Reviews	93%	Not Yet Conducted		
Monitoring Sub-Total				0.00
ILP/TLP Safety Outcomes				
Incidence of Maltreatment	0.00%	Not Eligible		
Staff Training/Foundations	92%	Not Eligible		
Staff Safety Checks	87%	Not Eligible		
Safety Sub-Total			13	0.00
ILP/TLP Permanency Outcomes				1
Placement Stability	94%	Not Eligible		
Permanency Sub-Total			N/A	
ILP/TLP Well-Being Outcomes				1
EPSDT Medical Visits	77%	Not Eligible		
EPSDT Dental Visits	64%	Not Eligible		
Academic Supports	66%	Not Eligible		
Provider ECEM Visits	73%	Not Eligible		
Placements with Siblings	No Data	Not Eligible	Not Scored	Not Scorec
Placements within Legal County	21%	Not Eligible	Not Scored	Not Scorec
Well-Being Sub-Total			N/A	
ILP/TLP Specialty Outcomes				
Academic/Career Development	52%	Not Eligible		1
Ind Living Skills Provision				
Financial Independence	55% 27%			
WTLP/Life Coach	66%			
Specialty Sub-Total			N/A	

Monitoring & Outcomes: Possible Points = 13



Report Quarter: Q3 FY2025

Score Before Incentives Credi	t #Error
Incentives Awardee	d 00.00 pts
PBP Verification	n N/A pts
Total Score	e N/A%

# Provider/Program Name: Youth Empowerment Success Services - Jonesboro Site 2 (5391) - ILP

Program Census Information:		# Children in Care During Quarter: 0	# Placements During Quarter: 0	# Children in Care On Last Day: 0
ILP/TLP Incentive Credits	Avg Performance All ILP/TLPs (Points)	Provider Performance (%)*	Possible Points (Weight)	Provider Points Earned
No DOC Involvement		Not Eligible	5	
Community Connections		Not Eligible	4	
Positive Permanency Connections		Not Eligible	5	
HS Grad/GED/Prof or Trade Certificate/College		N/A	10/5/5/1	
Part-Time Employment with Medical Benefits		Not Eligible	10	
Living Arrangements at Discharge		Not Eligible	10	
Additional Academic Supports		Not Eligible	2	
Additional IL Skills Provision		Not Eligible	5	
Active Agency Accreditation		0%	4	0.00
Staff Clinical Licensure		0%	5	0.00
Incentives Total	9.20			0.00
*Performance calculation descriptions can be found in the FY 2019 RBWO PBP Measurements and Standards Guide.				

### **Child Protective Services Investigations and Dispositions**

Number Screened In:0Number Screened Out:0Number Substantiated:0Number Unsubstantiated:0Number Active CPS Investigations:0	Total Reports:	0
Number Substantiated:   0     Number Unsubstantiated:   0	Number Screened In:	0
Number Unsubstantiated:   0	Number Screened Out:	0
	Number Substantiated:	0
Number Active CPS Investigations: 0	Number Unsubstantiated:	0
	Number Active CPS Investigations:	0





Report Quarter: Q3 FY2025

7700 Veterans Parkway, Columbus, GA 31907 Phone: 706-940-0370		Quarterly Scores (Grades)		Current Quarter Score (Grade)	
		Q1: 78.30 (C+)	Q2: 86.47 (B)	86.47%	
Vendor ID# 144023		Q3: 86.47 (B)	Q4: (N/A)	(B)	
Program Census Information:		# Children in Care During Quarter: 0	# Placements During Quarter: 0	# Children in Care On Last Day: 0	
	Avg Performance All ILP/TLPs (%)	Provider Performance (%)*	Possible Points (Weight)	Provider Points Earned	
OPM Monitoring Reviews				·	
Annual Comprehensive Reviews	84%	82%	40	32.83	
Safety Reviews	93%	Not Yet Conducted			
Monitoring Sub-Total			40	32.83	
ILP/TLP Safety Outcomes					
Incidence of Maltreatment	0.00%	Not Eligible			
Staff Training/Foundations	92%	100%	6.5	6.50	
Staff Safety Checks	87%	100%	6.5	6.50	
Safety Sub-Total			13	13.00	
ILP/TLP Permanency Outcomes				1	
Placement Stability	94%	Not Eligible			
Permanency Sub-Total			N/A		
ILP/TLP Well-Being Outcomes				1	
EPSDT Medical Visits	77%	Not Eligible			
EPSDT Dental Visits	64%	Not Eligible			
Academic Supports	66%	Not Eligible			
Provider ECEM Visits	73%	Not Eligible			
Placements with Siblings	No Data	Not Eligible	Not Scored	Not Scored	
Placements within Legal County	21%	Not Eligible	Not Scored	Not Scored	
Well-Being Sub-Total		-	N/A		
ILP/TLP Specialty Outcomes				1	
Academic/Career Development	52%	Not Eligible			
Ind Living Skills Provision	55%	Not Eligible			
Financial Independence	27%	Not Eligible			
WTLP/Life Coach	66%	Not Eligible			
Specialty Sub-Total		<b>U</b> • •	N/A		

Monitoring & Outcomes: Possible Points = 53

Points Earned = 45.83



Report Quarter: Q3 FY2025

Score Before Incentives Credit	86.47%
Incentives Awarded	00.00 pts
PBP Verification	N/A pts
Total Score	86.47%

Program Census Information:		# Children in Care During Quarter: 0	# Placements During Quarter: 0	# Children in Care On Last Day: 0
ILP/TLP Incentive Credits	Avg Performance All ILP/TLPs (Points)	Provider Performance (%)*	Possible Points (Weight)	Provider Points Earned
No DOC Involvement		Not Eligible	5	
Community Connections		Not Eligible	4	
Positive Permanency Connections		Not Eligible	5	
HS Grad/GED/Prof or Trade Certificate/College		N/A	10/5/5/1	
Part-Time Employment with Medical Benefits		Not Eligible	10	
Living Arrangements at Discharge		Not Eligible	10	
Additional Academic Supports		Not Eligible	2	
Additional IL Skills Provision		Not Eligible	5	
Active Agency Accreditation		0%	4	0.00
Staff Clinical Licensure		0%	5	0.0
Incentives Total	9.20			0.0

### Child Protective Services Investigations and Dispositions

Total Reports:	0
Number Screened In:	0
Number Screened Out:	0
Number Substantiated:	0
Number Unsubstantiated:	0
Number Active CPS Investigations:	0

